

EXACT12, 8XM12, 4 POLE, MOULDED CABLE

25.0m PUR 8x0.5+3x1.0, UL/CSA

8-way, 4-pole

Further cable lengths on request.

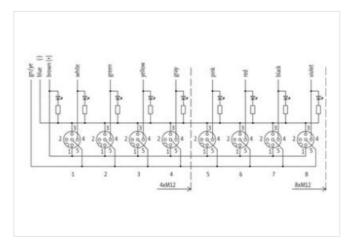
Plastic housings with good resistance against chemicals and oils.

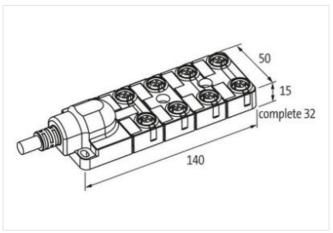
The resistance to aggressive media should be individually tested for your application. Further details on request.

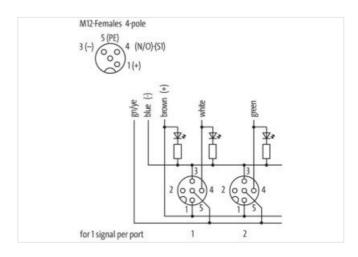
Link to Product

Illustration









Product may differ from Image









Commercial data		
ECLASS-6.0	27143423	
ECLASS-7.0	27449001	
ECLASS-8.0	27279219	
ECLASS-9.0	27440321	
ETIM-5.0	EC002585	

The information in this Product-PDF has been compiled with the utmost care.
Liability for the correctness completeness and topicality of the information is restricted to gross negligence. Version: 2024-05-04



stay connected

customs tariff number	85444290
GTIN	4048879309103
Packaging unit	1
Electrical data Supply	
Operating voltage DC	24 V
Current operating per contact max.	4 A
Installation Connection	
Mounting set	M12 x 1
Device protection Electrical	
Degree of protection (EN IEC 60529)	IP65, IP67
Device protection Media	
Flame resistance	flame retardant
	name retardant
Mechanical data Material data	
Material housing	Plastic
Mechanical data Mounting data	
Mounting method	Schraubgewinde
Environmental characteristics Climatic	
Operating temperature min.	-20 °C
Operating temperature max.	70 °C
Additional condition temperature range	depending on cable quality
Installation Cable	
•	447
Cable identification	447
Jacket Color	gray
Type of Certificate	cURus
Amount stranding	1
Stranding	2 wires with Filler twisted
Stranding factor min.	51 mm
Stranding factor max.	51 mm
	1
Amount stranding (type 2)	1
Stranding (type 2)	9 wires around Stranding combination counter-rotating twisted
Stranding (type 2) Stranding factor min. (type 2)	9 wires around Stranding combination counter-rotating twisted 100 mm
Stranding (type 2) Stranding factor min. (type 2) Stranding factor max. (type 2)	9 wires around Stranding combination counter-rotating twisted 100 mm
Stranding (type 2) Stranding factor min. (type 2) Stranding factor max. (type 2) Filler	9 wires around Stranding combination counter-rotating twisted 100 mm yes
Stranding (type 2) Stranding factor min. (type 2) Stranding factor max. (type 2) Filler wire arrangement	9 wires around Stranding combination counter-rotating twisted 100 mm 100 mm yes white, yellow, (blue, brown, green-yellow, gray, pink, red, green, black, violet)
Stranding (type 2) Stranding factor min. (type 2) Stranding factor max. (type 2) Filler wire arrangement Cable weigth	9 wires around Stranding combination counter-rotating twisted 100 mm 100 mm yes white, yellow, (blue, brown, green-yellow, gray, pink, red, green, black, violet) 146,3 g/m
Stranding (type 2) Stranding factor min. (type 2) Stranding factor max. (type 2) Filler wire arrangement Cable weigth Material jacket	9 wires around Stranding combination counter-rotating twisted 100 mm 100 mm yes white, yellow, (blue, brown, green-yellow, gray, pink, red, green, black, violet) 146,3 g/m PUR
Stranding (type 2) Stranding factor min. (type 2) Stranding factor max. (type 2) Filler wire arrangement Cable weigth Material jacket Shore hardness jacket	9 wires around Stranding combination counter-rotating twisted 100 mm 100 mm yes white, yellow, (blue, brown, green-yellow, gray, pink, red, green, black, violet) 146,3 g/m PUR 85 ± 5 Shore A
Stranding (type 2) Stranding factor min. (type 2) Stranding factor max. (type 2) Filler wire arrangement Cable weigth Material jacket Shore hardness jacket Freedom from ingredients (jacket)	9 wires around Stranding combination counter-rotating twisted 100 mm 100 mm yes white, yellow, (blue, brown, green-yellow, gray, pink, red, green, black, violet) 146,3 g/m PUR 85 ± 5 Shore A lead-free, cadmium-free, CFC-free, halogen-free, silicone-free, LABS-free
Stranding (type 2) Stranding factor min. (type 2) Stranding factor max. (type 2) Filler wire arrangement Cable weigth Material jacket Shore hardness jacket Freedom from ingredients (jacket) Outer-diameter (jacket)	9 wires around Stranding combination counter-rotating twisted 100 mm 100 mm yes white, yellow, (blue, brown, green-yellow, gray, pink, red, green, black, violet) 146,3 g/m PUR 85 ± 5 Shore A lead-free, cadmium-free, CFC-free, halogen-free, silicone-free, LABS-free 9,4 mm
Stranding (type 2) Stranding factor min. (type 2) Stranding factor max. (type 2) Filler wire arrangement Cable weigth Material jacket Shore hardness jacket Freedom from ingredients (jacket) Outer-diameter (jacket) Tolerance outer diameter (sheath)	9 wires around Stranding combination counter-rotating twisted 100 mm 100 mm yes white, yellow, (blue, brown, green-yellow, gray, pink, red, green, black, violet) 146,3 g/m PUR 85 ± 5 Shore A lead-free, cadmium-free, CFC-free, halogen-free, silicone-free, LABS-free 9,4 mm ± 5 %
Stranding (type 2) Stranding factor min. (type 2) Stranding factor max. (type 2) Filler wire arrangement Cable weigth Material jacket Shore hardness jacket Freedom from ingredients (jacket) Outer-diameter (jacket) Tolerance outer diameter (sheath) Material wire insulation	9 wires around Stranding combination counter-rotating twisted 100 mm 100 mm yes white, yellow, (blue, brown, green-yellow, gray, pink, red, green, black, violet) 146,3 g/m PUR 85 ± 5 Shore A lead-free, cadmium-free, CFC-free, halogen-free, silicone-free, LABS-free 9,4 mm ± 5 % TPE-E
Stranding (type 2) Stranding factor min. (type 2) Stranding factor max. (type 2) Filler wire arrangement Cable weigth Material jacket Shore hardness jacket Freedom from ingredients (jacket) Outer-diameter (jacket) Tolerance outer diameter (sheath) Material wire insulation Amount wires	9 wires around Stranding combination counter-rotating twisted 100 mm 100 mm yes white, yellow, (blue, brown, green-yellow, gray, pink, red, green, black, violet) 146,3 g/m PUR 85 ± 5 Shore A lead-free, cadmium-free, CFC-free, halogen-free, silicone-free, LABS-free 9,4 mm ± 5 % TPE-E
Stranding (type 2) Stranding factor min. (type 2) Stranding factor max. (type 2) Filler wire arrangement Cable weigth Material jacket Shore hardness jacket Freedom from ingredients (jacket) Outer-diameter (jacket) Tolerance outer diameter (sheath) Material wire insulation Amount wires Outer diameter insulation	9 wires around Stranding combination counter-rotating twisted 100 mm 100 mm yes white, yellow, (blue, brown, green-yellow, gray, pink, red, green, black, violet) 146,3 g/m PUR 85 ± 5 Shore A lead-free, cadmium-free, CFC-free, halogen-free, silicone-free, LABS-free 9,4 mm ± 5 % TPE-E 8 1,8 mm
Stranding (type 2) Stranding factor min. (type 2) Stranding factor max. (type 2) Filler wire arrangement Cable weigth Material jacket Shore hardness jacket Freedom from ingredients (jacket) Outer-diameter (jacket) Tolerance outer diameter (sheath) Material wire insulation Amount wires Outer diameter insulation Outer diameter tolerance core insulation	9 wires around Stranding combination counter-rotating twisted 100 mm 100 mm yes white, yellow, (blue, brown, green-yellow, gray, pink, red, green, black, violet) 146,3 g/m PUR 85 ± 5 Shore A lead-free, cadmium-free, CFC-free, halogen-free, silicone-free, LABS-free 9,4 mm ± 5 % TPE-E 8 1,8 mm ± 5 %
Stranding (type 2) Stranding factor min. (type 2) Stranding factor max. (type 2) Filler wire arrangement Cable weigth Material jacket Shore hardness jacket Freedom from ingredients (jacket) Outer-diameter (jacket) Tolerance outer diameter (sheath) Material wire insulation Amount wires Outer diameter insulation Outer diameter tolerance core insulation Shore hardness wire insulation	9 wires around Stranding combination counter-rotating twisted 100 mm yes white, yellow, (blue, brown, green-yellow, gray, pink, red, green, black, violet) 146,3 g/m PUR 85 ± 5 Shore A lead-free, cadmium-free, CFC-free, halogen-free, silicone-free, LABS-free 9,4 mm ± 5 % TPE-E 8 1,8 mm ± 5 % 55 ± 3 Shore D
Stranding (type 2) Stranding factor min. (type 2) Stranding factor max. (type 2) Filler wire arrangement Cable weigth Material jacket Shore hardness jacket Freedom from ingredients (jacket) Outer-diameter (jacket) Tolerance outer diameter (sheath) Material wire insulation Amount wires Outer diameter insulation Outer diameter tolerance core insulation Shore hardness wire insulation	9 wires around Stranding combination counter-rotating twisted 100 mm 100 mm yes white, yellow, (blue, brown, green-yellow, gray, pink, red, green, black, violet) 146,3 g/m PUR 85 ± 5 Shore A lead-free, cadmium-free, CFC-free, halogen-free, silicone-free, LABS-free 9,4 mm ± 5 % TPE-E 8 1,8 mm ± 5 % 55 ± 3 Shore D lead-free, cadmium-free, CFC-free, halogen-free, silicone-free, LABS-free
Stranding (type 2) Stranding factor min. (type 2) Stranding factor max. (type 2) Filler wire arrangement Cable weigth Material jacket Shore hardness jacket Freedom from ingredients (jacket) Outer-diameter (jacket) Tolerance outer diameter (sheath) Material wire insulation Amount wires Outer diameter insulation Outer diameter tolerance core insulation Shore hardness wire insulation Ingredient freeness wire insulation Amount strands (wire)	9 wires around Stranding combination counter-rotating twisted 100 mm 100 mm yes white, yellow, (blue, brown, green-yellow, gray, pink, red, green, black, violet) 146,3 g/m PUR 85 ± 5 Shore A lead-free, cadmium-free, CFC-free, halogen-free, silicone-free, LABS-free 9,4 mm ± 5 % TPE-E 8 1,8 mm ± 5 % 55 ± 3 Shore D lead-free, cadmium-free, CFC-free, halogen-free, silicone-free, LABS-free
Stranding (type 2) Stranding factor min. (type 2) Stranding factor max. (type 2) Filler wire arrangement Cable weigth Material jacket Shore hardness jacket Freedom from ingredients (jacket) Outer-diameter (jacket) Tolerance outer diameter (sheath) Material wire insulation Amount wires Outer diameter insulation Outer diameter tolerance core insulation Shore hardness wire insulation Ingredient freeness wire insulation Amount strands (wire) Diameter of single wires	9 wires around Stranding combination counter-rotating twisted 100 mm yes white, yellow, (blue, brown, green-yellow, gray, pink, red, green, black, violet) 146,3 g/m PUR 85 ± 5 Shore A lead-free, cadmium-free, CFC-free, halogen-free, silicone-free, LABS-free 9,4 mm ± 5 % TPE-E 8 1,8 mm ± 5 % 55 ± 3 Shore D lead-free, cadmium-free, CFC-free, halogen-free, silicone-free, LABS-free 64 0,1 mm
Stranding (type 2) Stranding factor min. (type 2) Stranding factor max. (type 2) Filler wire arrangement Cable weigth Material jacket Shore hardness jacket Freedom from ingredients (jacket) Outer-diameter (jacket) Tolerance outer diameter (sheath) Material wire insulation Amount wires Outer diameter insulation Outer diameter tolerance core insulation Shore hardness wire insulation Ingredient freeness wire insulation Amount strands (wire) Diameter of single wires Conductor crosssection (wire)	9 wires around Stranding combination counter-rotating twisted 100 mm 100 mm yes white, yellow, (blue, brown, green-yellow, gray, pink, red, green, black, violet) 146,3 g/m PUR 85 ± 5 Shore A lead-free, cadmium-free, CFC-free, halogen-free, silicone-free, LABS-free 9,4 mm ± 5 % TPE-E 8 1,8 mm ± 5 % 55 ± 3 Shore D lead-free, cadmium-free, CFC-free, halogen-free, silicone-free, LABS-free 64 0,1 mm 0,5 mm²
Stranding (type 2) Stranding factor min. (type 2) Stranding factor max. (type 2) Filler wire arrangement Cable weigth Material jacket Shore hardness jacket Freedom from ingredients (jacket) Outer-diameter (jacket) Tolerance outer diameter (sheath) Material wire insulation Amount wires Outer diameter insulation	9 wires around Stranding combination counter-rotating twisted 100 mm yes white, yellow, (blue, brown, green-yellow, gray, pink, red, green, black, violet) 146,3 g/m PUR 85 ± 5 Shore A lead-free, cadmium-free, CFC-free, halogen-free, silicone-free, LABS-free 9,4 mm ± 5 % TPE-E 8 1,8 mm ± 5 % 55 ± 3 Shore D lead-free, cadmium-free, CFC-free, halogen-free, silicone-free, LABS-free 64 0,1 mm



stay connected

Material wire insulation (Data)	TPE-E
Outer diameter wire insulation (Data)	2,1 mm
Tolerance outer diameter wire insulation (data)	±5%
Shore hardness wire insulation (Data)	55 ± 3 Shore D
Ingredient freeness wire insulation (Data)	lead-free, cadmium-free, CFC-free, halogen-free, silicone-free, LABS-free
Amount wires (Data)	3
Amount strands wire (Data)	128
Diameter of single wires (Data)	0,1 mm
Conductor crosssection wire (Data)	1 mm²
Material conductor wire (Data)	Stranded copper wire, bare
Wire conductor type (Data)	strand class 6
Max. rated voltage (conductor - conductor)	500 V
Max. rated voltage (conductor - ground)	300 V
Current load capacity (standard)	to DIN VDE 0298-4
Current load capacity min. wire	5,9 A
Current load capacity min. Wire (Data)	15 A
Electrical resistance line constant wire	39 Ω/km @ 20 °C
Electrical resistance coating wire (Data)	20 Ω/km @ 20 °C
AC withstand voltage (wire - wire)	2 kV @ 60 s
Power frequency withstand voltage (wire - jacket)	2 kV @ 60 s
Min. operating temperature (static)	-40 °C
Max. operating temperature (fixed)	90 °C
Operating temperature min. (dynamic)	-40 °C
Operating temperature max. (dynamic)	90 °C
Flame resistance	UL 1581 § 1100 FT2 IEC 60332-2-2 UL 1581 § 1090
chemical resistance	Good, application-related testing
Gasoline resistance	Good, application-related testing
Oil resistance	Good, application-related testing DIN EN 60811-404
Bending radius (installation)	x Outer diameter
Bending radius (fixed)	x Outer diameter
Bending radius (dynamic)	10 x Outer diameter
Travel speed (C-track)	5 Mio. @ 25 °C
Connection type 2	
Family construction form	free cable end
No. of poles	11
Family construction form	M12
Gender	female
Color contact carrier	black
Coding	A
No. of poles	4
PIN 1	+
PIN 2	n.c.
PIN 3	-
PIN 4	NO S 1
PIN 5	PE