

EXACT12, 8XM12, 4 POLE MOULDED CABLE

15.0m PUR 8x0.5+3x1.0 UL/CSA

8-way, 4-pole

Further cable lengths on request.

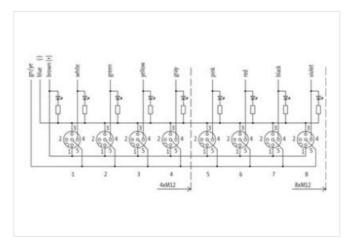
Plastic housings with good resistance against chemicals and oils.

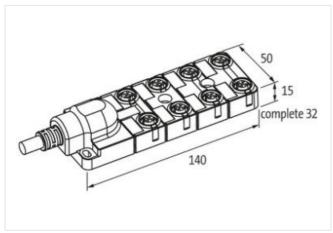
The resistance to aggressive media should be individually tested for your application. Further details on request.

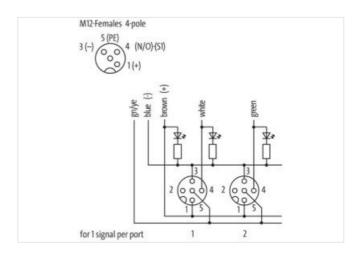
Link to Product

Illustration









Product may differ from Image









Commercial data		
ECLASS-6.0	27143423	
ECLASS-6.1	27279219	
ECLASS-7.0	27279219	
ECLASS-8.0	27279219	
ECLASS-9.0	27440108	



stay connected

501,400,40,4	07440400
ECLASS-10.1 ECLASS-11.1	27440108
ECLASS-11.1	27440108 27440108
ETIM-5.0	EC002585
customs tariff number	85444290
GTIN	4048879308984
Packaging unit	1
	1
Electrical data Supply	
Operating voltage DC	24 V
Current operating per contact max.	4 A
Installation Connection	
Mounting set	M12 x 1
Device protection Electrical	
Degree of protection (EN IEC 60529)	IP65, IP67
Device protection Media	
	flows valendant
Flame resistance	flame retardant
Mechanical data Material data	
Material housing	Plastic
Mechanical data Mounting data	
Mounting method	Schraubgewinde
Environmental characteristics Climatic	
Operating temperature min.	-20 °C
Operating temperature max.	70 °C
Additional condition temperature range	depending on cable quality
Installation Cable	
Cable identification	447
Jacket Color	gray
Type of Certificate	cURus
Amount stranding	1
Stranding	2 wires with Filler twisted
Stranding factor min.	51 mm
Stranding factor max.	51 mm
Amount stranding (type 2)	1
Stranding (type 2)	9 wires around Stranding combination counter-rotating twisted
Stranding factor min. (type 2)	100 mm
Stranding factor max. (type 2)	100 mm
Filler	yes
wire arrangement	white, yellow, (blue, brown, green-yellow, gray, pink, red, green, black, violet)
No. of bending cycles (C-track)	5 Mio. @ 25 °C
3 - 7 7	~
Cable weigth	146,3 g/m
Cable weigth Material jacket	146,3 g/m PUR
Cable weigth Material jacket Shore hardness jacket	146,3 g/m
Cable weigth Material jacket Shore hardness jacket Freedom from ingredients (jacket)	146,3 g/m PUR 85 ± 5 Shore A lead-free, cadmium-free, CFC-free, halogen-free, silicone-free, LABS-free
Cable weigth Material jacket Shore hardness jacket Freedom from ingredients (jacket) Outer-diameter (jacket)	146,3 g/m PUR 85 ± 5 Shore A lead-free, cadmium-free, CFC-free, halogen-free, silicone-free, LABS-free 9,4 mm
Cable weigth Material jacket Shore hardness jacket Freedom from ingredients (jacket)	146,3 g/m PUR 85 ± 5 Shore A lead-free, cadmium-free, CFC-free, halogen-free, silicone-free, LABS-free 9,4 mm ± 5 %
Cable weigth Material jacket Shore hardness jacket Freedom from ingredients (jacket) Outer-diameter (jacket) Tolerance outer diameter (sheath) Material wire insulation	146,3 g/m PUR 85 ± 5 Shore A lead-free, cadmium-free, CFC-free, halogen-free, silicone-free, LABS-free 9,4 mm ± 5 % TPE-E
Cable weigth Material jacket Shore hardness jacket Freedom from ingredients (jacket) Outer-diameter (jacket) Tolerance outer diameter (sheath) Material wire insulation Amount wires	146,3 g/m PUR 85 ± 5 Shore A lead-free, cadmium-free, CFC-free, halogen-free, silicone-free, LABS-free 9,4 mm ± 5 % TPE-E 8
Cable weigth Material jacket Shore hardness jacket Freedom from ingredients (jacket) Outer-diameter (jacket) Tolerance outer diameter (sheath) Material wire insulation Amount wires Outer diameter insulation	146,3 g/m PUR 85 ± 5 Shore A lead-free, cadmium-free, CFC-free, halogen-free, silicone-free, LABS-free 9,4 mm ± 5 % TPE-E 8 1,8 mm
Cable weigth Material jacket Shore hardness jacket Freedom from ingredients (jacket) Outer-diameter (jacket) Tolerance outer diameter (sheath) Material wire insulation Amount wires Outer diameter insulation Outer diameter tolerance core insulation	146,3 g/m PUR 85 ± 5 Shore A lead-free, cadmium-free, CFC-free, halogen-free, silicone-free, LABS-free 9,4 mm ± 5 % TPE-E 8 1,8 mm ± 5 %
Cable weigth Material jacket Shore hardness jacket Freedom from ingredients (jacket) Outer-diameter (jacket) Tolerance outer diameter (sheath) Material wire insulation Amount wires Outer diameter insulation Outer diameter tolerance core insulation Shore hardness wire insulation	146,3 g/m PUR 85 ± 5 Shore A lead-free, cadmium-free, CFC-free, halogen-free, silicone-free, LABS-free 9,4 mm ± 5 % TPE-E 8 1,8 mm ± 5 % 55 ± 3 Shore D
Cable weigth Material jacket Shore hardness jacket Freedom from ingredients (jacket) Outer-diameter (jacket) Tolerance outer diameter (sheath) Material wire insulation Amount wires Outer diameter insulation Outer diameter tolerance core insulation	146,3 g/m PUR 85 ± 5 Shore A lead-free, cadmium-free, CFC-free, halogen-free, silicone-free, LABS-free 9,4 mm ± 5 % TPE-E 8 1,8 mm ± 5 %



stay connected

Amount strands (wire)	64
Diameter of single wires	0,1 mm
	,
Conductor crosssection (wire)	0,5 mm²
Material conductor wire	Stranded copper wire, bare
Conductor type (wire)	strand class 6
Material wire insulation (Data)	TPE-E
Outer diameter wire insulation (Data)	2,1 mm
Tolerance outer diameter wire insulation (data)	±5%
Shore hardness wire insulation (Data)	55 ± 3 Shore D
Ingredient freeness wire insulation (Data)	lead-free, cadmium-free, CFC-free, halogen-free, silicone-free, LABS-free
Amount wires (Data)	3
Amount strands wire (Data)	128
Diameter of single wires (Data)	0,1 mm
Conductor crosssection wire (Data)	1 mm²
Material conductor wire (Data)	Stranded copper wire, bare
Wire conductor type (Data)	strand class 6
Current load capacity (standard)	to DIN VDE 0298-4
Current load capacity min. wire	5,9 A
Current load capacity min. Wire (Data)	15 A
Electrical resistance line constant wire	39 Ω/km @ 20 °C
Electrical resistance coating wire (Data)	20 Ω/km @ 20 °C
Max. rated voltage power (conductor - ground)	300 V
Max. rated voltage power (conductor - conductor)	500 V
Power frequency withstand voltage power (wire - jacket)	2 kV @ 60 s
AC withstand voltage power (wire - wire)	2 kV @ 60 s
Min. operating temperature (static)	-40 °C
Max. operating temperature (fixed)	90 °C
Operating temperature min. (dynamic)	-40 °C
Operating temperature max. (dynamic)	90 °C
Flame resistance	UL 1581 § 1100 FT2 IEC 60332-2-2 UL 1581 § 1090
chemical resistance	Good, application-related testing
Gasoline resistance	Good, application-related testing
Oil resistance	Good, application-related testing DIN EN 60811-404
Bending radius (installation)	x Outer diameter
Bending radius (fixed)	x Outer diameter
Bending radius (dynamic)	10 x Outer diameter
Connection type 2	TO A Salah diginates
Family construction form	free cable end
No. of poles	11
	M12
Family construction form	
Gender Color contact corrier	female
Color contact carrier	black
Coding	A
No. of poles	4
PIN 1	+
PIN 2	n.c.
PIN 3	-
PIN 4	NO S 1
PIN 5	PE