

## Y-Distributor M12 male / M8 female 0° A-cod.

PUR 3x0.34 ye UL/CSA+drag ch. 4m

Y-connector M12 - M8, 4/3-pole Male straight - females straight M12, A-coded

Art-No. 7005 - M12/M8 Lite - (plastic hexagonal screw) on request


Plastic housings with good resistance against chemicals and oils.

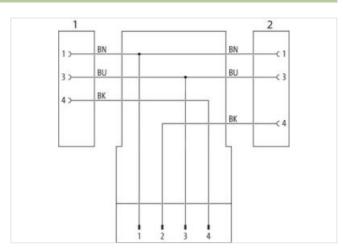
The resistance to aggressive media should be individually tested for your application. Further details on request.

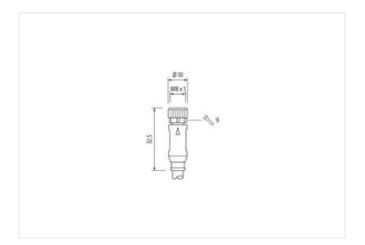
Further cable lengths on request.

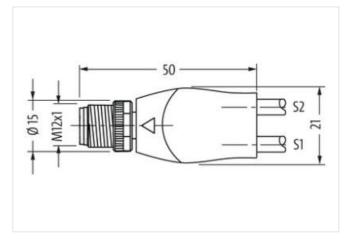
## **Link to Product**

## Illustration

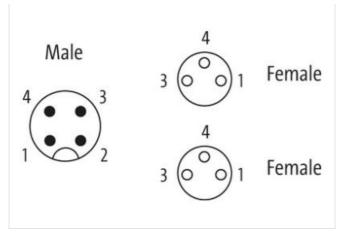












Product may differ from Image



Cable length	4 m
Side 1	
Tightening torque	0,6 Nm
Mounting method	inserted, screwed
Coating contact	gold plated
Family construction form	M12
Thread	M12 x 1
suitable for corrugated tube (internal Ø)	6,5 mm
Coding	A
Material contact	Copper alloy
No. of poles	4
Width across flats	SW13
Degree of protection (EN IEC 60529)	IP67
Side 2	
Tightening torque	0,4 Nm
Mounting method	inserted, screwed
Coating contact	gold plated
Family construction form	M8
Thread	M8 x 1
Coding	A
Material contact	Copper alloy
No. of poles	3
Width across flats	SW9
Degree of protection (EN IEC 60529)	IP67
Side 3	
Mounting method	inserted, screwed
Family construction form	M8
Coding	A
No. of poles	3
Commercial data	
ECLASS-6.0	27279218
ECLASS-7.0	27279218



stay connected

FOLACC 0.0	07070040
ECLASS-8.0 ECLASS-9.0	27279218 27060311
ECLASS-9.0 ECLASS-10.1	27060311
ECLASS-10.1	27060313
ECLASS-12.0	27060313
ETIM-5.0	EC001855
customs tariff number	85444290
GTIN	4048879495639
Packaging unit	1
Electrical data   Supply	
	COV
Operating voltage AC max.	60 V
Operating voltage DC max.	60 V 4 A
Current operating per contact max.	4 A
Diagnostics	
Status indication LED	no
Device protection   Electrical	
Additional condition protection degree	inserted, screwed
Pollution Degree	3
Rated surge voltage	1,5 kV
Material group (IEC 60664-1)	1
Mechanical data   Material data	
Coating locking	Nickeled
Material gasket	FKM
Material housing	PUR
Locking material	Zinc die-casting
Mechanical data   Mounting data	
Mounting method	inserted, screwed, Shaking protection
Environmental characteristics   Climatic	
Operating temperature min.	-25 °C
Operating temperature max.	20 0
	85 °C
	85 °C depending on cable quality
Additional condition temperature range	85 °C depending on cable quality
Additional condition temperature range  Important installation notes	depending on cable quality
Additional condition temperature range	depending on cable quality  Protect the connectors by suitable measures from mechanical loads, e.g. by the usage of cable ties.
Additional condition temperature range  Important installation notes	depending on cable quality
Additional condition temperature range  Important installation notes  Note on strain relief	depending on cable quality  Protect the connectors by suitable measures from mechanical loads, e.g. by the usage of cable ties.  Attention: Observe the permissible bending radii when laying cables, as the IP protection class can be
Additional condition temperature range Important installation notes Note on strain relief Note on bending radius	depending on cable quality  Protect the connectors by suitable measures from mechanical loads, e.g. by the usage of cable ties.  Attention: Observe the permissible bending radii when laying cables, as the IP protection class can be
Additional condition temperature range Important installation notes Note on strain relief Note on bending radius Conformity Product standard	depending on cable quality  Protect the connectors by suitable measures from mechanical loads, e.g. by the usage of cable ties.  Attention: Observe the permissible bending radii when laying cables, as the IP protection class can be endangered by excessive bending forces.
Additional condition temperature range Important installation notes Note on strain relief Note on bending radius Conformity Product standard Installation   Cable	depending on cable quality  Protect the connectors by suitable measures from mechanical loads, e.g. by the usage of cable ties.  Attention: Observe the permissible bending radii when laying cables, as the IP protection class can be endangered by excessive bending forces.  DIN EN 61076-2-101 (M12), DIN EN 61076-2-114 (M8)
Additional condition temperature range Important installation notes Note on strain relief Note on bending radius Conformity Product standard Installation   Cable Cable identification	depending on cable quality  Protect the connectors by suitable measures from mechanical loads, e.g. by the usage of cable ties.  Attention: Observe the permissible bending radii when laying cables, as the IP protection class can be endangered by excessive bending forces.  DIN EN 61076-2-101 (M12), DIN EN 61076-2-114 (M8)
Additional condition temperature range Important installation notes Note on strain relief Note on bending radius Conformity Product standard Installation   Cable Cable identification Cable Type	depending on cable quality  Protect the connectors by suitable measures from mechanical loads, e.g. by the usage of cable ties.  Attention: Observe the permissible bending radii when laying cables, as the IP protection class can be endangered by excessive bending forces.  DIN EN 61076-2-101 (M12), DIN EN 61076-2-114 (M8)
Additional condition temperature range Important installation notes Note on strain relief Note on bending radius Conformity Product standard Installation   Cable Cable identification Cable Type Jacket Color	depending on cable quality  Protect the connectors by suitable measures from mechanical loads, e.g. by the usage of cable ties.  Attention: Observe the permissible bending radii when laying cables, as the IP protection class can be endangered by excessive bending forces.  DIN EN 61076-2-101 (M12), DIN EN 61076-2-114 (M8)  233  3  gray
Additional condition temperature range Important installation notes Note on strain relief Note on bending radius  Conformity Product standard Installation   Cable Cable identification Cable Type Jacket Color Type of Certificate	depending on cable quality  Protect the connectors by suitable measures from mechanical loads, e.g. by the usage of cable ties.  Attention: Observe the permissible bending radii when laying cables, as the IP protection class can be endangered by excessive bending forces.  DIN EN 61076-2-101 (M12), DIN EN 61076-2-114 (M8)
Additional condition temperature range Important installation notes Note on strain relief Note on bending radius Conformity Product standard Installation   Cable Cable identification Cable Type Jacket Color Type of Certificate Amount stranding	depending on cable quality  Protect the connectors by suitable measures from mechanical loads, e.g. by the usage of cable ties.  Attention: Observe the permissible bending radii when laying cables, as the IP protection class can be endangered by excessive bending forces.  DIN EN 61076-2-101 (M12), DIN EN 61076-2-114 (M8)  233  gray  cURus
Additional condition temperature range Important installation notes Note on strain relief Note on bending radius  Conformity Product standard Installation   Cable Cable identification Cable Type Jacket Color Type of Certificate Amount stranding Stranding	depending on cable quality  Protect the connectors by suitable measures from mechanical loads, e.g. by the usage of cable ties.  Attention: Observe the permissible bending radii when laying cables, as the IP protection class can be endangered by excessive bending forces.  DIN EN 61076-2-101 (M12), DIN EN 61076-2-114 (M8)  233  gray  cURus  1  3 wires twisted
Additional condition temperature range Important installation notes Note on strain relief Note on bending radius  Conformity Product standard Installation   Cable Cable identification Cable Type Jacket Color Type of Certificate Amount stranding Stranding wire arrangement	depending on cable quality  Protect the connectors by suitable measures from mechanical loads, e.g. by the usage of cable ties.  Attention: Observe the permissible bending radii when laying cables, as the IP protection class can be endangered by excessive bending forces.  DIN EN 61076-2-101 (M12), DIN EN 61076-2-114 (M8)  233  3  gray  cURus  1  3 wires twisted  brown, black, blue
Additional condition temperature range Important installation notes Note on strain relief Note on bending radius  Conformity Product standard Installation   Cable Cable identification Cable Type Jacket Color Type of Certificate Amount stranding Stranding wire arrangement Cable weigth	depending on cable quality  Protect the connectors by suitable measures from mechanical loads, e.g. by the usage of cable ties.  Attention: Observe the permissible bending radii when laying cables, as the IP protection class can be endangered by excessive bending forces.  DIN EN 61076-2-101 (M12), DIN EN 61076-2-114 (M8)  233  gray  cURus  1  3 wires twisted
Additional condition temperature range Important installation notes Note on strain relief Note on bending radius  Conformity Product standard Installation   Cable Cable identification Cable Type Jacket Color Type of Certificate Amount stranding Stranding wire arrangement Cable weigth Material jacket	depending on cable quality  Protect the connectors by suitable measures from mechanical loads, e.g. by the usage of cable ties.  Attention: Observe the permissible bending radii when laying cables, as the IP protection class can be endangered by excessive bending forces.  DIN EN 61076-2-101 (M12), DIN EN 61076-2-114 (M8)  233  3  gray  cURus  1  3 wires twisted  brown, black, blue  29,7 g/m
Additional condition temperature range Important installation notes Note on strain relief Note on bending radius  Conformity Product standard Installation   Cable Cable identification Cable Type Jacket Color Type of Certificate Amount stranding Stranding wire arrangement Cable weigth	depending on cable quality  Protect the connectors by suitable measures from mechanical loads, e.g. by the usage of cable ties.  Attention: Observe the permissible bending radii when laying cables, as the IP protection class can be endangered by excessive bending forces.  DIN EN 61076-2-101 (M12), DIN EN 61076-2-114 (M8)  233  3  gray  cURus  1  3 wires twisted  brown, black, blue  29,7 g/m  PUR
Additional condition temperature range Important installation notes Note on strain relief Note on bending radius  Conformity Product standard Installation   Cable Cable identification Cable Type Jacket Color Type of Certificate Amount stranding Stranding wire arrangement Cable weigth Material jacket Shore hardness jacket	depending on cable quality  Protect the connectors by suitable measures from mechanical loads, e.g. by the usage of cable ties.  Attention: Observe the permissible bending radii when laying cables, as the IP protection class can be endangered by excessive bending forces.  DIN EN 61076-2-101 (M12), DIN EN 61076-2-114 (M8)  233  3  gray  cURus  1  3 wires twisted  brown, black, blue  29,7 g/m  PUR  90 ± 5 Shore A

The information in this Product-PDF has been compiled with the utmost care. Liability for the correctness completeness and topicality of the information is restricted to gross negligence. Version: 2024-05-17



Material wire insulation	PP
Amount wires	3
Outer diameter insulation	1,25 mm
Outer diameter tolerance core insulation	±5%
Shore hardness wire insulation	70 ± 5 Shore D
Ingredient freeness wire insulation	lead-free, cadmium-free, CFC-free, halogen-free, silicone-free
Amount strands (wire)	42
Diameter of single wires	0,1 mm
Conductor crosssection (wire)	0,34 mm²
Material conductor wire	Stranded copper wire, bare
Conductor type (wire)	strand class 6
Traversing distance (C-track)	10 m @ 25 °C   horizontal
Nominal voltage AC max.	300 V
Current load capacity (standard)	to DIN VDE 0298-4
Current load capacity min. wire	6 A
Electrical resistance line constant wire	57 Ω/km @ 20 °C
AC withstand voltage (wire - wire)	2,5 kV @ 60 s
Power frequency withstand voltage (wire - jacket)	2,5 kV @ 60 s
Min. operating temperature (static)	-40 °C
Max. operating temperature (fixed)	80 °C / 90 °C @ 10000 h Operation
Operating temperature min. (dynamic)	-25 °C
Operating temperature max. (dynamic)	80 °C / 90 °C @ 10000 h Operation
Flame resistance	UL 1581 § 1090   IEC 60332-2-2   UL 1581 § 1100 FT2
chemical resistance	Good, application-related testing
Gasoline resistance	Good, application-related testing
Oil resistance	Good, application-related testing   DIN EN 60811-404
Bending radius (fixed)	5 x Outer diameter
Bending radius (dynamic)	10 x Outer diameter
Travel speed (C-track)	10 Mio. @ 25 °C
No. of torsion cycles	2 Mio.
Torsion stress	± 180 °/m
Torsion speed	35 cycles/min