


M12 MALE 0° / M8 FEMALE 0°

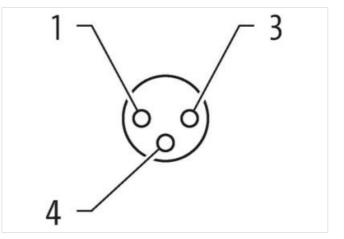
PUR 3X0.34 GRAY, UL/CSA, drag ch 0.6m

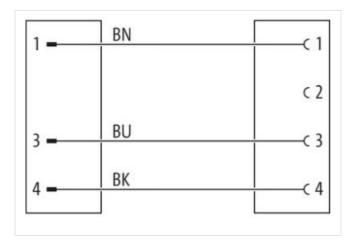
Male straight – female straight M12 – M8, 3-pole Plastic housings with good resistance against chemicals and oils. The resistance to aggressive media should be individually tested for your application. Further details on request. Further cable lengths on request.

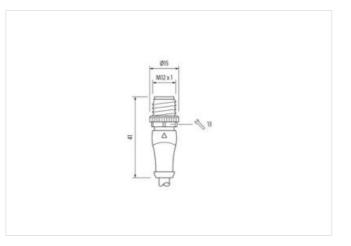
Link to Product

Illustration





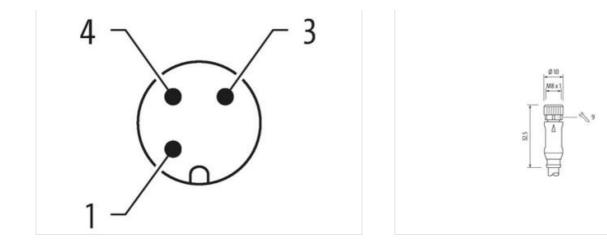




The information in this Product-PDF has been compiled with the utmost care. Liability for the correctness completeness and topicality of the information is restricted to gross negligence. Version: 2024-04-26

Murrelektronik GmbH | Office Park 4, 4.0G/Top A.45 | 1300 Wien-Flughafen | Fon +43 1 706 45 25-0 | Fax +43 1 706 45 25-300 | shop@murrelektronik.at | shop.murrelektronik.at









Cable length	0,6 m
Side 1	
Tightening torque	0,6 Nm
Family construction form	M12
Thread	M12 x 1
Degree of protection (EN IEC 60529)	IP66K, IP67
Side 2	
Tightening torque	0,4 Nm
Family construction form	M8
Thread	M8 x 1
Degree of protection (EN IEC 60529)	IP66K, IP67
Commercial data	
ECLASS-6.0	27279218
ECLASS-7.0	27279218
ECLASS-8.0	27279218
ECLASS-9.0	27060311
ECLASS-10.1	27060311
ECLASS-11.1	27060311
ECLASS-12.0	27060311
ETIM-5.0	EC001855
customs tariff number	85444290
GTIN	4048879083980
Packaging unit	1
Electrical data Supply	
Operating voltage AC max.	60 V
Operating voltage DC max.	60 V
Current operating per contact max.	4 A
Device protection Electrical	
Additional condition protection degree	inserted, screwed
Mechanical data Material data	
Coating locking	Nickeled
-	

The information in this Product-PDF has been compiled with the utmost care. Liability for the correctness completeness and topicality of the information is restricted to gross negligence. Version: 2024-04-26

Murrelektronik GmbH | Office Park 4, 4.OG/Top A.45 | 1300 Wien-Flughafen | Fon +43 1 706 45 25-0 | Fax +43 1 706 45 25-300 | shop@murrelektronik.at | shop.murrelektronik.at



Locking material Zinc die-casting Mechanical data | Mounting data Mounting method inserted, screwed, Shaking protection Environmental characteristics | Climatic Operating temperature min. -25 °C 85 °C Operating temperature max. Additional condition temperature range depending on cable quality Installation | Cable Cable identification 233 Cable Type 3 Jacket Color gray Type of Certificate cURus Amount stranding 1 Stranding 3 wires twisted brown, black, blue wire arrangement No. of bending cycles (C-track) 10 Mio. @ 25 °C Cable weigth 29,7 g/m Material jacket PUR Shore hardness jacket 90 ± 5 Shore A Freedom from ingredients (jacket) lead-free, cadmium-free, CFC-free, halogen-free, silicone-free Outer-diameter (jacket) 4,1 mm Tolerance outer diameter (sheath) ±5% Material wire insulation PP Amount wires 3 Outer diameter insulation 1.25 mm Outer diameter tolerance core insulation ±5% Shore hardness wire insulation 70 ± 5 Shore D Ingredient freeness wire insulation lead-free, cadmium-free, CFC-free, halogen-free, silicone-free 42 Amount strands (wire) Diameter of single wires 0,1 mm Conductor crosssection (wire) 0.34 mm² Material conductor wire Stranded copper wire, bare Conductor type (wire) strand class 6 Traversing distance (C-track) 10 m @ 25 °C | horizontal Current load capacity (standard) to DIN VDE 0298-4 Current load capacity min. wire 6 A Electrical resistance line constant wire 57 Ω/km @ 20 °C Nominal voltage power AC max. 300 V Power frequency withstand voltage power 2,5 kV @ 60 s (wire - jacket) AC withstand voltage power (wire - wire) 2,5 kV @ 60 s Min. operating temperature (static) -40 °C Max. operating temperature (fixed) 80 °C / 90 °C @ 10000 h Operation Operating temperature min. (dynamic) -25 °C Operating temperature max. (dynamic) 80 °C / 90 °C @ 10000 h Operation Flame resistance UL 1581 § 1090 | IEC 60332-2-2 | UL 1581 § 1100 FT2 chemical resistance Good, application-related testing Gasoline resistance Good, application-related testing Oil resistance Good, application-related testing | DIN EN 60811-404 Bending radius (fixed) 5 x Outer diameter Bending radius (dynamic) 10 x Outer diameter No. of torsion cycles 2 Mio.

The information in this Product-PDF has been compiled with the utmost care.

Torsion speed

Liability for the correctness completeness and topicality of the information is restricted to gross negligence. Version: 2024-04-26

Murrelektronik GmbH | Office Park 4, 4.OG/Top A.45 | 1300 Wien-Flughafen | Fon +43 1 706 45 25-0 | Fax +43 1 706 45 25-300 | shop@murrelektronik.at | shop.murrelektronik.at

35 cycles/min



Torsion stress

± 180 °/m

The information in this Product-PDF has been compiled with the utmost care. Liability for the correctness completeness and topicality of the information is restricted to gross negligence. Version: 2024-04-26

Murrelektronik GmbH | Office Park 4, 4.OG/Top A.45 | 1300 Wien-Flughafen | Fon +43 1 706 45 25-0 | Fax +43 1 706 45 25-300 | shop@murrelektronik.at | shop.murrelektronik.at