

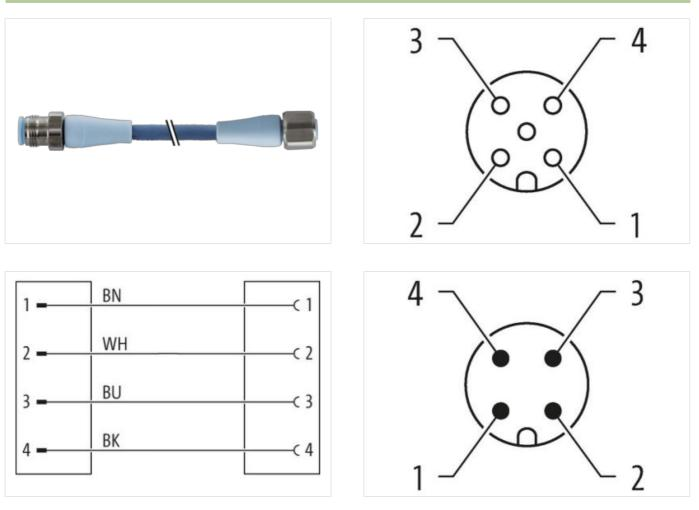
M12 male 0° / M12 female 0° A-cod. F&B Pro

TPE-S 4x0.34 bu UL robot+drag ch. 4m

Plug Connectors for Food & Beverage Further cable lengths on request. Male straight – female straight M12 F&B Pro 4-pole Stainless steel 1.4404 (V4A) without cable sleeves IP69K Plastic housings with good resistance against chemicals and oils. The resistance to aggressive media should be individually tested for your application. Further details on request.

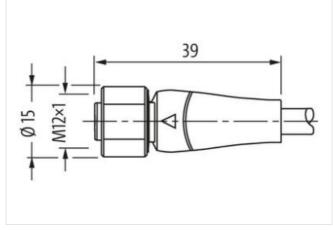
Link to Product

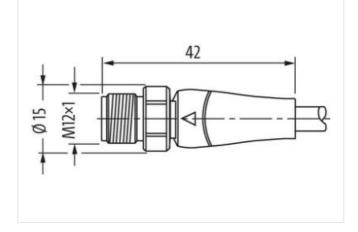
Illustration



The information in this Product-PDF has been compiled with the utmost care. Liability for the correctness completeness and topicality of the information is restricted to gross negligence. Version: 2024-05-18







Product may differ from Image



| Cable length | 4 m | |
|-------------------------------------|-------------------|--|
| Side 1 | | |
| Tightening torque | 0,6 Nm | |
| Mounting method | inserted, screwed | |
| Coating contact | gold plated | |
| Family construction form | M12 | |
| Thread | M12 x 1 | |
| Coding | A | |
| Material contact | Copper alloy | |
| No. of poles | 4 | |
| Width across flats | SW14 | |
| Degree of protection (EN IEC 60529) | IP65, IP68, IP69K | |
| Side 2 | | |
| Tightening torque | 0,6 Nm | |
| Mounting method | inserted, screwed | |
| Coating contact | gold plated | |
| Family construction form | M12 | |
| Thread | M12 x 1 | |
| Coding | A | |
| Material contact | Copper alloy | |
| No. of poles | 4 | |
| Degree of protection (EN IEC 60529) | IP65, IP68, IP69K | |
| Commercial data | | |
| ECLASS-6.0 | 27279218 | |
| ECLASS-6.1 | 27279218 | |
| ECLASS-7.0 | 27279218 | |
| ECLASS-8.0 | 27279218 | |
| ECLASS-9.0 | 27060311 | |
| ECLASS-10.1 | 27060311 | |
| ECLASS-11.1 | 27060311 | |
| ECLASS-12.0 | 27060311 | |
| ETIM-5.0 | EC001855 | |

The information in this Product-PDF has been compiled with the utmost care. Liability for the correctness completeness and topicality of the information is restricted to gross negligence. Version: 2024-05-18



| customs tariff number | 85444290 |
|--|---|
| GTIN | 4048879774635 |
| Packaging unit | 1 |
| Electrical data Supply | |
| Operating voltage AC max. | 250 V |
| Operating voltage DC max. | 250 V |
| Current operating per contact max. | 4 A |
| Diagnostics | |
| Status indication LED | no |
| Device protection Electrical | |
| Additional condition protection degree | inserted, screwed |
| Pollution Degree | 3 |
| Rated surge voltage | 2.5 kV |
| Material group (IEC 60664-1) | |
| Mechanical data | • |
| | without |
| Contour for corrugated hose | without |
| Mechanical data Material data | |
| Color contact carrier | ice blue |
| Material gasket | EPDM |
| Material housing | PP |
| Material contact carrier | PP |
| Locking material | Stainless steel 1.4404 (V4A) |
| Mechanical data Mounting data | |
| Mounting method | inserted, screwed, Shaking protection |
| Environmental characteristics Climatic | |
| Operating temperature min. | -40 °C |
| Operating temperature max. | 105 °C |
| Additional condition temperature range | depending on cable quality |
| Important installation notes | |
| Note on strain relief | Protect the connectors by suitable measures from mechanical loads, e.g. by the usage of cable ties. |
| Note on bending radius | Attention: Observe the permissible bending radii when laying cables, as the IP protection class can be endangered by excessive bending forces. |
| Conformity | |
| Product standard | DIN EN 61076-2-101 (M12), FDA conform |
| Installation Cable | |
| | |
| Cable identification | 321 |
| Cable identification | 321 blue |
| Jacket Color | blue |
| Jacket Color Amount stranding | blue 1 |
| Jacket Color Amount stranding Stranding | blue 1 4 wires twisted |
| Jacket Color Amount stranding Stranding wire arrangement | blue 1 4 wires twisted brown, black, blue, white |
| Jacket Color Amount stranding Stranding wire arrangement Cable weigth | blue 1 4 wires twisted brown, black, blue, white 29,7 g/m |
| Jacket Color Amount stranding Stranding wire arrangement | blue 1 4 wires twisted brown, black, blue, white |
| Jacket Color Amount stranding Stranding wire arrangement Cable weigth Material jacket | blue 1 4 wires twisted brown, black, blue, white 29,7 g/m TPE-S |
| Jacket Color Amount stranding Stranding wire arrangement Cable weigth Material jacket Shore hardness jacket | blue 1 4 wires twisted brown, black, blue, white 29,7 g/m TPE-S 47 ± 5 Shore D |
| Jacket Color Amount stranding Stranding wire arrangement Cable weigth Material jacket Shore hardness jacket Freedom from ingredients (jacket) | blue 1 4 wires twisted brown, black, blue, white 29,7 g/m TPE-S 47 ± 5 Shore D lead-free, cadmium-free, CFC-free, halogen-free, silicone-free |
| Jacket Color Amount stranding Stranding wire arrangement Cable weigth Material jacket Shore hardness jacket Freedom from ingredients (jacket) Outer-diameter (jacket) | blue 1 4 wires twisted brown, black, blue, white 29,7 g/m TPE-S 47 ± 5 Shore D lead-free, cadmium-free, CFC-free, halogen-free, silicone-free 4,7 mm |
| Jacket Color Amount stranding Stranding wire arrangement Cable weigth Material jacket Shore hardness jacket Freedom from ingredients (jacket) Outer-diameter (jacket) Tolerance outer diameter (sheath) | blue 1 4 wires twisted brown, black, blue, white 29,7 g/m TPE-S 47 ± 5 Shore D lead-free, cadmium-free, CFC-free, halogen-free, silicone-free 4,7 mm ± 5 % |
| Jacket Color Amount stranding Stranding wire arrangement Cable weigth Material jacket Shore hardness jacket Freedom from ingredients (jacket) Outer-diameter (jacket) Tolerance outer diameter (sheath) Material wire insulation | blue 1 4 wires twisted brown, black, blue, white 29,7 g/m TPE-S 47 ± 5 Shore D lead-free, cadmium-free, CFC-free, halogen-free, silicone-free 4,7 mm ± 5 % PP |
| Jacket Color Amount stranding Stranding wire arrangement Cable weigth Material jacket Shore hardness jacket Freedom from ingredients (jacket) Outer-diameter (jacket) Tolerance outer diameter (sheath) Material wire insulation Amount wires | blue 1 4 wires twisted brown, black, blue, white 29,7 g/m TPE-S 47 ± 5 Shore D lead-free, cadmium-free, CFC-free, halogen-free, silicone-free 4,7 mm ± 5 % PP 4 |

The information in this Product-PDF has been compiled with the utmost care. Liability for the correctness completeness and topicality of the information is restricted to gross negligence. Version: 2024-05-18



| Ingredient freeness wire insulation | lead-free, cadmium-free, CFC-free, halogen-free, silicone-free |
|--|--|
| Amount strands (wire) | 42 |
| Diameter of single wires | 0,1 mm |
| Conductor crosssection (wire) | 0,34 mm ² |
| Material conductor wire | Stranded copper wire, bare |
| Conductor type (wire) | strand class 6 |
| Traversing distance (C-track) | 10 m @ 25 °C horizontal |
| Nominal voltage AC max. | 300 V |
| Current load capacity (standard) | to DIN VDE 0298-4 |
| Current load capacity min. wire | 4,8 A |
| Electrical resistance line constant wire | 58 Ω/km @ 20 °C |
| AC withstand voltage (wire - wire) | 3 kV @ 60 s |
| Min. operating temperature (static) | -40 °C |
| Max. operating temperature (fixed) | 105 °C |
| Operating temperature min. (dynamic) | -25 °C |
| Operating temperature max. (dynamic) | 105 °C |
| Flame resistance | UL 1581 § 1100 FT2 UL 1581 § 1090 IEC 60332-2-2 |
| chemical resistance | Good, application-related testing |
| Gasoline resistance | Good, application-related testing |
| Oil resistance | DIN EN 60811-404 Good, application-related testing |
| Bending radius (fixed) | 5 x Outer diameter |
| Bending radius (dynamic) | 10 x Outer diameter |
| Travel speed (C-track) | 4 Mio. @ 25 °C |
| No. of torsion cycles | 2 Mio. |
| Torsion stress | ± 180 °/m |
| Torsion speed | 35 cycles/min |

The information in this Product-PDF has been compiled with the utmost care. Liability for the correctness completeness and topicality of the information is restricted to gross negligence. Version: 2024-05-18