

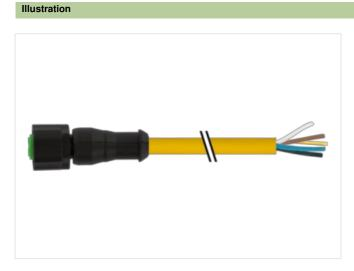
M12 female 0° A-cod. with cable Lite

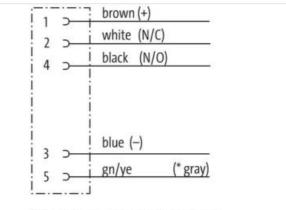
PUR 5x0.34 ye UL/CSA+drag ch. 10m

Female straight M12, 5-pole 7005 - plastic hexagonal screw (M12 Lite) Plastic housings with good resistance against chemicals and oils.

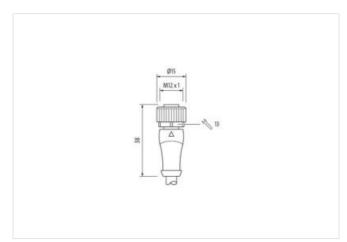
The resistance to aggressive media should be individually tested for your application. Further details on request. Further cable lengths on request.

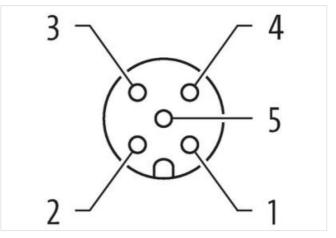
Link to Product





(* for cable type 126, 732, 219, 619, 729)





Product may differ from Image

ୃ	° US	
length		10 m
Side 1		
ightening torque		0,6 Nm

The information in this Product-PDF has been compiled with the utmost care. Liability for the correctness completeness and topicality of the information is restricted to gross negligence. Version: 2024-05-19

Murrelektronik GmbH | Office Park 4, 4.OG/Top A.45 | 1300 Wien-Flughafen | Fon +43 1 706 45 25-0 | Fax +43 1 706 45 25-300 | shop@murrelektronik.at | shop.murrelektronik.at



Family construction form	M12	
Thread	M12 x 1	
suitable for corrugated tube (internal Ø)	10 mm	
Coding	A	
Width across flats	SW13	
Degree of protection (EN IEC 60529)	IP65, IP66K, IP67	
Commercial data		
ECLASS-6.0	27279218	
ECLASS-6.1	27279218	
ECLASS-7.0	27279218	
ECLASS-8.0	27279218	
ECLASS-9.0	27060311	
ECLASS-10.1	27060311	
ECLASS-11.1	27060311	
ECLASS-12.0	27060311	
ETIM-5.0	EC001855	
customs tariff number	85444290	
GTIN	4048879782159	
Packaging unit	1	
Electrical data Supply		
Operating voltage AC max.	125 V	
Operating voltage DC max.	125 V	
Operating voltage AC (UL-listed)	30 V	
Operating voltage DC (UL-listed)	30 V	
Current operating per contact max.	4 A	
Device protection Electrical		
Pollution Degree	3	
Rated surge voltage	1,5 kV	
Material group (IEC 60664-1)		
Mechanical data Material data		
Material housing	PUR	
Locking material	PA	
Mechanical data Mounting data		
Mounting method	inserted, screwed, Shaking protection	
Environmental characteristics Climatic		
Operating temperature min.	-25 °C	
Operating temperature max.	85 °C	
Additional condition temperature range	depending on cable quality	
Important installation notes		
Note on strain relief	Protect the connectors by suitable measures from mechanical loads, e.g. by the usage of cable ties.	
Note on bending radius	Attention: Observe the permissible bending radii when laying cables, as the IP protection class can be endangered by excessive bending forces.	
Conformity		
Product standard	DIN EN 61076-2-101 (M12)	
Installation Cable		
Cable identification	035	
Cable Type	3	
Jacket Color	yellow	
Type of Certificate	cURus	
·· · · · · · · · · · · · · · · · · · ·		

The information in this Product-PDF has been compiled with the utmost care. Liability for the correctness completeness and topicality of the information is restricted to gross negligence. Version: 2024-05-19

Murrelektronik GmbH | Office Park 4, 4.OG/Top A.45 | 1300 Wien-Flughafen | Fon +43 1 706 45 25-0 | Fax +43 1 706 45 25-300 | shop@murrelektronik.at | shop.murrelektronik.at



Stranding	5 wires around Core filler twisted		
Filler	yes		
wire arrangement	brown, black, blue, white, green-yellow		
Cable weigth	41,8 g/m		
Material jacket	PUR		
Shore hardness jacket	90 ± 5 Shore A		
Freedom from ingredients (jacket)	lead-free, cadmium-free, CFC-free, halogen-free, silicone-free		
Outer-diameter (jacket)	4,8 mm		
Tolerance outer diameter (sheath)	±5%		
Material wire insulation	PP		
Amount wires	5		
Outer diameter insulation	1,25 mm		
Outer diameter tolerance core insulation	±5%		
Shore hardness wire insulation	70 ± 5 Shore D		
Ingredient freeness wire insulation	lead-free, cadmium-free, CFC-free, halogen-free, silicone-free		
Amount strands (wire)	42		
Diameter of single wires	0,1 mm		
Conductor crosssection (wire)	0,34 mm ²		
Material conductor wire	Stranded copper wire, bare		
Conductor type (wire)	strand class 6		
Traversing distance (C-track)	10 m @ 25 °C horizontal		
Nominal voltage AC max.	300 V		
Current load capacity (standard)	to DIN VDE 0298-4		
Current load capacity min. wire	4,5 A		
Electrical resistance line constant wire	57 Ω/km @ 20 °C		
AC withstand voltage (wire - wire)	2,5 kV @ 60 s		
Power frequency withstand voltage (wire - jacket)	2,5 kV @ 60 s		
Min. operating temperature (static)	-40 °C		
Max. operating temperature (fixed)	80 °C / 90 °C @ 10000 h Operation		
Operating temperature min. (dynamic)	-25 °C		
Operating temperature max. (dynamic)	80 °C / 90 °C @ 10000 h Operation		
Flame resistance	UL 1581 § 1100 FT2 IEC 60332-2-2 UL 1581 § 1090		
chemical resistance	Good, application-related testing		
Gasoline resistance	Good, application-related testing		
Oil resistance	DIN EN 60811-404 Good, application-related testing		
Bending radius (fixed)	5 x Outer diameter		
Bending radius (dynamic)	10 x Outer diameter		
Travel speed (C-track)	10 Mio. @ 25 °C		
No. of torsion cycles	2 Mio.		
Torsion stress	± 180 °/m		
Torsion speed	35 cycles/min		

The information in this Product-PDF has been compiled with the utmost care. Liability for the correctness completeness and topicality of the information is restricted to gross negligence. Version: 2024-05-19

Murrelektronik GmbH | Office Park 4, 4.OG/Top A.45 | 1300 Wien-Flughafen | Fon +43 1 706 45 25-0 | Fax +43 1 706 45 25-300 | shop@murrelektronik.at | shop.murrelektronik.at