

MQ15-X-Power female 90°left, with cable

PVC 6x1,5 bk UL/CSA 25,0m

Female 90° MQ15, 6-pole without cable sleeves

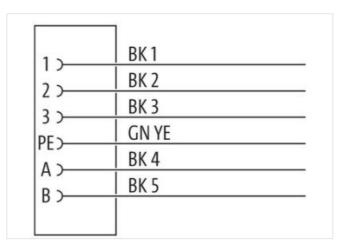
Plastic housings with good resistance against chemicals and oils.

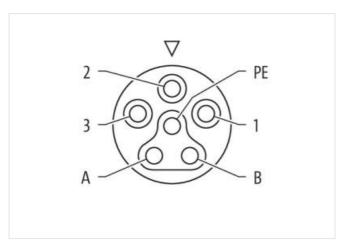
The resistance to aggressive media should be individually tested for your application. Further details on request. Further cable lengths on request.

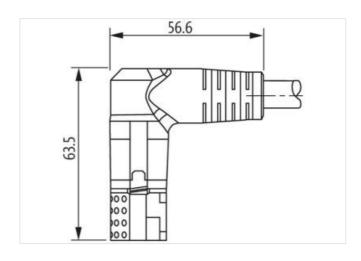
Link to Product

Illustration









Product may differ from Image

Cable length	25 m	
Cide 4		
Side 1		
Mounting method	inserted, screwed	
Coating contact	silver-plated	
Family construction form	MQ15	
Material contact	Copper alloy	
No. of poles	6	
Side 2		



Stripping length (jacket)	30 mm		
Commercial data			
ECLASS-6.0	27279218		
ECLASS-7.0	27279218		
ECLASS-8.0	27279218		
ECLASS-9.0	27060311		
ECLASS-10.1	27060311		
ECLASS-11.1	27060311		
ECLASS-12.0	27060327		
ETIM-5.0	EC001576		
customs tariff number	85444290		
GTIN	4048879705998		
Packaging unit	1		
Electrical data Supply			
Operating voltage AC per power contact max.	600 V		
Operating voltage AC per signal contact max.	63 V		
Operating voltage DC per signal contact max.	63 V		
Operating current per power contact max.	13 A		
Operating current per signal contact max.	10 A		
Diagnostics			
Status indication LED	no		
Installation Connection			
Stripping length (jacket)	30 mm		
Mating cycles min.	500		
Installation Pin assignment			
Configuration	fully used		
Device protection Electrical			
Degree of protection (EN IEC 60529)	IP67		
Additional condition protection degree	inserted, screwed		
Pollution Degree	3		
Rated surge voltage	4 kV		
Material group (IEC 60664-1)	I		
Mechanical data Material data			
Combustibility class housing (UL94)	НВ		
Material housing	Plastic		
Material contact carrier	PA		
Mechanical data Mounting data			
Looking techniques	bayonet-locking		
Environmental characteristics Climatic	· · · · · · · · · · · · · · · · · · ·		
Operating temperature min.	-25 °C		
Operating temperature max.	80 °C		
Additional condition temperature range	depending on cable quality		
Installation Cable			
Cable identification	P24		
Jacket Color	black		
wire arrangement	black 1, black 2, black 3, black 4, black 5, green-yellow		
Material jacket	PVC		
Outer-diameter (jacket)	9 mm		
Tolerance outer diameter (sheath)	±5%		
Material wire insulation	PP P		

The information in this Product-PDF has been compiled with the utmost care. Liability for the correctness completeness and topicality of the information is restricted to gross negligence. Version: 2024-04-19



Amount wires	6
Conductor crosssection (wire)	1,5 mm²
Material conductor wire	Stranded copper wire, bare
Electrical resistance line constant wire	13,3 Ω/km @ 20 °C
Nominal voltage power AC max.	1000 V
Power frequency withstand voltage power (wire - jacket)	4 kV
AC withstand voltage power (wire - wire)	4 kV
Min. operating temperature (static)	-20 °C
Max. operating temperature (fixed)	80 °C
Operating temperature min. (dynamic)	-5 °C
Operating temperature max. (dynamic)	80 °C
Flame resistance	UL 1581 § 1090 UL 1581 § 1100 FT2 IEC 60332-2-2
chemical resistance	Good, application-related testing
Gasoline resistance	Good, application-related testing
Oil resistance	DIN EN 60811-404 Good, application-related testing
Bending radius (fixed)	5 x Outer diameter
Bending radius (dynamic)	15 x Outer diameter