

1

C 2

< 3

C PE

black (1)

## MQ15 male 0°/MQ15 fem. 0° shielded 600V AC type 3

PUR 4x2.5 or UL/CSA+drag ch. 1m

Male straight – female straight MQ15, 4-pole shielded without cable sleeves Plastic housings with good resistance against chemicals and oils. The resistance to aggressive media should be individually tested for your application. Further details on request. Further cable lengths on request.

## Link to Product

Illustration

0


15

30

45

60





The information in this Product-PDF has been compiled with the utmost care. Liability for the correctness completeness and topicality of the information is restricted to gross negligence. Version: 2024-04-27

75

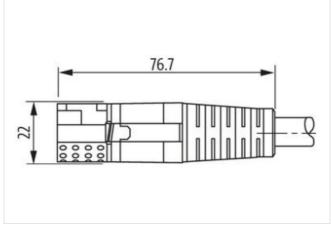
90

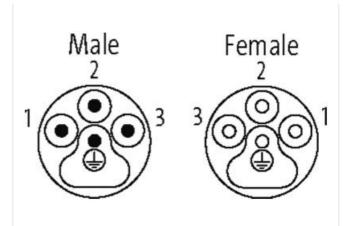
Murrelektronik GmbH | Office Park 4, 4.OG/Top A.45 | 1300 Wien-Flughafen | Fon +43 1 706 45 25-0 | Fax +43 1 706 45 25-300 | shop@murrelektronik.at | shop.murrelektronik.at

105

9 (°C)







Product may differ from Image



Cable length	1 m	
Side 1		
Mounting method	inserted, screwed	
Coating contact	silver-plated	
Family construction form	MQ15	
Material contact	Copper alloy	
No. of poles	4	
Side 2		
Mounting method	inserted, screwed	
Coating contact	silver-plated	
Family construction form	MQ15	
Material contact	Copper alloy	
No. of poles	4	
Commercial data		
ECLASS-6.0	27279221	
ECLASS-6.1	27279218	
ECLASS-7.0	27279218	
ECLASS-8.0	27279218	
ECLASS-9.0	27060327	
ECLASS-10.1	27060311	
ECLASS-11.1	27060311	
ECLASS-12.0	27060327	
ETIM-5.0	EC001576	
customs tariff number	85444290	
GTIN	4048879701228	
Packaging unit	1	
Electrical data   Supply		
Operating voltage AC max.	600 V	
Current operating per contact max.	16 A	
Diagnostics		
Status indication LED	no	
Installation   Connection		
mation in this Product-PDF has been compiled wit	h the utmost care.	

The information in this Product-PDF has been compiled with the utmost care. Liability for the correctness completeness and topicality of the information is restricted to gross negligence. Version: 2024-04-27

Murrelektronik GmbH | Office Park 4, 4.OG/Top A.45 | 1300 Wien-Flughafen | Fon +43 1 706 45 25-0 | Fax +43 1 706 45 25-300 | shop@murrelektronik.at | shop.murrelektronik.at



Mating cycles min.	500	
Installation   Pin assignment		
Configuration	fully used	
Device protection   Electrical		
Degree of protection (EN IEC 60529)	IP67	
Additional condition protection degree	inserted, screwed	
Pollution Degree	3	
Rated surge voltage	4 kV	
Material group (IEC 60664-1)		
Mechanical data   Material data		
Combustibility class housing (UL94)	НВ	
Material housing	Plastic	
Material contact carrier	PA	
Mechanical data   Mounting data		
Looking techniques	bayonet-locking	
Environmental characteristics   Climatic		
Operating temperature min.	-25 °C	
Operating temperature max.	80 °C	
Additional condition temperature range	depending on cable quality	
Installation   Cable		
Cable identification	P13	
Jacket Color	orange	
Cable shielding (type)	copper braiding, bare	
Cable shielding (coverage)	85 %	
wire arrangement	black 1, black 2, black 3, green-yellow	
Cable weigth	149,6 g/m	
Material jacket	PUR	
Outer-diameter (jacket)	10,6 mm	
Tolerance outer diameter (sheath)	±5%	
Material wire insulation	TPE	
Amount wires	4	
Conductor crosssection (wire)	2,5 mm <sup>2</sup>	
Material conductor wire	Stranded copper wire, bare	
Nominal voltage power AC max.	1000 V	
Power frequency withstand voltage power (wire - jacket)	4 kV	
AC withstand voltage power (wire - wire)	4 kV	
Min. operating temperature (static)	-50 °C	
Max. operating temperature (fixed)	80 °C	
Operating temperature min. (dynamic)	-35 °C	
Operating temperature max. (dynamic)	70 °C	
Flame resistance	UL 1581 § 1090   UL 1581 § 1100 FT2   IEC 60332-2-2	
chemical resistance	Good, application-related testing	
Gasoline resistance	Good, application-related testing	
Oil resistance	Good, application-related testing   DIN EN 60811-404	
No. of bending cycles (C-track)	5 Mio.	
Bending radius (fixed)	4 x Outer diameter	
Bending radius (dynamic)	7,5 x Outer diameter	
Torsion stress	± 15 °/m	

The information in this Product-PDF has been compiled with the utmost care. Liability for the correctness completeness and topicality of the information is restricted to gross negligence. Version: 2024-04-27

Murrelektronik GmbH | Office Park 4, 4.OG/Top A.45 | 1300 Wien-Flughafen | Fon +43 1 706 45 25-0 | Fax +43 1 706 45 25-300 | shop@murrelektronik.at | shop.murrelektronik.at