

## M8 male 0° / M8 female 0° A-cod.

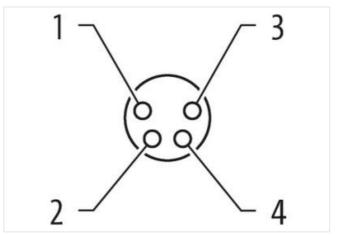
PUR 4x0.34 bk UL/CSA+drag ch. 0.8m

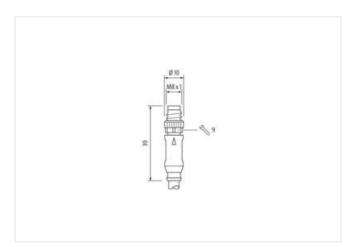
EtherCAT Male straight – female straight M8 – M8, 4-pole Art-No. 7005 - M8 Lite - (plastic hexagonal screw) on request Plastic housings with good resistance against chemicals and oils. The resistance to aggressive media should be individually tested for your application. Further details on request. Further cable lengths on request.

## Link to Product





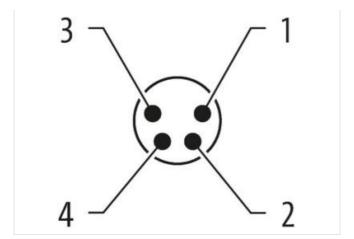


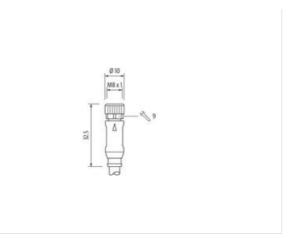




The information in this Product-PDF has been compiled with the utmost care. Liability for the correctness completeness and topicality of the information is restricted to gross negligence. Version: 2024-05-04







Product may differ from Image



| Cable length   | 0,8 m             |
|--|-------------------|
| Side 1   |                   |
| Tightening torque                                    | 0,4 Nm            |
| Family construction form                             | M8                |
| Thread   | M8 x 1            |
| suitable for corrugated tube (internal Ø)            | 6,5 mm            |
| Width across flats                                   | SW9               |
| Side 2   |                   |
| Tightening torque                                    | 0,4 Nm            |
| Thread   | M8 x 1            |
| Commercial data                                      |                   |
| ECLASS-6.0   | 27061801          |
| ECLASS-7.0   | 27061801          |
| ECLASS-8.0   | 27061801          |
| ECLASS-9.0   | 27061801          |
| ECLASS-10.1  | 27060311          |
| ECLASS-11.1  | 27060311          |
| ECLASS-12.0  | 27060311          |
| ETIM-5.0   | EC001855          |
| customs tariff number                                | 85444290          |
| GTIN   | 4048879513043     |
| Packaging unit                                       | 1                 |
| Electrical data   Supply                             |                   |
| Operating voltage AC max.                            | 50 V              |
| Operating voltage DC max.                            | 60 V              |
| Current operating per contact max.                   | 4 A               |
| Device protection   Electrical                       |                   |
| Degree of protection (EN IEC 60529)                  | IP65, IP67        |
| Additional condition protection degree               | inserted, screwed |
| Pollution Degree                                     | 3                 |
| Rated surge voltage                                  | 0,8 kV            |
| Material group (IEC 60664-1)                         | 1                 |
| mation in this Product PDE has been compiled with th | he utmast acro    |

The information in this Product-PDF has been compiled with the utmost care. Liability for the correctness completeness and topicality of the information is restricted to gross negligence. Version: 2024-05-04



## Mechanical data | Material data

| Mechanical data   Material data                                     |  |
|---|--|
| Coating locking   | Nickeled   |
| Material housing  | PUR  |
| Locking material  | Zinc die-casting   |
| Mechanical data   Mounting data                                     |  |
| Mounting method   | inserted, screwed, Shaking protection  |
| Environmental characteristics   Climatic                            |  |
| Operating temperature min.  | -25 °C   |
| Operating temperature max.  | 85 °C  |
| Additional condition temperature range                              | depending on cable quality   |
| Important installation notes  |  |
| Note on strain relief   | Protect the connectors by suitable measures from mechanical loads, e.g. by the usage of cable ties.  |
| Note on bending radius  | Attention: Observe the permissible bending radii when laying cables, as the IP protection class can be endangered by excessive bending forces. |
| Installation   Cable  |  |
| Cable identification  | 634  |
| Cable Type  | 3  |
| Jacket Color  | black  |
| Type of Certificate   | cURus  |
| Amount stranding  | 1  |
| Stranding   | 4 wires twisted  |
| wire arrangement  | brown, black, blue, white  |
| Traversing distance (C-track)                                       | 10 m @ 25 °C   horizontal  |
| Cable weigth  | 36,3 g/m   |
| Material jacket   | PUR  |
| Shore hardness jacket   | 90 ± 5 Shore A   |
| Freedom from ingredients (jacket)                                   | lead-free, cadmium-free, CFC-free, halogen-free, silicone-free   |
| Outer-diameter (jacket)   | 4,5 mm   |
| Tolerance outer diameter (sheath)                                   | ± 5 %  |
| Material wire insulation  | PP   |
| Amount wires  | 4  |
| Outer diameter insulation   | 1,25 mm  |
| Outer diameter tolerance core insulation                            | ± 5 %  |
| Shore hardness wire insulation                                      | 70 ± 5 Shore D   |
| Ingredient freeness wire insulation                                 | lead-free, cadmium-free, CFC-free, halogen-free, silicone-free   |
| Amount strands (wire)   | 42   |
| Diameter of single wires  | 0,1 mm   |
| Conductor crosssection (wire)                                       | 0,34 mm <sup>2</sup>   |
| Material conductor wire   | Stranded copper wire, bare   |
| Conductor type (wire)   | strand class 6   |
| Nominal voltage AC max.   | 300 V  |
| Current load capacity (standard)<br>Current load capacity min. wire | to DIN VDE 0298-4<br>4,8 A   |
| Electrical resistance line constant wire                            | 4,o A<br>57 Ω/km @ 20 °C   |
| AC withstand voltage (wire - wire)                                  | 2.5 kV @ 60 s  |
| Power frequency withstand voltage (wire - jacket)                   | 2,5 kV @ 60 s  |
| Min. operating temperature (static)                                 | -40 °C   |
| Max. operating temperature (fixed)                                  | 80 °C / 90 °C @ 10000 h Operation  |
| Operating temperature min. (dynamic)                                | -25 °C   |
| Operating temperature max. (dynamic)                                | 80 °C / 90 °C @ 10000 h Operation  |
| UV resistance   | DIN EN ISO 4892-2 A  |
| Flame resistance  | UL 1581 § 1090   IEC 60332-2-2   UL 1581 § 1100 FT2  |

The information in this Product-PDF has been compiled with the utmost care. Liability for the correctness completeness and topicality of the information is restricted to gross negligence. Version: 2024-05-04



| chemical resistance      | Good, application-related testing                    |
|--------------------------|--|
| Gasoline resistance      | Good, application-related testing                    |
| Oil resistance           | Good, application-related testing   DIN EN 60811-404 |
| Bending radius (fixed)   | 5 x Outer diameter                                   |
| Bending radius (dynamic) | 10 x Outer diameter                                  |
| Travel speed (C-track)   | 10 Mio. @ 25 °C                                      |
| No. of torsion cycles    | 2 Mio.   |
| Torsion stress           | ± 180 °/m  |
| Torsion speed            | 35 cycles/min  |

The information in this Product-PDF has been compiled with the utmost care. Liability for the correctness completeness and topicality of the information is restricted to gross negligence. Version: 2024-05-04