

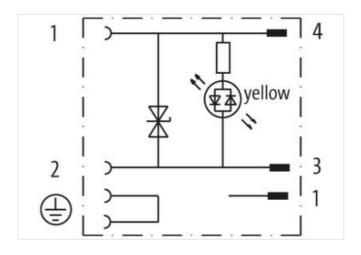
Adaptor M8 on rear A-cod./MSUD valve plug CI-9.4mm

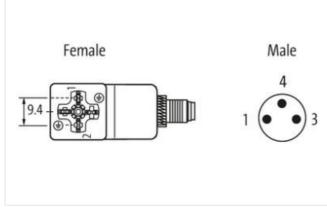
Form CI (9.4 mm) – M8, connector at the rear 24 V AC ±20% / DC ±25% LED and suppression 3-pole Plastic housings with good resistance against chemicals and oils. The resistance to aggressive media should be individually tested for your application. Further details on request.

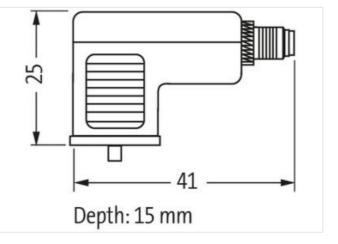
Link to Product

Illustration









Product may differ from Image

| Commercial data | | |
|-----------------------|---------------|--|
| ECLASS-6.0 | 27143423 | |
| ECLASS-7.0 | 27449001 | |
| ECLASS-8.0 | 27449001 | |
| ECLASS-9.0 | 27440321 | |
| ECLASS-10.1 | 27440106 | |
| ECLASS-11.1 | 27440106 | |
| ECLASS-12.0 | 27440106 | |
| ETIM-5.0 | EC001855 | |
| customs tariff number | 85366990 | |
| GTIN | 4048879347440 | |

The information in this Product-PDF has been compiled with the utmost care. Liability for the correctness completeness and topicality of the information is restricted to gross negligence. Version: 2024-05-18

Murrelektronik GmbH | Office Park 4, 4.OG/Top A.45 | 1300 Wien-Flughafen | Fon +43 1 706 45 25-0 | Fax +43 1 706 45 25-300 | shop@murrelektronik.at | shop.murrelektronik.at



Packaging unit 1 Electrical data | Supply Operating voltage AC 24 V Operating voltage AC min. 19,2 V Operating voltage AC max. 28,8 V Operating voltage DC 24 V Operating voltage DC min. 18 V Operating voltage DC max. 30 V Cut-off peak voltage max. 55 V Current operating per contact max. 4 A 15 mA Current consumption max. Installation | Connection Tightening torque 0,4 Nm Mounting set M3 / M8 Installation | Pin assignment 2 + PE No. of poles Device protection | Electrical Degree of protection (EN IEC 60529) IP67 Additional condition protection degree inserted, screwed Rated surge voltage 0,8 kV Environmental characteristics | Climatic Operating temperature min. -25 °C 85 °C Operating temperature max. Important installation notes Note on strain relief Protect the connectors by suitable measures from mechanical loads, e.g. by the usage of cable ties. Attention: Observe the permissible bending radii when laying cables, as the IP protection class can be Note on bending radius endangered by excessive bending forces.

The information in this Product-PDF has been compiled with the utmost care. Liability for the correctness completeness and topicality of the information is restricted to gross negligence. Version: 2024-05-18

Murrelektronik GmbH | Office Park 4, 4.OG/Top A.45 | 1300 Wien-Flughafen | Fon +43 1 706 45 25-0 | Fax +43 1 706 45 25-300 | shop@murrelektronik.at | shop.murrelektronik.at