

Y-Distributor M8 male / M8 female 0° A-cod.

PUR 4x0.25 bk UL/CSA+drag ch. 1m

Y connector Male straight – females straight

M8 – M8, 4-pole

Art-No. 7005 - M8 Lite - (plastic hexagonal screw) on request


Plastic housings with good resistance against chemicals and oils.

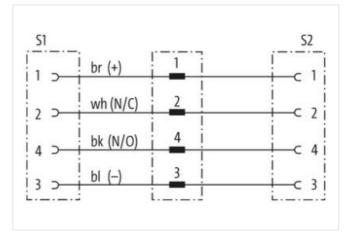
The resistance to aggressive media should be individually tested for your application. Further details on request.

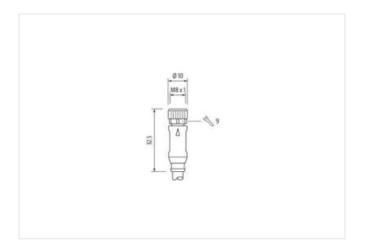
Further cable lengths on request.

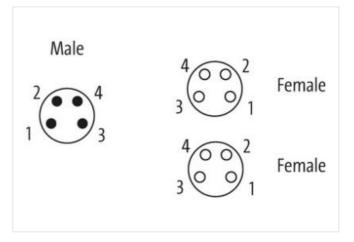
Link to Product

Illustration



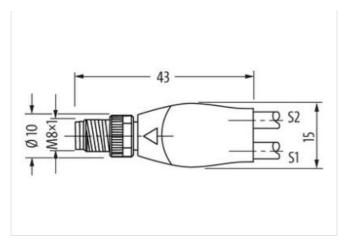








stay connected



Product may differ from Image



| 1 m |
|-------------------|
| |
| |
| 0,4 Nm |
| inserted, screwed |
| gold plated |
| M8 |
| M8 x 1 |
| 6,5 mm |
| Copper alloy |
| 4 |
| SW9 |
| |
| 0,4 Nm |
| inserted, screwed |
| gold plated |
| M8 |
| M8 x 1 |
| 4 |
| |
| inserted, screwed |
| M8 |
| 4 |
| |
| 27279218 |
| 27279218 |
| 27279218 |
| 27279218 |
| 27060313 |
| 27060313 |
| 27060313 |
| 27060313 |
| EC001855 |
| |



customs tariff number 85444290 4048879695091 **GTIN** Packaging unit Electrical data | Supply Operating voltage AC max. 50 V Operating voltage DC max. 60 V Operating voltage AC (UL-listed) 30 V Operating voltage DC (UL-listed) 30 V Current operating per contact max. 4 A **Diagnostics** Status indication LED no Device protection | Electrical Degree of protection (EN IEC 60529) IP65, IP67, IP68, IP66K Additional condition protection degree inserted, screwed Pollution Degree Rated surge voltage 1,5 kV Material group (IEC 60664-1) Mechanical data | Material data Coating locking nut nickel plated Locking screw coating nickel plated Material gasket FKM Material housing PUR Locking nut material Zinc die-casting Locking material screw Brass Mechanical data | Mounting data Mounting method inserted, screwed, Shaking protection Environmental characteristics | Climatic -25 °C Operating temperature min. Operating temperature max. 85 °C Additional condition temperature range depending on cable quality Important installation notes Protect the connectors by suitable measures from mechanical loads, e.g. by the usage of cable ties. Note on strain relief Attention: Observe the permissible bending radii when laying cables, as the IP protection class can be Note on bending radius endangered by excessive bending forces. Conformity Product standard DIN EN 61076-2-114 (M8) Installation | Cable Cable identification 631 Cable Type 3 Jacket Color black Type of Certificate cURus Amount stranding 1 Stranding 4 wires twisted wire arrangement brown, black, blue, white Cable weigth 33 g/m Material jacket PUR Shore hardness jacket 90 ± 5 Shore A Freedom from ingredients (jacket) lead-free, cadmium-free, CFC-free, halogen-free, silicone-free Outer-diameter (jacket) 4,5 mm Tolerance outer diameter (sheath) ±5% Material wire insulation PP

The information in this Product-PDF has been compiled with the utmost care.

Liability for the correctness completeness and topicality of the information is restricted to gross negligence. Version: 2024-05-19



| Amount wires | 4 |
|---|--|
| Outer diameter insulation | 1,25 mm |
| Outer diameter tolerance core insulation | ±5% |
| Shore hardness wire insulation | 70 ± 5 Shore D |
| Ingredient freeness wire insulation | lead-free, cadmium-free, CFC-free, halogen-free, silicone-free |
| Amount strands (wire) | 32 |
| Diameter of single wires | 0,1 mm |
| Conductor crosssection (wire) | 0,25 mm ² |
| Material conductor wire | Stranded copper wire, bare |
| Conductor type (wire) | strand class 6 |
| Traversing distance (C-track) | 10 m @ 25 °C horizontal |
| Nominal voltage AC max. | 300 V |
| Current load capacity (standard) | to DIN VDE 0298-4 |
| Current load capacity min. wire | 3,6 A |
| Electrical resistance line constant wire | 79 Ω/km @ 20 °C |
| AC withstand voltage (wire - wire) | 2,5 kV @ 60 s |
| Power frequency withstand voltage (wire - jacket) | 2,5 kV @ 60 s |
| Min. operating temperature (static) | -40 °C |
| Max. operating temperature (fixed) | 80 °C / 90 °C @ 10000 h Operation |
| Operating temperature min. (dynamic) | -25 °C |
| Operating temperature max. (dynamic) | 80 °C / 90 °C @ 10000 h Operation |
| UV resistance | DIN EN ISO 4892-2 A |
| Flame resistance | UL 1581 § 1090 UL 1581 § 1100 FT2 IEC 60332-2-2 |
| chemical resistance | Good, application-related testing |
| Gasoline resistance | Good, application-related testing |
| Oil resistance | Good, application-related testing DIN EN 60811-404 |
| Bending radius (fixed) | 5 x Outer diameter |
| Bending radius (dynamic) | 10 x Outer diameter |
| Travel speed (C-track) | 10 Mio. @ 25 °C |
| No. of torsion cycles | 2 Mio. |
| Torsion stress | ± 180 °/m |
| Torsion speed | 35 cycles/min |