

M12 male 0° A-cod. / MSUD valve plug B-10mm

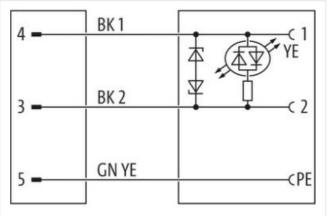
PUR 3x0.75 gy UL/CSA 1.5m

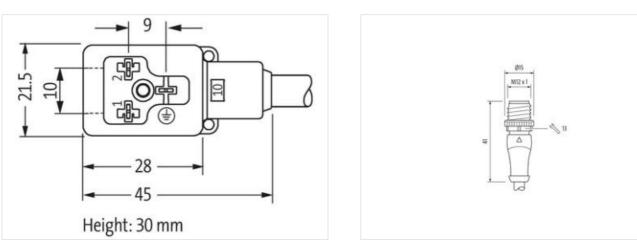
Form B (10 mm) – M12, male straight 24 V AC ±20% / DC ±25% LED and suppression Further cable lengths on request. Plastic housings with good resistance against chemicals and oils. The resistance to aggressive media should be individually tested for your application. Further details on request.

Link to Product



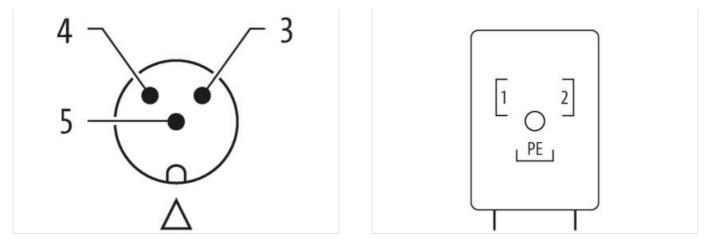






The information in this Product-PDF has been compiled with the utmost care. Liability for the correctness completeness and topicality of the information is restricted to gross negligence. Version: 2024-04-19





Product may differ from Image



Cable length	1,5 m
Side 1	
Tightening torque	0,6 Nm
Family construction form	M12
Thread	M12 x 1
suitable for corrugated tube (internal Ø)	10 mm
Coding	A
No. of poles	3
Width across flats	SW13
Degree of protection (EN IEC 60529)	IP67
Side 2	
Tightening torque	0,4 Nm
Family construction form	MSUD B
Thread	M3
No. of poles	3
Degree of protection (EN IEC 60529)	IP67
Commercial data	
ECLASS-6.0	27279218
ECLASS-6.1	27279218
ECLASS-7.0	27279218
ECLASS-8.0	27279218
ECLASS-9.0	27060312
ECLASS-10.1	27060312
ECLASS-11.1	27060312
ECLASS-12.0	27060312
ETIM-5.0	EC001855
customs tariff number	85444290
GTIN	4048879147859
Packaging unit	1
Electrical data	
Capacity CX	20 ms
Electrical data Supply	

The information in this Product-PDF has been compiled with the utmost care. Liability for the correctness completeness and topicality of the information is restricted to gross negligence. Version: 2024-04-19



Operating voltage AC	24 V
Operating voltage AC min.	19,2 V
Operating voltage AC max.	28,8 V
Operating voltage DC	24 V
Operating voltage DC min.	18 V
Operating voltage DC max.	30 V
Cut-off peak voltage max.	55 V
Current operating per contact max.	4A
Diagnostics Status indication LED	yellow
	yenow
Device protection Electrical	
Additional condition protection degree	inserted, screwed
Rated surge voltage	0,8 kV
Material group (IEC 60664-1)	
Additional suppressor	Z-Diode
Mechanical data Material data	
Coating locking	Nickeled
Locking screw coating	verzinkt
Color housing	black
Material housing	Plastic
Locking material	Zinc die-casting
Mechanical data Mounting data	
Mounting method	inserted, screwed
Environmental characteristics Climatic	
Operating temperature min.	-25 °C
Operating temperature max.	85 °C
Additional condition temperature range	depending on cable quality
	depending on cable quality
Additional condition temperature range	depending on cable quality DIN EN 61076-2-101 (M12), DIN EN 175301-803 (MSUD)
Additional condition temperature range Conformity	
Additional condition temperature range Conformity Product standard	
Additional condition temperature range Conformity Product standard Installation Cable	DIN EN 61076-2-101 (M12), DIN EN 175301-803 (MSUD)
Additional condition temperature range Conformity Product standard Installation Cable Cable identification	DIN EN 61076-2-101 (M12), DIN EN 175301-803 (MSUD) 226
Additional condition temperature range Conformity Product standard Installation Cable Cable identification Cable Type	DIN EN 61076-2-101 (M12), DIN EN 175301-803 (MSUD) 226 2
Additional condition temperature range Conformity Product standard Installation Cable Cable identification Cable Type Jacket Color	DIN EN 61076-2-101 (M12), DIN EN 175301-803 (MSUD) 226 2 gray
Additional condition temperature range Conformity Product standard Installation Cable Cable identification Cable Type Jacket Color Type of Certificate	DIN EN 61076-2-101 (M12), DIN EN 175301-803 (MSUD) 226 2 gray cURus
Additional condition temperature range Conformity Product standard Installation Cable Cable identification Cable Type Jacket Color Type of Certificate Amount stranding	DIN EN 61076-2-101 (M12), DIN EN 175301-803 (MSUD) 226 2 gray cURus 1
Additional condition temperature range Conformity Product standard Installation Cable Cable identification Cable Type Jacket Color Type of Certificate Amount stranding Stranding	DIN EN 61076-2-101 (M12), DIN EN 175301-803 (MSUD) 226 2 gray cURus 1 3 wires twisted
Additional condition temperature range Conformity Product standard Installation Cable Cable identification Cable Type Jacket Color Type of Certificate Amount stranding Stranding wire arrangement	DIN EN 61076-2-101 (M12), DIN EN 175301-803 (MSUD) 226 2 gray cURus 1 3 wires twisted black 1, black 2, green-yellow
Additional condition temperature range Conformity Product standard Installation Cable Cable identification Cable identification Cable Type Jacket Color Type of Certificate Amount stranding Stranding wire arrangement No. of bending cycles (C-track)	DIN EN 61076-2-101 (M12), DIN EN 175301-803 (MSUD) 226 2 gray cURus 1 3 wires twisted black 1, black 2, green-yellow 2 Mio. @ 25 °C
Additional condition temperature range Conformity Product standard Installation Cable Cable identification Cable identification Cable Type Jacket Color Type of Certificate Amount stranding Stranding wire arrangement No. of bending cycles (C-track) Cable weigth	DIN EN 61076-2-101 (M12), DIN EN 175301-803 (MSUD) 226 2 gray cURus 1 3 wires twisted black 1, black 2, green-yellow 2 Mio. @ 25 °C 55,33 g/m
Additional condition temperature range Conformity Product standard Installation Cable Cable identification Cable identification Cable Type Jacket Color Type of Certificate Amount stranding Stranding wire arrangement No. of bending cycles (C-track) Cable weigth Material jacket	DIN EN 61076-2-101 (M12), DIN EN 175301-803 (MSUD) 226 2 gray cURus 1 3 wires twisted black 1, black 2, green-yellow 2 Mio. @ 25 °C 55,33 g/m PUR
Additional condition temperature range Conformity Product standard Installation Cable Cable identification Cable identification Cable Type Jacket Color Type of Certificate Amount stranding Stranding wire arrangement No. of bending cycles (C-track) Cable weigth Material jacket Shore hardness jacket	DIN EN 61076-2-101 (M12), DIN EN 175301-803 (MSUD) 226 2 gray cURus 1 3 wires twisted black 1, black 2, green-yellow 2 Mio. @ 25 °C 55,33 g/m PUR 85 ± 5 Shore A
Additional condition temperature range Conformity Product standard Installation Cable Cable identification Cable identification Cable Type Jacket Color Type of Certificate Amount stranding Stranding wire arrangement No. of bending cycles (C-track) Cable weigth Material jacket Shore hardness jacket Freedom from ingredients (jacket)	DIN EN 61076-2-101 (M12), DIN EN 175301-803 (MSUD) 226 2 gray cURus 1 3 wires twisted black 1, black 2, green-yellow 2 Mio. @ 25 °C 55,33 g/m PUR 85 ± 5 Shore A lead-free, cadmium-free, CFC-free, halogen-free, silicone-free
Additional condition temperature range Conformity Product standard Installation Cable Cable identification Cable identification Cable Type Jacket Color Type of Certificate Amount stranding Stranding wire arrangement No. of bending cycles (C-track) Cable weigth Material jacket Shore hardness jacket Freedom from ingredients (jacket) Outer-diameter (jacket)	DIN EN 61076-2-101 (M12), DIN EN 175301-803 (MSUD) 226 2 gray cURus 1 3 wires twisted black 1, black 2, green-yellow 2 Mio. @ 25 °C 55,33 g/m PUR 85 ± 5 Shore A lead-free, cadmium-free, CFC-free, halogen-free, silicone-free 5,9 mm
Additional condition temperature range Conformity Product standard Installation Cable Cable identification Cable identification Cable Type Jacket Color Type of Certificate Amount stranding Stranding wire arrangement No. of bending cycles (C-track) Cable weigth Material jacket Shore hardness jacket Freedom from ingredients (jacket) Outer-diameter (jacket) Tolerance outer diameter (sheath)	DIN EN 61076-2-101 (M12), DIN EN 175301-803 (MSUD) 226 2 gray cURus 1 3 wires twisted black 1, black 2, green-yellow 2 Mio. @ 25 °C 55,33 g/m PUR 85 ± 5 Shore A lead-free, cadmium-free, CFC-free, halogen-free, silicone-free 5,9 mm ± 5 %
Additional condition temperature range Conformity Product standard Installation Cable Cable identification Cable identification Cable Type Jacket Color Type of Certificate Amount stranding Stranding wire arrangement No. of bending cycles (C-track) Cable weigth Material jacket Shore hardness jacket Freedom from ingredients (jacket) Outer-diameter (jacket) Tolerance outer diameter (sheath) Material inner jacket	DIN EN 61076-2-101 (M12), DIN EN 175301-803 (MSUD) 226 2 gray cURus 1 3 wires twisted black 1, black 2, green-yellow 2 Mio. @ 25 °C 55,33 g/m PUR 85 ± 5 Shore A lead-free, cadmium-free, CFC-free, halogen-free, silicone-free 5,9 mm ± 5 % PVC
Additional condition temperature range Conformity Product standard Installation Cable Cable identification Cable identification Cable Type Jacket Color Type of Certificate Amount stranding Stranding wire arrangement No. of bending cycles (C-track) Cable weigth Material jacket Shore hardness jacket Freedom from ingredients (jacket) Outer-diameter (jacket) Tolerance outer diameter (sheath) Material inner jacket Material wire insulation	DIN EN 61076-2-101 (M12), DIN EN 175301-803 (MSUD) 226 2 gray cURus 1 3 wires twisted black 1, black 2, green-yellow 2 Mio. @ 25 °C 55,33 g/m PUR 85 ± 5 Shore A lead-free, cadmium-free, CFC-free, halogen-free, silicone-free 5,9 mm ± 5 % PVC PVC
Additional condition temperature range Conformity Product standard Installation Cable Cable identification Cable identification Cable Type Jacket Color Type of Certificate Amount stranding Stranding wire arrangement No. of bending cycles (C-track) Cable weigth Material jacket Shore hardness jacket Freedom from ingredients (jacket) Outer-diameter (jacket) Tolerance outer diameter (sheath) Material inner jacket Material wire insulation Amount wires	DIN EN 61076-2-101 (M12), DIN EN 175301-803 (MSUD) 226 2 gray cURus 1 3 wires twisted black 1, black 2, green-yellow 2 Mio. @ 25 °C 55,33 g/m PUR 85 ± 5 Shore A lead-free, cadmium-free, CFC-free, halogen-free, silicone-free 5,9 mm ± 5 % PVC PVC 3
Additional condition temperature range Conformity Product standard Installation Cable Cable identification Cable identification Cable Type Jacket Color Type of Certificate Amount stranding Stranding wire arrangement No. of bending cycles (C-track) Cable weigth Material jacket Shore hardness jacket Freedom from ingredients (jacket) Outer-diameter (jacket) Tolerance outer diameter (sheath) Material inner jacket Material wire insulation Amount wires Outer diameter insulation	DIN EN 61076-2-101 (M12), DIN EN 175301-803 (MSUD) 226 2 gray cURus 1 3 wires twisted black 1, black 2, green-yellow 2 Mio. @ 25 °C 55,33 g/m PUR 85 ± 5 Shore A lead-free, cadmium-free, CFC-free, halogen-free 5,9 mm ± 5 % PVC PVC 3 1,8 mm
Additional condition temperature range Conformity Product standard Installation Cable Cable identification Cable identification Cable Type Jacket Color Type of Certificate Amount stranding Stranding wire arrangement No. of bending cycles (C-track) Cable weigth Material jacket Shore hardness jacket Freedom from ingredients (jacket) Outer-diameter (jacket) Tolerance outer diameter (sheath) Material inner jacket Material wire insulation Amount wires Outer diameter insulation Quter diameter tolerance core insulation	DIN EN 61076-2-101 (M12), DIN EN 175301-803 (MSUD) 226 2 gray cURus 1 3 wires twisted black 1, black 2, green-yellow 2 Mio. @ 25 °C 55,33 g/m PUR 85 ± 5 Shore A lead-free, cadmium-free, CFC-free, halogen-free, silicone-free 5,9 mm ± 5 % PVC PVC 3 1,8 mm ± 5 %

The information in this Product-PDF has been compiled with the utmost care. Liability for the correctness completeness and topicality of the information is restricted to gross negligence. Version: 2024-04-19



Amount strands (wire)	42
Diameter of single wires	0,15 mm
Conductor crosssection (wire)	0,75 mm ²
Material conductor wire	Stranded copper wire, bare
Conductor type (wire)	strand class 6
Current load capacity (standard)	to DIN VDE 0298-4
Current load capacity min. wire	12 A
Electrical resistance line constant wire	26 Ω/km @ 20 °C
Nominal voltage power AC max.	300 V
Power frequency withstand voltage power (wire - jacket)	2 kV @ 60 s
AC withstand voltage power (wire - wire)	2 kV @ 60 s
Min. operating temperature (static)	-30 °C
Max. operating temperature (fixed)	80 °C
Operating temperature min. (dynamic)	-5 °C
Operating temperature max. (dynamic)	80 °C
UV resistance	DIN EN ISO 4892-2 A
Flame resistance	IEC 60332-2-2 UL 1581 § 1090 UL 1581 § 1100 FT2
chemical resistance	Good, application-related testing
Gasoline resistance	Good, application-related testing
Oil resistance	DIN EN 60811-404 Good, application-related testing
Bending radius (fixed)	10 x Outer diameter
Bending radius (dynamic)	15 x Outer diameter

The information in this Product-PDF has been compiled with the utmost care. Liability for the correctness completeness and topicality of the information is restricted to gross negligence. Version: 2024-04-19