

## Y-Distributor M12 male / M8 female 0° A-cod.

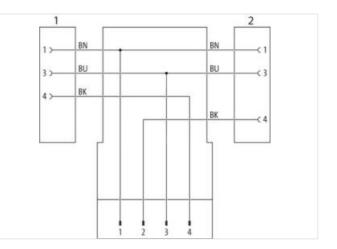
PUR 3x0.25 ye UL/CSA+drag ch. 5.5m

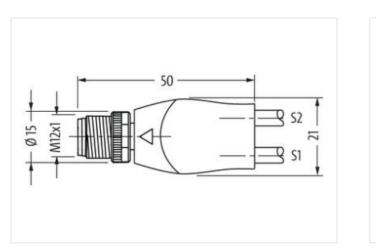
Y-connector M12 – M8, 4/3-pole Male straight – females straight M12, A-coded Art-No. 7005 - M12/M8 Lite - (plastic hexagonal screw) on request Plastic housings with good resistance against chemicals and oils. The resistance to aggressive media should be individually tested for your application. Further details on request. Further cable lengths on request.

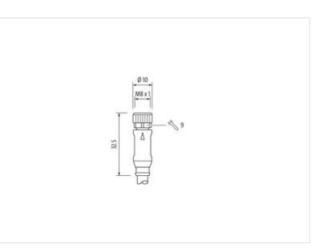
## Link to Product

Illustration



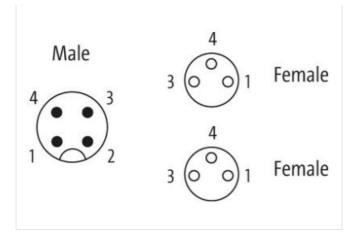






The information in this Product-PDF has been compiled with the utmost care. Liability for the correctness completeness and topicality of the information is restricted to gross negligence. Version: 2024-05-18





Product may differ from Image



Side 1        Tightening torque      0.6 Nm        Mounting method      inserted, screwed        Coating contact      gold plated        Family construction form      M12        Thread      M12 x 1        suitable for corrugated tube (internal Ø)      10 mm        Coding      A        Material contact      Copper alloy        Material contact      Copper alloy        Material contact      SW13        Degree of protection (EN IEC 60529)      IP65, IP66K, IP67        Side 2      Tightening torque        Qold plated      Inserted, screwed        Coating contact      gold plated        Family construction form      M8        Thread      M8 x 1        suitable for corrugated tube (internal Ø)      6,5 mm        Coating contact      gold plated        Family construction form      M8        Thread      M8 x 1        suitable for corrugated tube (internal Ø)      6,5 mm        Coding      A        Material contact      Copper alloy        Material contact      Copper alloy        Material contact	Cable length	5,5 m
Mounting method      inserted, screwed        Coaling contact      gold plated        Family construction form      M12        Thread      M12 x 1        suitable for corrugated tube (internal Ø)      10 mm        Coding      A        Material contact      Copper alloy        Material      PUR        No. of poles      4        Width across flats      SW13        Degree of protection (EN IEC 60529)      IP65, IP66K, IP67        Side 2	Side 1	
Coating contact  gold plated    Family construction form  M12    Thread  M12 × 1    suitable for corrugated tube (internal Ø)  10 mm    Coding  A    Material contact  Copper alloy    Material contact  Copper alloy    Material contact  Copper alloy    Material contact  SW13    Degree of protection (EN IEC 60529)  IP65, IP66K, IP67    Side 2  Tightening torque    O.4 Nm  Mounting method    Mounting method  inserted, screwed    Coating contact  gold plated    Family construction form  M8    Thread  M8 × 1    suitable for corrugated tube (internal Ø)  6,5 mm    Coding contact  Copper alloy    Material contact  Copper alloy    Material  PUR    No. of poles  3    Width across flats  SW9    Degree of protection (EN IEC 60529)  IP66K, IP67    Side 3  SW9    Degree of protection (EN IEC 60529)  IP66K, IP67    Side 3  SW9    Degree of protection (EN IEC 60529)  IP66K, IP67    Side 3  SW9    Degree of protection (EN IEC 60529)  IP66K, IP67	Tightening torque	0,6 Nm
Family construction formM12ThreadM12 x 1suitable for corrugated tube (internal Ø)10 mmCodingAMaterial contactCopper alloyMaterial contactPURNo. of poles4Width across flatsSW13Degree of protection (EN IEC 60529)IP66K, IP67Side 2Tightening torqueQoding contactgold platedFamily construction formM8ThreadM8 x 1suitable for corrugated tube (internal Ø)6,5 mmCodingAMaterial contactCopper alloyWidth across flatsSW9Degree of protection (EN IEC 60529)IP66K, IP67Side 2Side 2Side 3SW13Mounting methodinserted, screwedCoating contactgold platedFamily construction formM8ThreadM8 x 1Suitable for corrugated tube (internal Ø)6,5 mmCodingAMaterial contactCopper alloyMaterial contactCopper alloyWidth across flatsSW9Degree of protection (EN IEC 60529)IP65, IP66K, IP67Side 3SwigaMounting methodinserted, screwedFamily construction formM8CodingAMounting methodinserted, screwedFamily construction formM8CodingAMounting methodinserted, screwedSide 3SW9CodingAMoun	Mounting method	inserted, screwed
Thread      M12 x 1        suitable for corugated tube (internal Ø)      10 mm        Coding      A        Material contact      Copper alloy        Material      PUR        No. of poles      4        Width across flats      SW13        Degree of protection (EN IEC 60529)      IP65, IP66K, IP67        Side 2         Tightening torque      0,4 Nm        Mounting method      inserted, screwed        Coding contact      gold plated        Family construction form      M8        Thread      M3 x 1        suitable for corrugated tube (internal Ø)      6,5 mm        Coding      A        Material contact      Copper alloy        Material contact      Sw9        Degree of protection (EN IEC 60529)      IP65, IP66K, IP67        Side 3	Coating contact	gold plated
suitable for corrugated tube (internal Ø)    10 mm      Coding    A      Material contact    Copper alloy      Material    PUR      No. of poles    4      Width across flats    SW13      Degree of protection (EN IEC 60529)    IP65, IP66K, IP67      Side 2	Family construction form	M12
CodingAMaterial contactCopper alloyMaterialPURNo. of poles4Width across flatsSW13Degree of protection (EN IEC 60529)IP65, IP66K, IP67Side 2Tightening torque0,4 NmMounting methodinserted, screwedCoating contactgold platedFamily construction formM8ThreadM8 × 1suitable for corrugated tube (internal Ø)6,5 mmCodingAMaterialPURNo. of poles3Width across flatsSW9Degree of protection (EN IEC 60529)IP65, IP66K, IP67Side 3Width across flatsSW9Degree of protection (EN IEC 60529)IP65, IP66K, IP67Side 3Mounting methodinserted, screwedCodingAMaterialPURNo. of poles3Width across flatsSW9Degree of protection (EN IEC 60529)IP65, IP66K, IP67Side 3Mounting methodinserted, screwedFamily construction formM8CodingACodingACodingACodingACodingACodingACodingM8CodingACodingACodingACodingACodingACodingACodingACodingA<	Thread	M12 x 1
Material      Copper alloy        Material      PUR        No. of poles      4        Width across flats      SW13        Degree of protection (EN IEC 60529)      IP65, IP66K, IP67        Side 2         Tightening torque      0.4 Nm        Mounting method      inserted, screwed        Coating contact      gold plated        Family construction form      M8        Thread      M8 x 1        suitable for corrugated tube (internal Ø)      6.5 mm        Coding      A        Material      PUR        No. of poles      3        Width across flats      SW9        Degree of protection (EN IEC 60529)      IP65, IP66K, IP67        Side 3         Mounting method      inserted, screwed        Family construction form      M8	suitable for corrugated tube (internal $\emptyset$ )	10 mm
MaterialPURNo. of poles4Width across flatsSW13Degree of protection (EN IEC 60529)IP65, IP66K, IP67Side 2Tightening torque0,4 NmMounting methodinserted, screwedCoating contactgold platedFamily construction formM8 × 1Suitable for corrugated tube (internal Ø)6,5 mmCodingAMaterialPURNo. of poles3Width across flatsSW9Degree of protection (EN IEC 60529)IP65, IP66K, IP67Side 3Mounting methodinserted, screwedCodingAMaterialPURNo. of poles3Width across flatsSW9Degree of protection (EN IEC 60529)IP65, IP66K, IP67Side 3Mounting methodinserted, screwedFamily construction formM8CodingAC	Coding	A
No. of poles  4    Width across flats  SW13    Degree of protection (EN IEC 60529)  IP65, IP66K, IP67    Side 2  Tightening torque  0,4 Nm    Mounting method  inserted, screwed    Coating contact  gold plated    Family construction form  M8    Thread  M8 x 1    suitable for corrugated tube (internal Ø)  6,5 mm    Coding  A    Material contact  Copper alloy    No. of poles  3    Width across flats  SW9    Degree of protection (EN IEC 60529)  IP65, IP66K, IP67    Side 3  Mounting method    Mounting method  inserted, screwed	Material contact	Copper alloy
Width across flats  SW13    Degree of protection (EN IEC 60529)  IP65, IP66K, IP67    Side 2    Tightening torque  0.4 Nm    Mounting method  inserted, screwed    Coating contact  gold plated    Family construction form  M8    Thread  M8 x 1    suitable for corrugated tube (internal Ø)  6,5 mm    Coding  A    Material contact  Copper alloy    Material  PUR    No. of poles  3    Width across flats  SW9    Degree of protection (EN IEC 60529)  IP65, IP66K, IP67    Side 3     Mounting method  inserted, screwed    Family construction form  M8	Material	PUR
Degree of protection (EN IEC 60529)    IP65, IP66K, IP67      Side 2    Iightening torque    0,4 Nm      Mounting method    inserted, screwed      Coating contact    gold plated      Family construction form    M8      Thread    M8 × 1      suitable for corrugated tube (internal Ø)    6,5 mm      Coding    A      Material contact    Copper alloy      Material    PUR      No. of poles    3      Width across flats    SW9      Degree of protection (EN IEC 60529)    IP65, IP66K, IP67      Side 3    Mounting method      Mounting method    inserted, screwed      Family construction form    M8	No. of poles	4
Side 2      Tightening torque    0,4 Nm      Mounting method    inserted, screwed      Coating contact    gold plated      Family construction form    M8      Thread    M8 x 1      suitable for corrugated tube (internal Ø)    6,5 mm      Coding    A      Material contact    Copper alloy      Material    PUR      No. of poles    3      Width across flats    SW9      Degree of protection (EN IEC 60529)    IP65, IP66K, IP67      Side 3    Mounting method      Mounting method    inserted, screwed      Family construction form    M8      Coding    A	Width across flats	SW13
Tightening torque0,4 NmMounting methodinserted, screwedCoating contactgold platedFamily construction formM8ThreadM8 × 1suitable for corrugated tube (internal Ø)6,5 mmCodingAMaterial contactCopper alloyMaterialPURNo. of poles3Width across flatsSW9Degree of protection (EN IEC 60529)IP65, IP66K, IP67Side 3Mounting methodMounting methodinserted, screwedFamily construction formM8CodingA	Degree of protection (EN IEC 60529)	IP65, IP66K, IP67
Mounting method    inserted, screwed      Coating contact    gold plated      Family construction form    M8      Thread    M8 x 1      suitable for corrugated tube (internal Ø)    6,5 mm      Coding    A      Material contact    Copper alloy      Material    PUR      No. of poles    3      Width across flats    SW9      Degree of protection (EN IEC 60529)    IP65, IP66K, IP67      Side 3       Mounting method    inserted, screwed      Family construction form    M8      Coding    A	Side 2	
Coating contactgold platedFamily construction formM8ThreadM8 x 1suitable for corrugated tube (internal Ø)6,5 mmCodingAMaterial contactCopper alloyMaterialPURNo. of poles3Width across flatsSW9Degree of protection (EN IEC 60529)IP65, IP66K, IP67Side 3Mounting methodMounting methodinserted, screwedFamily construction formM8CodingA	Tightening torque	0,4 Nm
Family construction formM8ThreadM8 x 1suitable for corrugated tube (internal Ø)6,5 mmCodingAMaterial contactCopper alloyMaterialPURNo. of poles3Width across flatsSW9Degree of protection (EN IEC 60529)IP65, IP66K, IP67Side 3Mounting methodinserted, screwedFamily construction formM8CodingA	Mounting method	inserted, screwed
ThreadM8 x 1suitable for corrugated tube (internal Ø)6,5 mmCodingAMaterial contactCopper alloyMaterialPURNo. of poles3Width across flatsSW9Degree of protection (EN IEC 60529)IP65, IP66K, IP67Side 3Mounting methodinserted, screwedFamily construction formM8CodingA	Coating contact	gold plated
suitable for corrugated tube (internal Ø)6,5 mmCodingAMaterial contactCopper alloyMaterialPURNo. of poles3Width across flatsSW9Degree of protection (EN IEC 60529)IP65, IP66K, IP67Side 3Mounting methodinserted, screwedFamily construction formM8CodingA	Family construction form	M8
CodingAMaterial contactCopper alloyMaterialPURNo. of poles3Width across flatsSW9Degree of protection (EN IEC 60529)IP65, IP66K, IP67Side 3Mounting methodinserted, screwedFamily construction formM8CodingA	Thread	M8 x 1
Material contact    Copper alloy      Material    PUR      No. of poles    3      Width across flats    SW9      Degree of protection (EN IEC 60529)    IP65, IP66K, IP67      Side 3    IP65, IP66K, IP67      Mounting method    inserted, screwed      Family construction form    M8      Coding    A	suitable for corrugated tube (internal $\emptyset$ )	6,5 mm
Material  PUR    No. of poles  3    Width across flats  SW9    Degree of protection (EN IEC 60529)  IP65, IP66K, IP67    Side 3  Step 1    Mounting method  inserted, screwed    Family construction form  M8    Coding  A	Coding	A
No. of poles  3    Width across flats  SW9    Degree of protection (EN IEC 60529)  IP65, IP66K, IP67    Side 3  Image: State of the second sec	Material contact	Copper alloy
Width across flats  SW9    Degree of protection (EN IEC 60529)  IP65, IP66K, IP67    Side 3  Image: Second se	Material	PUR
Degree of protection (EN IEC 60529)  IP65, IP66K, IP67    Side 3	No. of poles	3
Side 3    Mounting method  inserted, screwed    Family construction form  M8    Coding  A	Width across flats	SW9
Mounting method  inserted, screwed    Family construction form  M8    Coding  A	Degree of protection (EN IEC 60529)	IP65, IP66K, IP67
Family construction form  M8    Coding  A	Side 3	
Coding A	Mounting method	inserted, screwed
	Family construction form	M8
No. of poles 3	Coding	A
	No. of poles	3

The information in this Product-PDF has been compiled with the utmost care. Liability for the correctness completeness and topicality of the information is restricted to gross negligence. Version: 2024-05-18



Commercial data	
	07070010
ECLASS-6.0	27279218
ECLASS-6.1	27279218
ECLASS-7.0	27279218
ECLASS-8.0	27279218
ECLASS-9.0	27060313
ECLASS-10.1	27060313
ECLASS-11.1	27060313
ECLASS-12.0	27060313
ETIM-5.0	EC001855
customs tariff number	85444290
GTIN	4065909093535
Packaging unit	1
Electrical data   Supply	
Operating voltage AC max.	50 V
Operating voltage DC max.	60 V
Operating voltage AC (UL-listed)	30 V
Operating voltage DC (UL-listed)	30 V
Current operating per contact max.	4 A
Diagnostics	
Status indication LED	no
Device protection   Electrical	
Additional condition protection degree	inserted, screwed
Pollution Degree	3
Rated surge voltage	1,5 kV
Material group (IEC 60664-1)	
Mechanical data   Material data	·
Coating locking	Nickeled
Material gasket	FKM
Locking material	Zinc die-casting
Mechanical data   Mounting data	
Mounting method	inserted, screwed, Shaking protection
Environmental characteristics   Climatic	
Operating temperature min.	-25 °C
Operating temperature max.	85 °C
Additional condition temperature range	depending on cable quality
Important installation notes	
Note on strain relief	Protect the connectors by suitable measures from mechanical loads, e.g. by the usage of cable ties.
Note on bending radius	Attention: Observe the permissible bending radii when laying cables, as the IP protection class can be endangered by excessive bending forces.
Conformity	
Product standard	DIN EN 61076-2-101 (M12), DIN EN 61076-2-114 (M8)
Installation   Cable	
Cable identification	030
Cable Type	3
Jacket Color	yellow
Type of Certificate	cURus
Amount stranding	1
-	
Stranding	3 wires twisted
Stranding wire arrangement	3 wires twisted
Stranding wire arrangement Cable weigth	3 wires twisted brown, black, blue 26,4 g/m

The information in this Product-PDF has been compiled with the utmost care. Liability for the correctness completeness and topicality of the information is restricted to gross negligence. Version: 2024-05-18



Material jacket	PUR
Shore hardness jacket	90 ± 5 Shore A
Freedom from ingredients (jacket)	lead-free, cadmium-free, CFC-free, halogen-free, silicone-free
Outer-diameter (jacket)	4,1 mm
Tolerance outer diameter (sheath)	± 5 %
Material wire insulation	PP
Amount wires	3
Outer diameter insulation	1,25 mm
Outer diameter tolerance core insulation	± 5 %
Shore hardness wire insulation	70 ± 5 Shore D
Ingredient freeness wire insulation	lead-free, cadmium-free, CFC-free, halogen-free, silicone-free
Amount strands (wire)	32
Diameter of single wires	0,1 mm
Conductor crosssection (wire)	0,25 mm <sup>2</sup>
Material conductor wire	Stranded copper wire, bare
Conductor type (wire)	strand class 6
Traversing distance (C-track)	10 m @ 25 °C   horizontal
Nominal voltage AC max.	300 V
Current load capacity (standard)	to DIN VDE 0298-4
Current load capacity min. wire	4,5 A
Electrical resistance line constant wire	79 Ω/km @ 20 °C
AC withstand voltage (wire - wire)	2,5 kV @ 60 s
Power frequency withstand voltage (wire - jacket)	2,5 kV @ 60 s
Min. operating temperature (static)	-40 °C
Max. operating temperature (fixed)	80 °C / 90 °C @ 10000 h Operation
Operating temperature min. (dynamic)	-25 °C
Operating temperature max. (dynamic)	80 °C / 90 °C @ 10000 h Operation
Flame resistance	IEC 60332-2-2   UL 1581 § 1100 FT2   UL 1581 § 1090
chemical resistance	Good, application-related testing
Gasoline resistance	Good, application-related testing
Oil resistance	Good, application-related testing   DIN EN 60811-404
Bending radius (fixed)	5 x Outer diameter
Bending radius (dynamic)	10 x Outer diameter
Travel speed (C-track)	10 Mio. @ 25 °C
No. of torsion cycles	2 Mio.
Torsion stress	± 180 °/m
Torsion speed	35 cycles/min

The information in this Product-PDF has been compiled with the utmost care. Liability for the correctness completeness and topicality of the information is restricted to gross negligence. Version: 2024-05-18