

M12 male 0° / M12 female 0° A-cod.

PUR AWG24+22 shielded vt UL/CSA+drag ch. 1m

DeviceNet, CANopen Male straight – female straight M12 – M12, 5-pole A-coded shielded

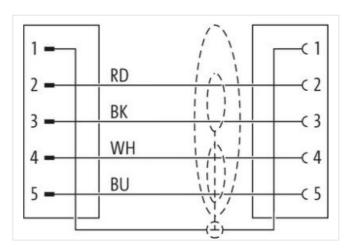
Plastic housings with good resistance against chemicals and oils.

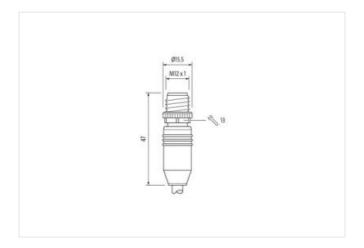
The resistance to aggressive media should be individually tested for your application. Further details on request. Further cable lengths on request.

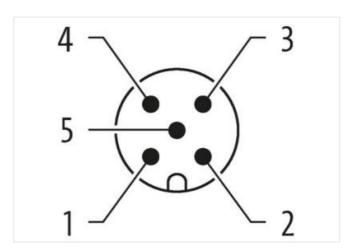
Link to Product

Illustration



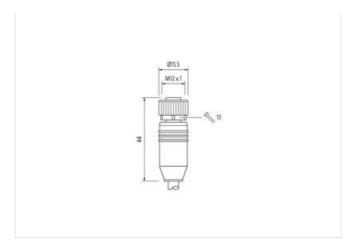


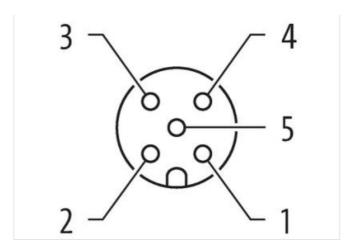






stay connected





Product may differ from Image



Cable length











Side 1	
Tightening torque	0,6 Nm
Mounting method	inserted, screwed
Family construction form	M12
Thread	M12 x 1
Cable outlet	straight
Coding	A
Material	PUR
Width across flats	SW13
Degree of protection (EN IEC 60529)	IP65, IP66K, IP67
Side 2	
Tightening torque	0,6 Nm
Mounting method	inserted, screwed
Family construction form	M12
Thread	M12 x 1
Cable outlet	straight
Coding	A
Material	PUR
Width across flats	SW13
Commercial data	
ECLASS-6.0	27279218
ECLASS-6.1	27060307
ECLASS-7.0	27060307
ECLASS-8.0	27060307
ECLASS-9.0	27060307
ECLASS-10.1	27060307
ECLASS-11.1	27060307
ECLASS-12.0	27060307
ETIM-5.0	EC001855
customs tariff number	85444290
GTIN	4048879165006



stay connected

Coperating voltage AC max.	Packaging unit	1
Operating voltage DC max 69 V Operating voltage DC (UL-listed) 30 V Current operating pp contact max. 4 A Installation Connection Mounting set M12 x 1 Device protection Electrical Additional condition protection degree Additional condition protection degree 3 Pollution Degree 3 Rated surge voltage 1,5 kV Material group (EC 60064+1) 1 Mechanical data Content for corruptated hose without Electrical Additional condition protection degree Web-hanical data Content for corruptated hose without Electrical Additional condition stall flaterial data Coaling looking Nickelud Coating looking Nickelud Coating looking Nickelud Coating looking Nickelud Looking material Zinc die-casting Material Server connection Material Server correction Material Server correc	Electrical data Supply	
Operating voltage DC max 69 V Operating voltage DC (UL-listed) 30 V Current operating pp contact max. 4 A Installation Connection Mounting set M12 x 1 Device protection Electrical Additional condition protection degree Additional condition protection degree 3 Pollution Degree 3 Rated surge voltage 1,5 kV Material group (EC 60064+1) 1 Mechanical data Content for corruptated hose without Electrical Additional condition protection degree Web-hanical data Content for corruptated hose without Electrical Additional condition stall flaterial data Coaling looking Nickelud Coating looking Nickelud Coating looking Nickelud Coating looking Nickelud Looking material Zinc die-casting Material Server connection Material Server correction Material Server correc	Operating voltage AC max.	60 V
Operating voltage AC (UL-isted) 30 V		
Operating voltage DC (UL-steed)		30 V
Current operating per contact max.		
Mouring method Mil2 x 1		4 A
Mounting set M12 x 1 Device protection Electrical Additional condition protection degree inserted, screwed Pollution Degree 3 Rated surge voltage 1,5 kV Material group (IEC 60664-1) I Mechanical data Contour for corrugated hose without Mechanical data Material data Coating locking Nickeled Coating locking Nickeled Coating locking Nickeled PKM Aterial gasket FKM Locking material Zinc die-casting Material gasket FKM Mounting material Zinc die-casting Mechanical data Mounting data Mounting method inserted, screwed, Shaking protection Environmental characteristics Climatic Operating temperature min25 °C Operating temperature max. 85 °C Additional condition temperature range depending on cable quality Important installation notes Note on strain relief Protect the connectors by suitable measures from mechanical loads, e.g. by the usage of cable ties. Note on banding radius Attending Cable Contentity Product standard Protect the connectors by suitable measures from mechanical loads, e.g. by the usage of cable ties. Attending Cable Cable identification 803 Jacket Color Violet Type of Certificate Color Violet Type of Certificate Color Violet Type of Certificate Color Violet Stranding (type 2) 1 Stranding (type 2) 2 Stranding (type 2) 2 Stranding (type 2) 5 Stranding (type 2) 5 Stranding (type 2) 65 % Banding Foll Drain wire (cross-section) (White, Dlue), (black, red)		
Device protection Electrical Additional condition protection degree inserted, screwed		M12 x 1
Additional condition protection degree inserted, screwed Pollution Degree 3 Rated surge voltage 1,5 kV Material group (IEC 60664-1) 1 Mechanical data Contour for corrugated hose without Mechanical data Method Mechanical data Mounting data Mechanical data Method Mechanical data Mounting data Mechanical data Method Mechanical data		
Pollution Degree 3 Rated surge voltage 1,5 kV		incorted corowed
Rated surge voltage 1,5 kV Material group (IEC 60664-1) I Mechanical data Contour for corrugated hose without Mechanical data Material data Coating of fitting nickel plated Material gasket FKM Locking material Zinc die-casting Material screw connection Zinc die-casting Mechanical data Mounting data Mounting method inserted, screwed, Shaking protection Environmental characteristics Climatic Operating temperature min25 °C Operating temperature min25 °C Operating temperature min25 °C Additional condition temperature range depending on cable quality Important installation notes Note on strain relief Protect the connectors by suitable measures from mechanical loads, e.g. by the usage of cable ties. Attention: Observe the permissible bending radii when laying cables, as the IP protection class can be endangered by excessive bending forces. Carlormity Product standard DIN EN 61076-2-101 (M12) Installation Cable Cable identification 833 Acket Color violet Type of Certificate CUPRus Amount stranding 1 1 Stranding 1 2 wires twisted Amount stranding (type 2) 2 2 Saraded joints twisted Cable shielding (type 2) 2 2 Saraded joints twisted Cable shielding (type 2) 5 1 Stranding Foll Drain wire (cross-section) 22 AWG wire arrangement (white, blue), (black, red)		·
Material group (IEC 60684-1) I		
Mechanical data Material data Material data Coating locking Nickeled Coating locking Nickeled Coating locking nickel plated Material gasket FKM Locking material Zinc die-casting Material screw connection Zinc die-casting Mechanical data Mounting data Mounting method inserted, screwed, Shaking protection Environmental characteristics Climatic Eparating temperature min. -25 °C Operating temperature max. 85 °C Additional condition temperature max 65 °C Additional condition temperature max depending on cable quality Important installation notes Note on strain relief Protect the connectors by suitable measures from mechanical loads, e.g. by the usage of cable ties. Note on bending radius Attention: Observe the permissible bending radii when laying cables, as the IP protection class can be endangered by excessive bending forces. Controlly Product standard DIN En 61076-2-101 (M12) Installation Coble Cable identification 803 Jacket Color violet Type of Certificate cURus Amount stranding 1 Stranding 2 wires twisted Amount stranding (type 2) 1 Stranding (type 2) 2 2 Stranding (type 2) 2 Cable shelicting (type) copper braid, inned Cable wire arrangement (white, blue), (black, red)		1,3 KV
Contour for corrugated hose without Mechanical data Material data Coating of litting nickel plated Material gasket FKM Locking material Zinc die-casting Material screw connection Zinc die-casting Mechanical data Mounting data Mounting method inserted, screwed, Shaking protection Environmental characteristics Climatic Operating temperature min25 °C Operating temperature max. 85 °C Additional condition temperature range depending on cable quality Important installation notes Note on strain relief Protect the connectors by suitable measures from mechanical loads, e.g. by the usage of cable ties. Note on bending radius Attention: Observe the permissible bending radii when laying cables, as the IP protection class can be endangered by excessive bending forces. Conformity Product standard DIN EN 61076-2-101 (M12) Installation Cable Cable identification 803 Jacket Color violet Type of Certificate cURus Amount stranding 1 Stranding 2 wires twisted Amount stranding (type 2) 1 Stranding (type 2) 2 2 Stranded joints twisted Cable shelleding (type) copper braid, inned Cable shelleding (type) caper braid, inned Cable shelleding (type) caper braid, inned Wirthe, Note, (coss-section) 22 AWG Wire arrangement (winte, blue), (black, red)	,	ı
Mechanical data Material data	Mechanical data	
Coating locking Nickeled Coating of fitting nickel plated Material gasket FKM Locking material Zinc die-casting Material screw connection Zinc die-casting Mechanical data Mounting data Mounting method inserted, screwed, Shaking protection Environmental characteristics Climatic Operating temperature min25 °C Operating temperature max. 85 °C Additional condition temperature range depending on cable quality Important installation notes Note on strain relief Protect the connectors by suitable measures from mechanical loads, e.g. by the usage of cable ties. Note on bending radius Attention: Observe the permissible bending radii when laying cables, as the IP protection class can be endangered by excessive bending forces. Conformity Froduct standard DIN EN 61076-2-101 (M12) Installation Cable Cable identification 803 Jacket Color violet Type of Certificate oURus Amount stranding 1 1 Stranding 2 vires twisted Amount stranding (type 2) 1 Stranding (type 2) 2 Stranded joints twisted Cable shielding (type 2) 1 Stranding (type 2) 2 Stranded joints twisted Cable shielding (type) copper braid, tinned Cable shielding (coverage) 65 % Banding Foil Drain wire (cross-section) 22 AWG wire arrangement (white, blue), (black, red)	-	without
Coating of fitting nickel plated Material gasket FKM Locking material Zinc die-casting Material screw connection Zinc die-casting Mechanical data Mounting data Mounting method Environmental characteristics Climatic Operating temperature min. -25 °C Operating temperature min. -25 °C Operating temperature mane 85 °C Additional condition temperature range depending on cable quality Important installation notes Protect the connectors by suitable measures from mechanical loads, e.g. by the usage of cable ties. Note on bending radius Attention: Observe the permissible bending radii when laying cables, as the IP protection class can be endangered by excessive bending forces. Conformity Product standard DIN EN 61076-2-101 (M12) Installation Cable S03 Lake (Color violet Type of Certificate cURus Amount stranding 1 Stranding (type 2) 2 Stranded joints twisted Amount stranding (type 2) 2 Stranded joints twisted Cable shielding (type) copper braid, tinned <th< td=""><td>Mechanical data Material data</td><td></td></th<>	Mechanical data Material data	
Material gasket FKM Locking material Zinc die-casting Material screw connection Zinc die-casting Mechanical data Mounting data Mounting method Mounting method inserted, screwed, Shaking protection Environmental characteristics Climatic Coperating temperature min. -25 °C Operating temperature max. 85 °C Additional condition temperature range depending on cable quality Important installation notes Note on strain relief Protect the connectors by suitable measures from mechanical loads, e.g. by the usage of cable ties. Note on bending radius Attention: Observe the permissible bending radii when laying cables, as the IP protection class can be endangered by excessive bending forces. Conformity Product standard DIN EN 61076-2-101 (M12) Installation Cable Cable identification 803 Jacket Color violet Type of Certificate cURus Amount stranding 1 Stranding 2 wires twisted Amount stranding (type 2) 2 Stranded joints twisted Cable shielding (type) copper braid, tinned Cable shielding (coverag	Coating locking	Nickeled
Locking material Zinc die-casting Material screw connection Zinc die-casting Mechanical data Mounting data Mounting method inserted, screwed, Shaking protection Environmental characteristics Climatic Operating temperature min25 °C Operating temperature max85 °C Additional condition temperature range depending on cable quality Important installation notes Note on strain relief Protect the connectors by suitable measures from mechanical loads, e.g. by the usage of cable ties. Attention: Observe the permissible bending radii when laying cables, as the IP protection class can be endangered by excessive bending forces. Conformity Product standard DIN En 61076-2-101 (M12) Installation Cable Cable identification 803 Jacket Color violet Type of Certificate cURus Amount stranding 1 Stranding 2 wires twisted Amount stranding (type 2) 1 Stranding (type 2) 2 2 Stranded joints twisted Cable shielding (type) copper braid, tinned Cable shielding (coverage) 65 % Banding Foil Drain wire (cross-section) 22 AWG wire arrangement (white, blue), (black, red)	Coating of fitting	nickel plated
Material screw connection Zinc die-casting Mechanical data Mounting data Mounting method inserted, screwed, Shaking protection Environmental characteristics Climatic Operating temperature min25 °C Operating temperature max. 85 °C Additional condition temperature range depending on cable quality Important installation notes Note on strain relief Protect the connectors by suitable measures from mechanical loads, e.g. by the usage of cable ties. Note on bending radius Attention: Observe the permissible bending radii when laying cables, as the IP protection class can be endangered by excessive bending forces. Conformity Product standard DIN EN 61076-2-101 (M12) Installation Cable Cable identification 803 Jacket Color violet Type of Certificate cURus Amount stranding 1 Stranding 2 wires twisted Amount stranding (type 2) 1 Stranding (type 2) 2 Stranded joints twisted Cable shielding (coverage) 65 % Banding Foll Drain wire (cross-section) 22 AWG wire arrangement (white, blue), (black, red)	Material gasket	FKM
Mounting method inserted, screwed, Shaking protection Environmental characteristics Climatic Operating temperature min25 °C Operating temperature max. 85 °C Additional condition temperature range depending on cable quality Important installation notes Note on strain relief Protect the connectors by suitable measures from mechanical loads, e.g. by the usage of cable ties. Attention: Observe the permissible bending radii when laying cables, as the IP protection class can be endangered by excessive bending forces. Conformity Product standard DIN EN 61076-2-101 (M12) Installation Cable Cable identification 803 Jacket Color violet Type of Certificate cURus Amount stranding 1 Stranding 2 wires twisted Amount stranding (type 2) 1 Stranding (type 2) 2 2 Stranded joints twisted Cable shielding (type) copper braid, tinned Cable shielding (coverage) 65 % Banding Foil Drain wire (cross-section) 22 AWG wire arrangement (white, blue), (black, red)		•
Mounting method inserted, screwed, Shaking protection Environmental characteristics Climatic Operating temperature min25 °C Operating temperature max. 85 °C Additional condition temperature range depending on cable quality Important installation notes Note on strain relief Protect the connectors by suitable measures from mechanical loads, e.g. by the usage of cable ties. Attention: Observe the permissible bending radii when laying cables, as the IP protection class can be endangered by excessive bending forces. Conformity Product standard DIN EN 61076-2-101 (M12) Installation Cable Cable identification 803 Jacket Color violet Type of Certificate cURus Amount stranding 1 Stranding 2 wires twisted Amount stranding (type 2) 1 Stranding (type 2) 2 Stranded joints twisted Cable shielding (type) copper braid, tinned Cable shielding (coverage) 65 % Banding Foil Drain wire (cross-section) 22 AWG wire arrangement (white, blue), (black, red)	Material screw connection	Zinc die-casting
Environmental characteristics Climatic Operating temperature min. Operating temperature max. Additional condition temperature range depending on cable quality Important installation notes Note on strain relief Protect the connectors by suitable measures from mechanical loads, e.g. by the usage of cable ties. Attention: Observe the permissible bending radii when laying cables, as the IP protection class can be endangered by excessive bending forces. Conformity Product standard DIN EN 61076-2-101 (M12) Installation Cable Cable identification 803 Jacket Color violet Type of Certificate cURus Amount stranding 1 Stranding 2 wires twisted Amount stranding (type 2) 1 Stranding (type 2) 2 2 Stranded joints twisted Cable shielding (type) copper braid, tinned Cable shielding (coverage) 65 % Banding Foil Drain wire (cross-section) 22 AWG wire arrangement (white, blue), (black, red)	Mechanical data Mounting data	
Operating temperature min. Operating temperature max. Additional condition temperature range depending on cable quality Important installation notes Note on strain relief Protect the connectors by suitable measures from mechanical loads, e.g. by the usage of cable ties. Attention: Observe the permissible bending radii when laying cables, as the IP protection class can be endangered by excessive bending forces. Conformity Product standard DIN EN 61076-2-101 (M12) Installation Cable Cable identification 803 Jacket Color violet Type of Certificate cURus Amount stranding 1 Stranding 2 wires twisted Amount stranding (type 2) 1 Stranding (type 2) 2 2 Stranded joints twisted Cable shielding (type) copper braid, tinned Cable shielding (coverage) 65 % Banding Foil Drain wire (cross-section) 22 AWG wire arrangement (white, blue), (black, red)	Mounting method	inserted, screwed, Shaking protection
Operating temperature max. Additional condition temperature range depending on cable quality Important installation notes Note on strain relief Protect the connectors by suitable measures from mechanical loads, e.g. by the usage of cable ties. Attention: Observe the permissible bending radii when laying cables, as the IP protection class can be endangered by excessive bending forces. Conformity Product standard DIN EN 61076-2-101 (M12) Installation Cable Cable identification 803 Jacket Color violet Type of Certificate cURus Amount stranding 1 Stranding 2 wires twisted Amount stranding (type 2) 1 Stranding (type 2) 2 Stranded joints twisted Cable shielding (type) copper braid, tinned Cable shielding (coverage) 65 % Banding Foil Drain wire (cross-section) 22 AWG wire arrangement (white, blue), (black, red)	Environmental characteristics Climatic	
Additional condition temperature range depending on cable quality Important installation notes Note on strain relief Protect the connectors by suitable measures from mechanical loads, e.g. by the usage of cable ties. Attention: Observe the permissible bending radii when laying cables, as the IP protection class can be endangered by excessive bending forces. Conformity Product standard DIN EN 61076-2-101 (M12) Installation Cable Cable identification 803 Jacket Color violet Type of Certificate cURus Amount stranding 1 Stranding 2 wires twisted Amount stranding (type 2) 1 Stranding (type 2) 2 Stranded joints twisted Cable shielding (type) copper braid, tinned Cable shielding (coverage) 65 % Banding Foil Drain wire (cross-section) 22 AWG wire arrangement (white, blue), (black, red)	Operating temperature min.	-25 °C
Important installation notes Note on strain relief Protect the connectors by suitable measures from mechanical loads, e.g. by the usage of cable ties. Attention: Observe the permissible bending radii when laying cables, as the IP protection class can be endangered by excessive bending forces. Conformity Product standard DIN EN 61076-2-101 (M12) Installation Cable Cable identification 803 Jacket Color violet Type of Certificate cURus Amount stranding 1 Stranding 2 wires twisted Amount stranding (type 2) 1 Stranding (type 2) 2 Stranded joints twisted Cable shielding (type) copper braid, tinned Cable shielding (coverage) 65 % Banding Foil Drain wire (cross-section) 22 AWG wire arrangement (white, blue), (black, red)	Operating temperature max.	85 °C
Note on strain relief Protect the connectors by suitable measures from mechanical loads, e.g. by the usage of cable ties. Attention: Observe the permissible bending radii when laying cables, as the IP protection class can be endangered by excessive bending forces. Conformity Product standard DIN EN 61076-2-101 (M12) Installation Cable Cable identification 803 Jacket Color violet Type of Certificate cURus Amount stranding 1 Stranding 2 wires twisted Amount stranding (type 2) 1 Stranding (type 2) 2 Stranded joints twisted Cable shielding (type) copper braid, tinned Cable shielding (coverage) 65 % Banding Foil Drain wire (cross-section) 22 AWG wire arrangement (white, blue), (black, red)	Additional condition temperature range	depending on cable quality
Attention: Observe the permissible bending radii when laying cables, as the IP protection class can be endangered by excessive bending forces. Conformity Product standard DIN EN 61076-2-101 (M12) Installation Cable Cable identification 803 Jacket Color violet Type of Certificate cURus Amount stranding 1 Stranding 2 wires twisted Amount stranding (type 2) 1 Stranding (type 2) 2 Stranded joints twisted Cable shielding (type) copper braid, tinned Cable shielding (coverage) 65 % Banding Foil Drain wire (cross-section) 22 AWG wire arrangement (white, blue), (black, red)	Important installation notes	
Conformity Product standard DIN EN 61076-2-101 (M12) Installation Cable Cable identification 803 Jacket Color violet Type of Certificate cURus Amount stranding 1 Stranding 2 wires twisted Amount stranding (type 2) 1 Stranding (type 2) 2 Stranded joints twisted Cable shielding (type) copper braid, tinned Cable shielding (coverage) 65 % Banding Foil Drain wire (cross-section) 22 AWG wire arrangement (white, blue), (black, red)	Note on strain relief	Protect the connectors by suitable measures from mechanical loads, e.g. by the usage of cable ties.
Product standard DIN EN 61076-2-101 (M12) Installation Cable Cable identification 803 Jacket Color violet Type of Certificate cURus Amount stranding 1 Stranding 2 wires twisted Amount stranding (type 2) 1 Stranding (type 2) 2 Stranded joints twisted Cable shielding (type) copper braid, tinned Cable shielding (coverage) 65 % Banding Foil Drain wire (cross-section) 22 AWG wire arrangement (white, blue), (black, red)	Note on bending radius	
Product standard DIN EN 61076-2-101 (M12) Installation Cable Cable identification 803 Jacket Color violet Type of Certificate cURus Amount stranding 1 Stranding 2 wires twisted Amount stranding (type 2) 1 Stranding (type 2) 2 Stranded joints twisted Cable shielding (type) copper braid, tinned Cable shielding (coverage) 65 % Banding Foil Drain wire (cross-section) 22 AWG wire arrangement (white, blue), (black, red)	Conformity	
Cable identification 803 Jacket Color violet Type of Certificate cURus Amount stranding 1 Stranding 2 wires twisted Amount stranding (type 2) 1 Stranding (type 2) 2 Stranded joints twisted Cable shielding (type) copper braid, tinned Cable shielding (coverage) 65 % Banding Foil Drain wire (cross-section) 22 AWG wire arrangement (white, blue), (black, red)		DIN EN 61076-2-101 (M12)
Cable identification 803 Jacket Color violet Type of Certificate cURus Amount stranding 1 Stranding 2 wires twisted Amount stranding (type 2) 1 Stranding (type 2) 2 Stranded joints twisted Cable shielding (type) copper braid, tinned Cable shielding (coverage) 65 % Banding Foil Drain wire (cross-section) 22 AWG wire arrangement (white, blue), (black, red)		
Jacket Color violet Type of Certificate cURus Amount stranding 1 Stranding 2 wires twisted Amount stranding (type 2) 1 Stranding (type 2) 2 Stranded joints twisted Cable shielding (type) copper braid, tinned Cable shielding (coverage) 65 % Banding Foil Drain wire (cross-section) 22 AWG wire arrangement (white, blue), (black, red)		000
Type of Certificate cURus Amount stranding 1 Stranding 2 wires twisted Amount stranding (type 2) 1 Stranding (type 2) 2 Stranded joints twisted Cable shielding (type) copper braid, tinned Cable shielding (coverage) 65 % Banding Foil Drain wire (cross-section) 22 AWG wire arrangement (white, blue), (black, red)		
Amount stranding 1 Stranding 2 wires twisted Amount stranding (type 2) 1 Stranding (type 2) 2 Stranded joints twisted Cable shielding (type) copper braid, tinned Cable shielding (coverage) 65 % Banding Foil Drain wire (cross-section) 22 AWG wire arrangement (white, blue), (black, red)		
Stranding 2 wires twisted Amount stranding (type 2) 1 Stranding (type 2) 2 Stranded joints twisted Cable shielding (type) copper braid, tinned Cable shielding (coverage) 65 % Banding Foil Drain wire (cross-section) 22 AWG wire arrangement (white, blue), (black, red)		
Amount stranding (type 2) 1 Stranding (type 2) 2 Stranded joints twisted Cable shielding (type) copper braid, tinned Cable shielding (coverage) 65 % Banding Foil Drain wire (cross-section) 22 AWG wire arrangement (white, blue), (black, red)		
Stranding (type 2) 2 Stranded joints twisted Cable shielding (type) Cable shielding (coverage) 65 % Banding Foil Drain wire (cross-section) 22 AWG wire arrangement (white, blue), (black, red)		
Cable shielding (type) copper braid, tinned Cable shielding (coverage) 65 % Banding Foil Drain wire (cross-section) 22 AWG wire arrangement (white, blue), (black, red)		
Cable shielding (coverage) 65 % Banding Foil Drain wire (cross-section) 22 AWG wire arrangement (white, blue), (black, red)		
Banding Foil Drain wire (cross-section) 22 AWG wire arrangement (white, blue), (black, red)		
Drain wire (cross-section) 22 AWG wire arrangement (white, blue), (black, red)		
wire arrangement (white, blue), (black, red)		
<u> </u>		
Cable weigth 63,12 g/m		
Material jacket PUR		-
Shore hardness jacket 90 ± 5 Shore A		90 ± 5 Shore A
	Freedom from ingredients (jacket)	lead-free, cadmium-free, CFC-free, halogen-free, silicone-free
	Freedom from ingredients (jacket)	lead-free, cadmium-free, CFC-free, halogen-free, silicone-free

The information in this Product-PDF has been compiled with the utmost care. Liability for the correctness completeness and topicality of the information is restricted to gross negligence. Version: 2024-05-19



stay connected

Outer-diameter (jacket)	6.9 mm
Tolerance outer diameter (sheath)	±5%
Material wire insulation	PE
Amount wires	2
Outer diameter insulation	2.1 mm
Outer diameter insulation Outer diameter tolerance core insulation	±5%
	64 ± 5 Shore D
Shore hardness wire insulation	
Ingredient freeness wire insulation	lead-free, CFC-free, halogen-free
Amount strands (wire)	19
Diameter of single wires	24 AWG
Conductor crosssection (wire)	24 AWG
Drain wire (cross-section)	22 AWG
Material conductor wire	copper stranded wire, tinned
Electrical function wire	Data
Material wire insulation (Data)	PE
Outer diameter wire insulation (Data)	1,5 mm
Tolerance outer diameter wire insulation (data)	± 53 %
Ingredient freeness wire insulation (Data)	lead-free, CFC-free, halogen-free
Amount wires (Data)	2
Amount strands wire (Data)	19
Diameter of single wires (Data)	22 AWG
Conductor crosssection wire (Data)	22 AWG
Material conductor wire (Data)	copper stranded wire, tinned
Electrical function wire (data)	Power
Traversing distance (C-track)	5 m
Nominal voltage AC max.	300 V
Current load capacity (standard)	to DIN VDE 0298-4
Current load capacity min. wire	4,5 A
Current load capacity min. Wire (Data)	6 A
Electrical function wire	Data
Electrical function wire (data)	Power
Characteristic impedance	120 Ω ± 10 % @ 1 MHz
Electrical resistance line constant wire	78 Ω/km
Electrical resistance coating wire (Data)	54 Ω/km
AC withstand voltage (wire - wire)	2 kV @ 60 s
Electric capacitance	40000 pF/km
AC withstand voltage (wire - shield)	2 kV @ 60 s
Min. operating temperature (static)	-40 °C
Max. operating temperature (fixed)	80 °C
Operating temperature min. (dynamic)	-30 °C
Operating temperature max. (dynamic)	70 °C
Flame resistance	
	UL 1581 § 1100 FT2 IEC 60332-2-2 UL 1581 § 1090
chemical resistance	Good, application-related testing
Gasoline resistance	Good, application-related testing
Oil resistance	DIN EN 60811-404 Good, application-related testing
Bending radius (installation)	x Outer diameter
Bending radius (fixed)	6 x Outer diameter
Bending radius (dynamic)	10 x Outer diameter
Travel speed (C-track)	1 Mio.
No. of torsion cycles	2 Mio.
Torsion stress	± 30 °/m
Torsion speed	35 cycles/min