

M12 male 0° / M12 female 90° A-cod. LED

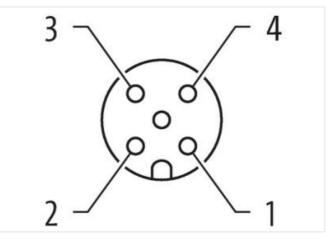
PUR 4x0.75 gy UL/CSA 2m

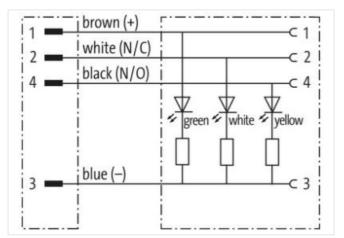
Male straight – female 90° M12 – M12, 4-pole 3× LED (PNP), (NPN) on request Art-No. 7005 - M12 Lite - (plastic hexagonal screw) on request Plastic housings with good resistance against chemicals and oils. The resistance to aggressive media should be individually tested for your application. Further details on request. Further cable lengths on request.

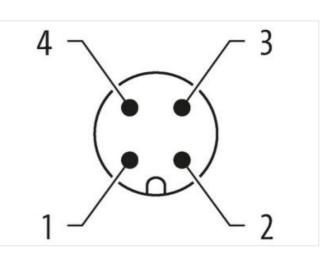
Link to Product

Illustration










The information in this Product-PDF has been compiled with the utmost care. Liability for the correctness completeness and topicality of the information is restricted to gross negligence. Version: 2024-05-18





Product may differ from Image



Cable length	2 m
Side 1	
Tightening torque	0,6 Nm
Mounting method	inserted, screwed
Family construction form	M12
Thread	M12 x 1
suitable for corrugated tube (internal Ø)	10 mm
Material	PUR
Width across flats	SW13
Degree of protection (EN IEC 60529)	IP65, IP66K, IP67
Side 2	
Tightening torque	0,6 Nm
Mounting method	inserted, screwed
Family construction form	M12
Thread	M12 x 1
suitable for corrugated tube (internal \emptyset)	10 mm
Material	PUR
Width across flats	SW13
Degree of protection (EN IEC 60529)	IP65, IP66K, IP67
Commercial data	
ECLASS-6.0	27279218
ECLASS-6.1	27279218
ECLASS-7.0	27279218
ECLASS-8.0	27279218
ECLASS-9.0	27060311
ECLASS-10.1	27060311
ECLASS-11.1	27060311
ECLASS-12.0	27060311
ETIM-5.0	EC001855
customs tariff number	85444290
GTIN	4048879289177
Packaging unit	1
Electrical data Supply	

The information in this Product-PDF has been compiled with the utmost care. Liability for the correctness completeness and topicality of the information is restricted to gross negligence. Version: 2024-05-18



Operating voltage DC	24 V
Operating voltage DC min.	18 V
Operating voltage DC max.	30 V
Operating voltage DC max. (UL-listed)	30 V
Current operating per contact max.	4 A
Diagnostics	
Status indication LED	green, white, yellow
Installation Connection	
Mounting set	M12 x 1
-	1012 & 1
Device protection Electrical	
Additional condition protection degree	inserted, screwed
Rated surge voltage	0,8 kV
Material group (IEC 60664-1)	
Mechanical data Material data	
Coating locking	Nickeled
Coating of fitting	nickel plated
_ocking material	Zinc die-casting
Material screw connection	Zinc die-casting
Mechanical data Mounting data	
Nounting method	inserted, screwed, Shaking protection
Environmental characteristics Climatic	
· ·	
Operating temperature min.	-25 °C
Operating temperature max.	85 °C
Additional condition temperature range	depending on cable quality
Important installation notes	
Note on strain relief	Protect the connectors by suitable measures from mechanical loads, e.g. by the usage of cable ties.
Note on bending radius	Attention: Observe the permissible bending radii when laying cables, as the IP protection class can be endangered by excessive bending forces.
Conformity	
Product standard	DIN EN 61076-2-101 (M12)
Installation Cable	
Cable identification	862
Cable identification	3
Cable identification Cable Type Iacket Color	3 gray
Cable identification Cable Type lacket Color Type of Certificate	3 gray cURus
Cable identification Cable Type Jacket Color Type of Certificate Amount stranding	3 gray cURus 1
Cable identification Cable Type lacket Color Type of Certificate Amount stranding Stranding	3 gray cURus 1 4 wires twisted
Cable identification Cable Type lacket Color Type of Certificate Amount stranding Stranding vire arrangement	3 gray cURus 1 4 wires twisted brown, black, blue, white
Cable identification Cable Type Jacket Color Type of Certificate Amount stranding Stranding vire arrangement Cable weigth	3 gray cURus 1 4 wires twisted brown, black, blue, white 67,1 g/m
Cable identification Cable Type lacket Color Type of Certificate Amount stranding Stranding vire arrangement Cable weigth Material jacket	3 gray cURus 1 4 wires twisted brown, black, blue, white 67,1 g/m PUR
Cable identification Cable Type lacket Color Type of Certificate Amount stranding Stranding vire arrangement Cable weigth Material jacket Shore hardness jacket	3 gray cURus 1 4 wires twisted brown, black, blue, white 67,1 g/m PUR 90 ± 5 Shore A
Cable identification Cable Type lacket Color Type of Certificate Amount stranding Stranding vire arrangement Cable weigth Material jacket Shore hardness jacket Freedom from ingredients (jacket)	3 gray cURus 1 4 wires twisted brown, black, blue, white 67,1 g/m PUR 90 ± 5 Shore A lead-free, cadmium-free, CFC-free, halogen-free, silicone-free
Cable identification Cable Type Jacket Color Type of Certificate Amount stranding Stranding vire arrangement Cable weigth Material jacket Shore hardness jacket Freedom from ingredients (jacket) Duter-diameter (jacket)	3 gray cURus 1 4 wires twisted brown, black, blue, white 67,1 g/m PUR 90 ± 5 Shore A lead-free, cadmium-free, CFC-free, halogen-free, silicone-free 6,5 mm
Cable identification Cable Type Lacket Color Type of Certificate Amount stranding Stranding vire arrangement Cable weigth Material jacket Shore hardness jacket Treedom from ingredients (jacket) Duter-diameter (jacket) Tolerance outer diameter (sheath)	3 gray cURus 1 4 wires twisted brown, black, blue, white 67,1 g/m PUR 90 ± 5 Shore A lead-free, cadmium-free, CFC-free, halogen-free, silicone-free 6,5 mm ± 5 %
Cable identification Cable Type Jacket Color Type of Certificate Amount stranding Stranding wire arrangement Cable weigth Material jacket Shore hardness jacket Freedom from ingredients (jacket) Duter-diameter (jacket) Tolerance outer diameter (sheath) Material wire insulation	3 gray cURus 1 4 wires twisted brown, black, blue, white 67,1 g/m PUR 90 ± 5 Shore A lead-free, cadmium-free, CFC-free, halogen-free, silicone-free 6,5 mm ± 5 % PP
Cable Type Jacket Color Type of Certificate Amount stranding Stranding wire arrangement Cable weigth Material jacket Shore hardness jacket Freedom from ingredients (jacket) Duter-diameter (jacket) Tolerance outer diameter (sheath) Material wire insulation Amount wires	3 gray cURus 1 4 wires twisted brown, black, blue, white 67,1 g/m PUR 90 ± 5 Shore A lead-free, cadmium-free, CFC-free, halogen-free, silicone-free 6,5 mm ± 5 % PP 4
Cable identification Cable Type Jacket Color Type of Certificate Amount stranding Stranding wire arrangement Cable weigth Material jacket Shore hardness jacket Freedom from ingredients (jacket) Outer-diameter (jacket) Tolerance outer diameter (sheath) Material wire insulation Amount wires Outer diameter insulation	3 gray cURus 1 4 wires twisted brown, black, blue, white 67,1 g/m PUR 90 ± 5 Shore A lead-free, cadmium-free, CFC-free, halogen-free, silicone-free 6,5 mm ± 5 % PP 4 1,85 mm
Cable identification Cable Type Jacket Color Type of Certificate Amount stranding Stranding wire arrangement Cable weigth Material jacket Shore hardness jacket Freedom from ingredients (jacket) Outer-diameter (jacket) Tolerance outer diameter (sheath) Material wire insulation Amount wires Outer diameter insulation Outer diameter tolerance core insulation	3 gray cURus 1 4 wires twisted brown, black, blue, white 67,1 g/m PUR 90 ± 5 Shore A lead-free, cadmium-free, CFC-free, halogen-free, silicone-free 6,5 mm ± 5 % PP 4 1,85 mm ± 5 %
Cable identification Cable Type Jacket Color Type of Certificate Amount stranding Stranding wire arrangement Cable weigth Material jacket Shore hardness jacket Freedom from ingredients (jacket) Outer-diameter (jacket) Tolerance outer diameter (sheath) Material wire insulation Amount wires Outer diameter insulation	3 gray cURus 1 4 wires twisted brown, black, blue, white 67,1 g/m PUR 90 ± 5 Shore A lead-free, cadmium-free, CFC-free, halogen-free, silicone-free 6,5 mm ± 5 % PP 4 1,85 mm

The information in this Product-PDF has been compiled with the utmost care. Liability for the correctness completeness and topicality of the information is restricted to gross negligence. Version: 2024-05-18



Diameter of single wires	0,15 mm
Conductor crosssection (wire)	0,75 mm ²
Material conductor wire	Stranded copper wire, bare
Conductor type (wire)	strand class 6
Traversing distance (C-track)	10 m @ 25 °C horizontal
Nominal voltage AC max.	300 V
Current load capacity (standard)	to DIN VDE 0298-4
Current load capacity min. wire	9,6 A
Electrical resistance line constant wire	26 Ω/km @ 20 °C
AC withstand voltage (wire - wire)	2,5 kV @ 60 s
Power frequency withstand voltage (wire - jacket)	2,5 kV @ 60 s
Min. operating temperature (static)	-40 °C
Max. operating temperature (fixed)	80 °C / 90 °C @ 10000 h Operation
Operating temperature min. (dynamic)	-25 °C
Operating temperature max. (dynamic)	80 °C / 90 °C @ 10000 h Operation
Flame resistance	UL 1581 § 1100 FT2 IEC 60332-2-2 UL 1581 § 1090
chemical resistance	Good, application-related testing
Gasoline resistance	Good, application-related testing
Oil resistance	Good, application-related testing DIN EN 60811-404
Bending radius (fixed)	5 x Outer diameter
Bending radius (dynamic)	10 x Outer diameter
Travel speed (C-track)	10 Mio. @ 25 °C
No. of torsion cycles	2 Mio.
Torsion stress	± 180 °/m
Torsion speed	35 cycles/min

The information in this Product-PDF has been compiled with the utmost care. Liability for the correctness completeness and topicality of the information is restricted to gross negligence. Version: 2024-05-18