

M12 male 0° / M12 female 90° A-cod. LED

PVC 4x0.34 ye UL/CSA 0.6m

Male straight – female 90° M12 – M12, 4-pole 3× LED (PNP), (NPN) on request


Art-No. 7005 - M12 Lite - (plastic hexagonal screw) on request

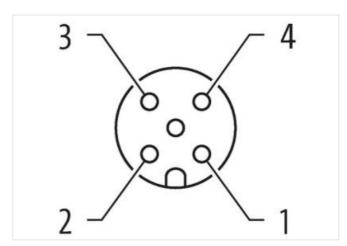
Plastic housings with good resistance against chemicals and oils.

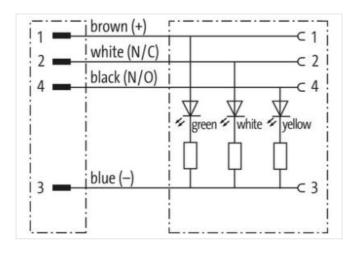
The resistance to aggressive media should be individually tested for your application. Further details on request. Further cable lengths on request.

Link to Product

Illustration



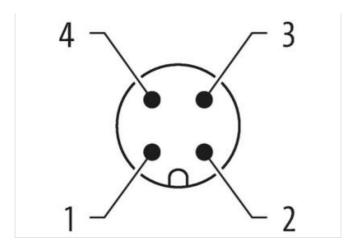


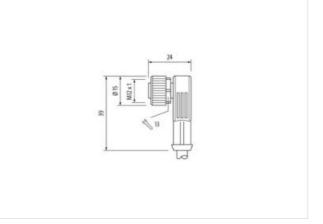






stay connected





Product may differ from Image











Cable length	0,6 m
Side 1	
Tightening torque	0,6 Nm
Mounting method	inserted, screwed
Family construction form	M12
Thread	M12 x 1
suitable for corrugated tube (internal Ø)	10 mm
Material	PUR
Width across flats	SW13
Degree of protection (EN IEC 60529)	IP65, IP66K, IP67
Side 2	
Tightening torque	0,6 Nm
Mounting method	inserted, screwed
Family construction form	M12
Thread	M12 x 1
suitable for corrugated tube (internal Ø)	10 mm
Material	PUR
Width across flats	SW13
Degree of protection (EN IEC 60529)	IP65, IP66K, IP67
Commercial data	
ECLASS-6.0	27279218
ECLASS-7.0	27279218
ECLASS-8.0	27279218
ECLASS-9.0	27060311
ECLASS-10.1	27060311
ECLASS-11.1	27060311
ECLASS-12.0	27060311
ETIM-5.0	EC001855
customs tariff number	85444290
GTIN	4048879170451
Packaging unit	1
Electrical data Supply	



stay connected

Corating voltage DC min. 18 V Operating voltage DC max. (U1-listed) 30 V Operating voltage DC max. (U1-listed) 30 V Operating voltage DC max. (U1-listed) 30 V Ourroot operating per contact max. 4 A Diagnostics State indication LED green, white, yellow Installation Connection Mounting set M12 x 1 Desirica protection Electrical Additional condition protection degree insented, sorewed Pollution Degree 3 3 Reflect surge voltage 0, 8 kV Material group (EC 60664-1) I Lechanical dots Material data Coating forking not insented and insented sorewed insented, sorewed Coating forking in Material data Coating locking in Material data Coating forking in Materi	Operating voltage DC	24 V
Operating voltage DC max. So V Operating voltage DC max. (UL-intent) So V Operating voltage DC max. (UL-intent) So V Diagnostics Status indication LED green, white, yellow Installation [Connection Mounting set M12 x 1 Device protection Electrical Additional condition protection degree insurance in such set of the set o		
Operating voltage DC max. (United) 30 V Ourrent operating per contact max. 4 A Diagnostics Status indication LED green, white, yellow Installation Connection M12 x 1 Device protection Electrical Additional condition protection degree M2 x 1 Pollution Degree 3 s Rated surge voltage 0,8 kV Material proxip (IEC 56864-1) 1 Michanizat data Material data Cesting ploking Michanizat data Material data Cesting ploking Coating ploking Nickeled Michanizated data Material Straight Zinc die casting Mustrial server connection Zinc die casting Material provincities (Plimatic Zinc die casting Mounting method Inserted, sortweet, Shaking protection Environmental characterialies Climatic Zinc die casting		
Current operating per contact max. Diagnostics Status indication LED green, white, yellow Installation Connection Mounting set MI2 x 1 Additional condition protection degree inserted, screwed Pollution Degree 3 Rated surge voltage 0,8 kV Material group (EC 698641) I Mechanical data Material data Mechanical data Material data Mechanical data Material data Zinc die cashing Mechanical data Material data Zinc die cashing Mechanical data Mounting data d		
Disposatios Status inclication LED green, white, yellow Installation Connection Installation Connection Mounting set M12 x 1 Device protection Electrical Additional condition protection degree 3 Pollution Degree 3 Rated sugs voltage 0.8 kW Meterial group (EC 60664+1) 1 Mechanical data Material data Nickuled Coating tooking Nickuled Coating tooking Nickuled Locking material Zinc discussing Material scow connection Zinc discussing Mechanical data Munting data Installation Mechanical data Munting data Environmental characteristics Climatic Vincolation Mechanical data Munting data Environmental characteristics Climatic Propertion Limparature man. 25 °C Operating temperature max. 35 °C Additional condition temperature range depending on cable quality Mote on strain relief Protect the connectors by suitable measures from mechanical loads, e.g. by the usage of cable ties. Note on strain relief Protect the connectors by suitable measures from mechanical loads, e.g. by th		
Status indication LED green, white, yellow Installation Connection Mounting set M12 x 1 Device protection Electrical Additional condition protection degree inserted, screwed Pollution Degree 3 Rated surge voltage 0,8 kW Material group (IEC 600641) I Mechanical data Material data Coating looking Nickeled Capital of Itting Locking material inckel plated Locking material Zinc de-easting Material Screw connection Zinc de-easting Material Screw connection Zinc de-easting Material Material Material Screw connection Zinc de-easting Material Material Material Material Screw connection Zinc de-easting Material Material Material Material Material Material Material Screw connection Zinc de-easting Material	Current operating per contact max.	4 A
Installation Connection Mounting set Motiva M12 x 1 Additional condition protection degree inserted, screwed Pollution Degree 3 Rated surge vottage 0.8 kV Material group IEC 6068-1) Mechanical data Material data Coating bothing material Material data Coating bothing Mickaled Mounting method Mickaled Coating bothing method Mickaled Coating bothing method Mickaled Mickaled Coating bothing method Mickaled Mickal	Diagnostics	
Mounting set M12 x 1 Device protection Electrical Additional condition protection degree inserted, screwed Pollution Degree 3 Rated surge voltage 0,8 kV Material group (IEC 80684+1) International Code Inter	Status indication LED	green, white, yellow
Device protection Electrical Additional condition protection degree inserted, screwed	Installation Connection	
Additional condition protection degree inserted, screwed Poliution Degree 3 Rated surge vortage 0,8 kV Material group (IEG 60664-1) 1 Mechanical data Material data Coasing focking nickel plated Coasing fotking nickel plated Coasing material Coasing fotking nickel plated Coasing material Coasing fotking nickel plated Coasing material Coasing material Nounting data Mounting method inserted, screwed, Shaking protection Environmental characteristics Citratic Coperating temperature min. 25° C Operating temperature min. 45° C Operating temperature max. 85° C Additional condition temperature range Important installation notes Note on strain relief Protect the connectors by suitable measures from mechanical loads, e.g. by the usage of cable ties. Note on bending radius Attention: Observe the permissible bending radii when laying cables, as the IP protection class can be endangered by excessive bending forces. Conformity Product standard Dil En 61076-2-101 (M12) Installation Cable Cable identification O14 Cable Type 1 Jackat Color yellow Type of Certificate cURus Amount stranding 1 Stranding 4 Avives twisted Wire arrangement brown, black, blue, white Cable weight 40,7 gm Affected 15° S Shore A Freedom from ingredents (gacket) 5 m Tolerance outer diameter (sheath) 1.5 % Material jacket 1.25 m Colur diameter insulation 45 t Shore D Shore hardness lacket 1.25 m Colur diameter insulation 45 t Shore D	Mounting set	M12 x 1
Pollution Degree 3 Rated surge voitage 0.8 kV Material group (E 60684-1) 1 Mechanical data Material data I Coating of fitting nickel plated Locking material Zinc die-casting Material screw connection Zinc die-casting Mounting method inserted, screwed, Shaking protection Environmental characteristics Climatic Operating temperature min. -25 °C Operating temperature max. 85 °C Additional condition temperature range depending on cable quality Important installation notes Note on strain relief Protect the connectors by suitable measures from mechanical loads, e.g. by the usage of cable ities. Note on bending radius Attentions: Observe the permissible bending radii when laying cables, as the IP protection class can be endangered by excessive bending forces. Conformity Product standard Din En 61076-2-101 (M12) Installation Cable Diale (Cable Type) 1 Cable identification 014 1 Cable identification 014 1 Cable weight 40.7 gim 1	Device protection Electrical	
Pollution Degree 3 Rated surge voitage 0.8 kV Material group (E 60684-1) 1 Mechanical data Material data I Coating of fitting nickel plated Locking material Zinc die-casting Material screw connection Zinc die-casting Mounting method inserted, screwed, Shaking protection Environmental characteristics Climatic Operating temperature min. -25 °C Operating temperature max. 85 °C Additional condition temperature range depending on cable quality Important installation notes Note on strain relief Protect the connectors by suitable measures from mechanical loads, e.g. by the usage of cable ities. Note on bending radius Attentions: Observe the permissible bending radii when laying cables, as the IP protection class can be endangered by excessive bending forces. Conformity Product standard Din En 61076-2-101 (M12) Installation Cable Diale (Cable Type) 1 Cable identification 014 1 Cable identification 014 1 Cable weight 40.7 gim 1	Additional condition protection degree	inserted, screwed
Material group (IEC 60664-1) I Mochanical data (Material data) Nickeled Coating locking nickel plated Locking material Zinc die-casting Material screw connection Zinc die-casting Mechanical data (Mounting data) Mechanical data (Mounting data) Mounting method inserted, screwed, Shaking protection Environmental characteristics Climatic Coperating temperature min. -25 °C Operating temperature man. 85 °C Additional condition temperature range depending on cable quality Important installation notes Protect the connectors by suitable measures from mechanical loads, e.g. by the usage of cable tises. Note on strain reisef Protect the connectors by suitable measures from mechanical loads, e.g. by the usage of cable tises. Note on bending radius Attention: Observe the permissible bending radii when laying cables, as the IP protection class can be endangered by excessive bending forces. Conformity Product standard DIN EN 61076-2-101 (M12) Installation Cable 1 Cable inflication 014 Cable inflication 014 Cable inflication 014 Ca	· · · · · · · · · · · · · · · · · · ·	· · · · · · · · · · · · · · · · · · ·
Material group (IEC 60664-1) I Mochanical data (Material data) Nickeled Coating locking nickel plated Locking material Zinc die-casting Material screw connection Zinc die-casting Mechanical data (Mounting data) Mechanical data (Mounting data) Mounting method inserted, screwed, Shaking protection Environmental characteristics Climatic Coperating temperature min. -25 °C Operating temperature man. 85 °C Additional condition temperature range depending on cable quality Important installation notes Protect the connectors by suitable measures from mechanical loads, e.g. by the usage of cable tises. Note on strain reisef Protect the connectors by suitable measures from mechanical loads, e.g. by the usage of cable tises. Note on bending radius Attention: Observe the permissible bending radii when laying cables, as the IP protection class can be endangered by excessive bending forces. Conformity Product standard DIN EN 61076-2-101 (M12) Installation Cable 1 Cable inflication 014 Cable inflication 014 Cable inflication 014 Ca	=	0,8 kV
Coating locking Nickeled Coating of fitting nickel plated Locking material Zinc die-casting Material screw connection Zinc die-casting Mechanical data Mounting data Mounting method Environmental characteristics Climatic Inserted, screwed, Shaking protection Environmental characteristics Climatic Co-perating temperature min. -25 °C Operating temperature man. 85 °C Additional condition temperature range depending on cable quality Important installation notes Protect the connectors by suitable measures from mechanical loads, e.g. by the usage of cable ties. Note on strain relief Protect the connectors by suitable measures from mechanical loads, e.g. by the usage of cable ties. Note on strain relief Protect the connectors by suitable measures from mechanical loads, e.g. by the usage of cable ties. Note on bending radius Attention: Observe the permissible bending radii when laying cables, as the IP protection class can be endangered by excessive bending forces. Conformity Product sandard Installation Cable Attention: Observe the permissible bending radii when laying cables, as the IP protection class can be endangered by excessive bending forces. Cable identification Cable <		
Coating locking Nickeled Coating of fitting nickel plated Locking material Zinc die-casting Material screw connection Zinc die-casting Mechanical data Mounting data Mounting method Environmental characteristics Climatic Inserted, screwed, Shaking protection Environmental characteristics Climatic Co-perating temperature min. -25 °C Operating temperature man. 85 °C Additional condition temperature range depending on cable quality Important installation notes Protect the connectors by suitable measures from mechanical loads, e.g. by the usage of cable ties. Note on strain relief Protect the connectors by suitable measures from mechanical loads, e.g. by the usage of cable ties. Note on strain relief Protect the connectors by suitable measures from mechanical loads, e.g. by the usage of cable ties. Note on bending radius Attention: Observe the permissible bending radii when laying cables, as the IP protection class can be endangered by excessive bending forces. Conformity Product sandard Installation Cable Attention: Observe the permissible bending radii when laying cables, as the IP protection class can be endangered by excessive bending forces. Cable identification Cable <	Mechanical data Material data	
Coating of fitting nickel plated Locking material Zinc die-casting Material screw connection Zinc die-casting Mechanical datal Mounting data Inserted, screwed, Shaking protection Environmental characteristics Climatic Coperating temperature min. 25 °C Operating temperature max. 85 °C Additional condition temperature max. 85 °C Additional condition temperature max. 65 °C Additional condition temperature max. 70 °C Additional condition temperature max. 85 °C Additional conditions temperature max. Attention: Observe the permissible bending radii when laying cables, as the IP protection class can be a changered by excessive bending forces. Conformity 1 Installation Cable 1 Cable identification Cable 1	·	Nickeled
Locking material Zinc die-casting Material screw connection Zinc die-casting Mechanical data Mounting data Mounting method inserted, screwed, Shaking protection Environmental characteristics Climatic Climatic Operating temperature min. -25 °C Operating temperature max. 85 °C Additional condition temperature range depending notes the connectors by suitable measures from mechanical loads, e.g. by the usage of cable ties. Note on stain relief Protect the connectors by suitable measures from mechanical loads, e.g. by the usage of cable ties. Note on bending radius Attention: Observe the permissible bending radii when laying cables, as the IP protection class can be endangered by excessive bending forces. Conformity Product standard DIN EN 61076-2-101 (M12) Installation Cable DIN EN 61076-2-101 (M12) Installation Cable Cable dentification 014 Cable Type 1 Jacket Color yellow Type of Certificate cuBrace cuBrace Amount stranding 1 strain (market) strain (market) Wire air arrangement brown, black, blue, white strain (market		
Material screw connection Zinc die-casting Mechanical data Mounting method inserted, screwed, Shaking protection Environmental characteristics Climatio Coperating temperature min. -25 °C Operating temperature max. 85 °C Additional condition temperature range depending on cable quality Important installation notes Protect the connectors by suitable measures from mechanical loads, e.g. by the usage of cable ties. Note on strain relief Protect the connectors by suitable measures from mechanical loads, e.g. by the usage of cable ties. Note on bending radius Attention: Observe the permissible bending radii when laying cables, as the IP protection class can be endangered by excessive bending forces. Product standard DIN EN 61076-2-101 (M12) Installation Cable Units allation Cable Cable identification 014 Cable identification 014 Cable graph 1 Jacket Color yellow Type of Certificate culRius Amount stranding 1 Stranding 4 wires twisted wire arrangement brown, black, blue, white Cable weight 40.7 g/m </td <td></td> <td>·</td>		·
Mounting method inserted, screwed, Shaking protection Environmental characteristics Climatic Operating temperature min. 25 °C Operating temperature max. 85 °C Additional condition temperature range depending on cable quality Important installation notes Note on strain relief Protect the connectors by suitable measures from mechanical loads, e.g. by the usage of cable ties. Note on bending radius Attention: Observe the permissible bending radii when laying cables, as the IP protection class can be endangered by excessive bending forces. Conformity Product standard DIN EN 61076-2-101 (M12) Installation Cable Cable identification O14 Jacket Color yellow Type of Certificate cURus Amount stranding 1 Stranding 4 wires twisted wire arrangement brown, black, blue, white Cable weigth 40,7 g/m Material jacket PVC Shore hardness jacket 85 ± 5 Shore A Freedom from ingredients (jacket) lead-free, cadmium-free, CFC-free, silicone-free Outer-diameter (jacket) 5 mm Tolevance outer diameter (seath)		
Mounting method inserted, screwed, Shaking protection Environmental characteristics Climatic Operating temperature min.		Zino die-basting
Environmental characteristics Climatic Operating temperature min. -25 °C Operating temperature max. 85 °C Additional condition temperature range depending on cable quality depending on strain relief Note on strain relief Protect the connectors by suitable measures from mechanical loads, e.g. by the usage of cable ties. Attention: Observe the permissible bending radii when laying cables, as the IP protection class can be endangered by excessive bending forces. Contomity Product standard DIN EN 61076-2-101 (M12) Installation Cable Cable identification 014 Cable Type 1 Jacket Color yellow Type of Certificate cURus Amount stranding 1 Stranding 4 wires twisted wire arrangement brown, black, blue, white Cable weight 40,7 g/m Attention, black, blue, white Cable weight 40,7 g/m Attention ingredients (facket) 5 mm Tolerance outer diameter (sheath) ± 5 % Material wire insulation PVC Amount wires 4 Outer diameter insulation 1,25 mm Outer diameter tolerance core insulation ± 5 % Shore hardness wire insulation 45 ± 5 Shore D		inserted covering Challing protection
Operating temperature min. -25 °C Operating temperature max. 85 °C Additional condition temperature may. Important installation notes Note on strain relief Protect the connectors by suitable measures from mechanical loads, e.g. by the usage of cable ties. Note on bending radius Attention: Observe the permissible bending radii when laying cables, as the IP protection class can be endangered by excessive bending forces. Conformity Product standard DIN EN 61076-2-101 (M12) Installation Cable Cable identification O14 Cable Type 1 1 Jacket Color yellow Type of Certificate CURus Amount stranding 1 Stranding 4 wires twisted wire arrangement brown, black, blue, white Cable weight 40,7 g/m Material jacket PVC Shore hardness jacket S mm Tolerance outer diameter (sheath) 25 % Material wire insulation PVC Amount wires Amount color insulation PVC Amount wires 4 Cuter diameter insulation PVC Amount wires Authorise wise insulation 45 ± 5 Shore D		inserted, screwed, Shaking protection
Operating temperature max. Additional condition temperature range depending on cable quality Important installation notes Note on strain relief Protect the connectors by suitable measures from mechanical loads, e.g. by the usage of cable ties. Note on bending radius Attention: Observe the permissible bending radii when laying cables, as the IP protection class can be endangered by excessive bending forces. Conformity Product standard DIN EN 61076-2-101 (M12) Installation Cable Cable Identification 014 Cable Type 1 Installation Very 2 Installation Very 2 Installation Very 2 Installation Very 2 Installation Very 3 Installation Very 4 Installation Very 5 Installation Very 5 Installation Very 5 Installation Very	·	
Additional condition temperature range important installation notes Note on strain relief Protect the connectors by suitable measures from mechanical loads, e.g. by the usage of cable ties. Attention: Observe the permissible bending radii when laying cables, as the IP protection class can be endangered by excessive bending forces. Conformity Product standard DIN EN 61076-2-101 (M12) Installation Cable Cable identification 014 Cable Type 1 Jacket Color yellow Type of Certificate cURus Amount stranding 1 Stranding 4 wires twisted wire arrangement brown, black, blue, white Cable weigth 40,7 g/m Material jacket PVC Shore hardness jacket Barm Tolerance outer diameter (sheath) ± 5 % Material wire insulation 1,25 mm Outer diameter insulation 1,25 mm Outer diameter insulation 1,25 mm Outer diameter insulation 45 ± 5 Shore D	· · · · · · · · · · · · · · · · · · ·	
Important installation notes Protect the connectors by suitable measures from mechanical loads, e.g. by the usage of cable ties. Note on strain relief Protect the connectors by suitable measures from mechanical loads, e.g. by the usage of cable ties. Note on bending radius Attention: Observe the permissible bending radii when laying cables, as the IP protection class can be endangered by excessive bending forces. Conformity Product standard Installation Cable Cable dentification 014 Cable Type 1 Jacket Color yellow Type of Certificate cURus Amount stranding 1 Stranding 4 wires twisted wire arrangement brown, black, blue, white Cable weigth 40,7 g/m Material jacket PVC Shore hardness jacket 85 ± 5 Shore A Freedom from ingredients (jacket) 1 sead-free, cadmium-free, CFC-free, silicone-free Outer-diameter (jacket) 5 mm Tolerance outer diameter (sheath) ± 5 % Material wire insulation 1,25 mm Outer diameter tolerance core insulation ± 5 % Shore hardness wir		
Note on strain relief Protect the connectors by suitable measures from mechanical loads, e.g. by the usage of cable ties. Attention: Observe the permissible bending radii when laying cables, as the IP protection class can be endangered by excessive bending forces. Conformity Product standard DIN EN 61076-2-101 (M12) Installation Cable Cable identification 014 Cable Type 1 Alacket Color yellow Type of Certificate cURus Amount stranding 1 Stranding 4 wires twisted wire arrangement brown, black, blue, white Cable weigth 40,7 g/m Material jacket PVC Shore hardness jacket 85 ± 5 Shore A Freedom from ingredients (jacket) lead-free, cadmium-free, CFC-free, silicone-free Outer-diameter (jacket) 5 mm Tolerance outer diameter (sheath) ± 5 % Material wire insulation PVC Amount wires 4 Outer diameter insulation 1,25 mm Outer diameter insulation 1,25 mm Outer diameter tolerance core insulation ± 5 % Shore hardness wire insulation 45 ± 5 Shore D	Additional condition temperature range	depending on cable quality
Attention: Observe the permissible bending radii when laying cables, as the IP protection class can be endangered by excessive bending forces. Conformity Product standard DIN EN 61076-2-101 (M12) Installation Cable Cable identification 014 Cable Type 1 Jacket Color yellow Type of Certificate cURus Amount stranding 1 Stranding 4 wires twisted wire arrangement brown, black, blue, white Cable weigth 40,7 g/m Material jacket PVC Shore hardness jacket 85 ± 5 Shore A Freedom from ingredients (jacket) lead-free, cadmium-free, CFC-free, silicone-free Outer-diameter (jacket) 5 mm Tolerance outer diameter (sheath) ± 5 % Material wire insulation 1,25 mm Outer diameter tolerance core insulation ± 5 % Shore hardness wire insulation 45 ± 5 Shore D	Important installation notes	
endangered by excessive bending forces. Conformity Product standard DIN EN 61076-2-101 (M12) Installation Cable Cable identification 014 Cable Type 1 Jacket Color yellow Type of Certificate cURus Amount stranding 1 Stranding 4 wires twisted wire arrangement brown, black, blue, white Cable weigth 40,7 g/m Material jacket PVC Shore hardness jacket 85 ± 5 Shore A Freedom from ingredients (jacket) lead-free, cadmium-free, CFC-free, silicone-free Outer-diameter (jacket) 5 mm Material wire insulation PVC Amount wires 4 Outer diameter insulation 1,25 mm Outer diameter tolerance core insulation ± 5 % Shore hardness wire insulation 45 ± 5 Shore D	Note on strain relief	Protect the connectors by suitable measures from mechanical loads, e.g. by the usage of cable ties.
Product standard DIN EN 61076-2-101 (M12) Installation Cable Cable identification 014 Cable Type 1 Jacket Color yellow Type of Certificate cURus Amount stranding 1 Stranding 4 wires twisted wire arrangement brown, black, blue, white Cable weigth 40,7 g/m Material jacket PVC Shore hardness jacket 85 ± 5 Shore A Freedom from ingredients (jacket) 1 lead-free, cadmium-free, CFC-free, silicone-free Outer-diameter (jacket) 5 mm Tolerance outer diameter (sheath) ± 5 % Material wire insulation PVC Amount wires 4 Outer diameter insulation 1,25 mm Outer diameter tolerance core insulation ± 5 % Shore hardness wire insulation 45 ± 5 Shore D	Note on bending radius	
Installation Cable Cable identification 014 Cable Type 1 Jacket Color yellow Type of Certificate cURus Amount stranding 1 Stranding 4 wires twisted wire arrangement brown, black, blue, white Cable weigth 40,7 g/m Material jacket PVC Shore hardness jacket 85 ± 5 Shore A Freedom from ingredients (jacket) lead-free, cadmium-free, CFC-free, silicone-free Outer-diameter (jacket) 5 mm Tolerance outer diameter (sheath) ± 5 % Material wire insulation PVC Amount wires 4 Outer diameter insulation 1,25 mm Outer diameter tolerance core insulation ± 5 % Shore hardness wire insulation 45 ± 5 Shore D	Conformity	
Cable identification 014 Cable Type 1 Jacket Color yellow Type of Certificate cURus Amount stranding 1 Stranding 4 wires twisted wire arrangement brown, black, blue, white Cable weigth 40,7 g/m Material jacket PVC Shore hardness jacket 85 ± 5 Shore A Freedom from ingredients (jacket) lead-free, cadmium-free, CFC-free, silicone-free Outer-diameter (jacket) 5 mm Tolerance outer diameter (sheath) ± 5 % Material wire insulation PVC Amount wires 4 Outer diameter insulation 1,25 mm Outer diameter tolerance core insulation ± 5 % Shore hardness wire insulation 45 ± 5 Shore D	Product standard	DIN EN 61076-2-101 (M12)
Cable identification 014 Cable Type 1 Jacket Color yellow Type of Certificate cURus Amount stranding 1 Stranding 4 wires twisted wire arrangement brown, black, blue, white Cable weigth 40,7 g/m Material jacket PVC Shore hardness jacket 85 ± 5 Shore A Freedom from ingredients (jacket) lead-free, cadmium-free, CFC-free, silicone-free Outer-diameter (jacket) 5 mm Tolerance outer diameter (sheath) ± 5 % Material wire insulation PVC Amount wires 4 Outer diameter insulation 1,25 mm Outer diameter tolerance core insulation ± 5 % Shore hardness wire insulation 45 ± 5 Shore D	Installation Cable	
Cable Type 1 Jacket Color yellow Type of Certificate cURus Amount stranding 1 Stranding 4 wires twisted wire arrangement brown, black, blue, white Cable weigth 40,7 g/m Material jacket PVC Shore hardness jacket 85 ± 5 Shore A Freedom from ingredients (jacket) lead-free, cadmium-free, CFC-free, silicone-free Outer-diameter (jacket) 5 mm Tolerance outer diameter (sheath) ± 5 % Material wire insulation PVC Amount wires 4 Outer diameter insulation 1,25 mm Outer diameter tolerance core insulation ± 5 % Shore hardness wire insulation 45 ± 5 Shore D		014
Jacket Color yellow Type of Certificate cURus Amount stranding 1 Stranding 4 wires twisted wire arrangement brown, black, blue, white Cable weigth 40,7 g/m Material jacket PVC Shore hardness jacket 85 ± 5 Shore A Freedom from ingredients (jacket) lead-free, cadmium-free, CFC-free, silicone-free Outer-diameter (jacket) 5 mm Tolerance outer diameter (sheath) ± 5 % Material wire insulation PVC Amount wires 4 Outer diameter insulation 1,25 mm Outer diameter tolerance core insulation ± 5 % Shore hardness wire insulation 45 ± 5 Shore D		
Type of Certificate cURus Amount stranding 1 Stranding 4 wires twisted wire arrangement brown, black, blue, white Cable weigth 40,7 g/m Material jacket PVC Shore hardness jacket 85 ± 5 Shore A Freedom from ingredients (jacket) lead-free, cadmium-free, CFC-free, silicone-free Outer-diameter (jacket) 5 mm Tolerance outer diameter (sheath) ± 5 % Material wire insulation PVC Amount wires 4 Outer diameter insulation 1,25 mm Outer diameter tolerance core insulation ± 5 % Shore hardness wire insulation 45 ± 5 Shore D	• • • • • • • • • • • • • • • • • • • •	yellow
Amount stranding 1 Stranding 4 wires twisted wire arrangement brown, black, blue, white Cable weigth 40,7 g/m Material jacket PVC Shore hardness jacket 85 ± 5 Shore A Freedom from ingredients (jacket) lead-free, cadmium-free, CFC-free, silicone-free Outer-diameter (jacket) 5 mm Tolerance outer diameter (sheath) ± 5 % Material wire insulation PVC Amount wires 4 Outer diameter insulation 1,25 mm Outer diameter tolerance core insulation ± 5 % Shore hardness wire insulation 45 ± 5 Shore D		•
wire arrangement brown, black, blue, white Cable weigth 40,7 g/m Material jacket PVC Shore hardness jacket 85 ± 5 Shore A Freedom from ingredients (jacket) lead-free, cadmium-free, CFC-free, silicone-free Outer-diameter (jacket) 5 mm Tolerance outer diameter (sheath) ± 5 % Material wire insulation PVC Amount wires 4 Outer diameter insulation 1,25 mm Outer diameter tolerance core insulation ± 5 % Shore hardness wire insulation 45 ± 5 Shore D		1
Cable weigth 40,7 g/m Material jacket PVC Shore hardness jacket 85 ± 5 Shore A Freedom from ingredients (jacket) lead-free, cadmium-free, CFC-free, silicone-free Outer-diameter (jacket) 5 mm Tolerance outer diameter (sheath) ± 5 % Material wire insulation PVC Amount wires 4 Outer diameter insulation 1,25 mm Outer diameter tolerance core insulation ± 5 % Shore hardness wire insulation 45 ± 5 Shore D	Stranding	4 wires twisted
Material jacketPVCShore hardness jacket 85 ± 5 Shore AFreedom from ingredients (jacket)lead-free, cadmium-free, CFC-free, silicone-freeOuter-diameter (jacket) 5 mmTolerance outer diameter (sheath) ± 5 %Material wire insulationPVCAmount wires 4 Outer diameter insulation $1,25$ mmOuter diameter tolerance core insulation ± 5 %Shore hardness wire insulation 45 ± 5 Shore D	wire arrangement	brown, black, blue, white
Shore hardness jacket 85 ± 5 Shore A Freedom from ingredients (jacket) lead-free, cadmium-free, CFC-free, silicone-free Outer-diameter (jacket) 5 mm Tolerance outer diameter (sheath) ± 5 % Material wire insulation PVC Amount wires 4 Outer diameter insulation 1,25 mm Outer diameter tolerance core insulation ± 5 % Shore hardness wire insulation 45 ± 5 Shore D	Cable weigth	40,7 g/m
Freedom from ingredients (jacket) Outer-diameter (jacket) Tolerance outer diameter (sheath) Material wire insulation PVC Amount wires 4 Outer diameter insulation 1,25 mm Outer diameter tolerance core insulation Shore hardness wire insulation 45 ± 5 Shore D	Material jacket	PVC
Outer-diameter (jacket) 5 mm Tolerance outer diameter (sheath) \pm 5 % Material wire insulation PVC Amount wires 4 Outer diameter insulation 1,25 mm Outer diameter tolerance core insulation \pm 5 % Shore hardness wire insulation 45 \pm 5 Shore D	Shore hardness jacket	85 ± 5 Shore A
Tolerance outer diameter (sheath) $\pm 5\%$ Material wire insulation PVC Amount wires 4 Outer diameter insulation 1,25 mm Outer diameter tolerance core insulation $\pm 5\%$ Shore hardness wire insulation 45 ± 5 Shore D	Freedom from ingredients (jacket)	lead-free, cadmium-free, CFC-free, silicone-free
Material wire insulation PVC Amount wires 4 Outer diameter insulation 1,25 mm Outer diameter tolerance core insulation ± 5 % Shore hardness wire insulation 45 ± 5 Shore D	Outer-diameter (jacket)	5 mm
Amount wires 4 Outer diameter insulation 1,25 mm Outer diameter tolerance core insulation ± 5 % Shore hardness wire insulation 45 ± 5 Shore D	Tolerance outer diameter (sheath)	± 5 %
Outer diameter insulation 1,25 mm Outer diameter tolerance core insulation ± 5 % Shore hardness wire insulation 45 ± 5 Shore D	Material wire insulation	PVC
Outer diameter tolerance core insulation $\pm 5 \%$ Shore hardness wire insulation 45 ± 5 Shore D	Amount wires	4
Shore hardness wire insulation 45 ± 5 Shore D	Outer diameter insulation	1,25 mm
	Outer diameter tolerance core insulation	±5%
Material properties wire insulation good machinability		45 + 5 Share D
	Shore hardness wire insulation	40 ± 0 Glide D

The information in this Product-PDF has been compiled with the utmost care. Liability for the correctness completeness and topicality of the information is restricted to gross negligence. Version: 2024-05-10



Ingredient freeness wire insulation	lead-free, cadmium-free, CFC-free, silicone-free
Amount strands (wire)	19
Diameter of single wires	0,15 mm
Conductor crosssection (wire)	0,34 mm²
Material conductor wire	Stranded copper wire, bare
Conductor type (wire)	Strand class 5
Nominal voltage AC max.	300 V
Current load capacity (standard)	to DIN VDE 0298-4
Current load capacity min. wire	4,8 A
Electrical resistance line constant wire	57 Ω/km @ 20 °C
AC withstand voltage (wire - wire)	2 kV @ 60 s
Power frequency withstand voltage (wire - jacket)	2 kV @ 60 s
Min. operating temperature (static)	-30 °C
Max. operating temperature (fixed)	80 °C
Operating temperature min. (dynamic)	-5 °C
Operating temperature max. (dynamic)	80 °C
Flame resistance	UL 1581 § 1100 FT2 UL 1581 § 1090 IEC 60332-2-2
chemical resistance	Good, application-related testing
Gasoline resistance	Good, application-related testing
Oil resistance	Good, application-related testing DIN EN 60811-404
Bending radius (fixed)	5 x Outer diameter
Bending radius (dynamic)	10 x Outer diameter