

## M12 male 0° / M12 female 0° A-cod. LED

PUR 3x0.34 gy UL/CSA+drag ch. 5m

Male straight – female straight

M12 - M12, 3-pole

LED (yellow/green)

Art-No. 7005 - M12 Lite - (plastic hexagonal screw) on request

Plastic housings with good resistance against chemicals and oils.

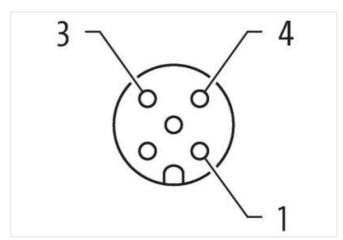
The resistance to aggressive media should be individually tested for your application. Further details on request.

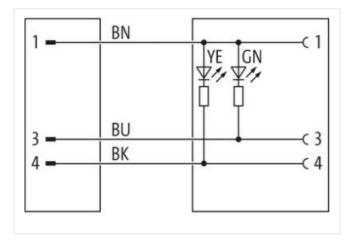
Further cable lengths on request.

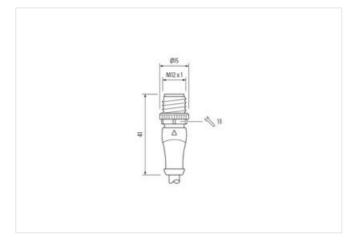
## **Link to Product**

## Illustration





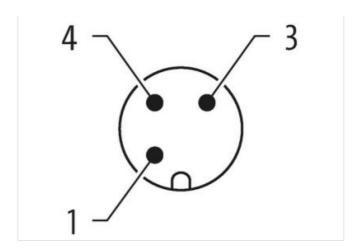






stay connected





Product may differ from Image











| Cable length   | 5 m               |
|--|-------------------|
| Side 1   |                   |
| Tightening torque                                    | 0,6 Nm            |
| Mounting method                                      | inserted, screwed |
| Coating contact                                      | gold plated       |
| Family construction form                             | M12               |
| Thread   | M12 x 1           |
| suitable for corrugated tube (internal Ø)            | 10 mm             |
| Coding   | A                 |
| Material contact                                     | Copper alloy      |
| Material   | PUR               |
| No. of poles   | 3                 |
| Width across flats                                   | SW13              |
| Degree of protection (EN IEC 60529)                  | IP65, IP66K, IP67 |
| Side 2   |                   |
| Tightening torque                                    | 0,6 Nm            |
| Mounting method                                      | inserted, screwed |
| Coating contact                                      | gold plated       |
| Family construction form                             | M12               |
| Thread   | M12 x 1           |
| suitable for corrugated tube (internal $\emptyset$ ) | 10 mm             |
| Coding   | A                 |
| Material contact                                     | Copper alloy      |
| Material   | PUR               |
| No. of poles   | 3                 |
| Width across flats                                   | SW13              |
| Commercial data                                      |                   |
| ECLASS-6.0   | 27279218          |
| ECLASS-7.0   | 27279218          |
| ECLASS-8.0   | 27279218          |
| ECLASS-9.0   | 27060311          |
| ECLASS-10.1  | 27060311          |
| ECLASS-11.1  | 27060311          |

The information in this Product-PDF has been compiled with the utmost care. Liability for the correctness completeness and topicality of the information is restricted to gross negligence. Version: 2024-04-17



stay connected

| ECLASS-12.0   | 27060311   |
|---|--|
| ETIM-5.0  | EC001855   |
| customs tariff number                                     | 85444290   |
| GTIN  | 4048879408073  |
| Packaging unit  | 1  |
| Electrical data   Supply                                  |  |
|   |  |
| Operating voltage DC                                      | 24 V   |
| Operating voltage DC min.                                 | 18 V   |
| Operating voltage DC max.                                 | 30 V   |
| Operating voltage DC max. (UL-listed)                     | 30 V   |
| Current operating per contact max.                        | 4 A  |
| Diagnostics   |  |
| Status indication LED                                     | green, yellow  |
| Installation   Connection                                 |  |
| Mounting set  | M12 x 1  |
| Device protection   Electrical                            |  |
| Additional condition protection degree                    | inserted, screwed  |
| Pollution Degree  | 3  |
| Rated surge voltage                                       | 0,8 kV   |
| Material group (IEC 60664-1)                              | U,8 KV   |
|   | '  |
| Mechanical data   Material data                           |  |
| Coating locking   | Nickeled   |
| Coating of fitting  | nickel plated  |
| Locking material  | Zinc die-casting   |
| Material screw connection                                 | Zinc die-casting   |
| Mechanical data   Mounting data                           |  |
| Mounting method   | inserted, screwed, Shaking protection                          |
| Environmental characteristics   Climatic                  |  |
| Operating temperature min.                                | -25 °C   |
| Operating temperature max.                                | 85 °C  |
| Additional condition temperature range                    | depending on cable quality                                     |
| Conformity  |  |
| ,   | DIN EN 61076-2-101 (M12)                                       |
| Product standard  | DIN EN 01070-2-101 (M12)                                       |
| Installation   Cable                                      |  |
| Cable identification                                      | 233  |
| Cable Type  | 3  |
| Jacket Color  | gray   |
| Type of Certificate                                       | cURus  |
| Amount stranding  | 1  |
| Stranding   | 3 wires twisted  |
| wire arrangement  | brown, black, blue   |
| No. of bending cycles (C-track)                           | 10 Mio. @ 25 °C  |
| Cable weigth  | 29,7 g/m   |
| Material jacket   | PUR  |
| Shore hardness jacket                                     | 90 ± 5 Shore A   |
| Freedom from ingredients (jacket)                         | lead-free, cadmium-free, CFC-free, halogen-free, silicone-free |
|   | 41 mm  |
| Outer-diameter (jacket)                                   | 4,1 mm   |
| Outer-diameter (jacket) Tolerance outer diameter (sheath) | ±5%  |
|   | · · · · · · · · · · · · · · · · · · ·                          |

The information in this Product-PDF has been compiled with the utmost care. Liability for the correctness completeness and topicality of the information is restricted to gross negligence. Version: 2024-04-17



| Outer diameter insulation                               | 1,25 mm  |
|---|--|
| Outer diameter tolerance core insulation                | ± 5 %  |
| Shore hardness wire insulation                          | 70 ± 5 Shore D   |
| Ingredient freeness wire insulation                     | lead-free, cadmium-free, CFC-free, halogen-free, silicone-free |
| Amount strands (wire)                                   | 42   |
| Diameter of single wires                                | 0,1 mm   |
| Conductor crosssection (wire)                           | 0,34 mm²   |
| Material conductor wire                                 | Stranded copper wire, bare                                     |
| Conductor type (wire)                                   | strand class 6   |
| Traversing distance (C-track)                           | 10 m @ 25 °C   horizontal                                      |
| Current load capacity (standard)                        | to DIN VDE 0298-4  |
| Current load capacity min. wire                         | 6 A  |
| Electrical resistance line constant wire                | 57 Ω/km @ 20 °C  |
| Nominal voltage power AC max.                           | 300 V  |
| Power frequency withstand voltage power (wire - jacket) | 2,5 kV @ 60 s  |
| AC withstand voltage power (wire - wire)                | 2,5 kV @ 60 s  |
| Min. operating temperature (static)                     | -40 °C   |
| Max. operating temperature (fixed)                      | 80 °C / 90 °C @ 10000 h Operation                              |
| Operating temperature min. (dynamic)                    | -25 °C   |
| Operating temperature max. (dynamic)                    | 80 °C / 90 °C @ 10000 h Operation                              |
| Flame resistance  | UL 1581 § 1090   IEC 60332-2-2   UL 1581 § 1100 FT2            |
| chemical resistance                                     | Good, application-related testing                              |
| Gasoline resistance                                     | Good, application-related testing                              |
| Oil resistance  | Good, application-related testing   DIN EN 60811-404           |
| Bending radius (fixed)                                  | 5 x Outer diameter   |
| Bending radius (dynamic)                                | 10 x Outer diameter  |
| No. of torsion cycles                                   | 2 Mio.   |
| Torsion speed   | 35 cycles/min  |
| Torsion stress  | ± 180 °/m  |