

M12 male 90° D-cod. with cable shielded

PUR 1x4xAWG22 shielded gn UL/CSA 5m

Ethernet CAT5 Male 90° M12, 4-pole D-coded shielded

Transmission properties with channel transmission up to 100 m

Further cable lengths on request.

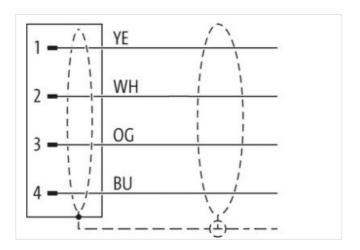
Plastic housings with good resistance against chemicals and oils.

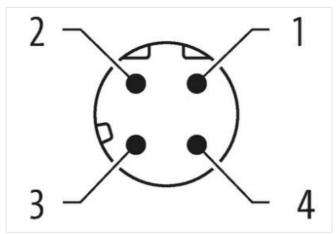
The resistance to aggressive media should be individually tested for your application. Further details on request.

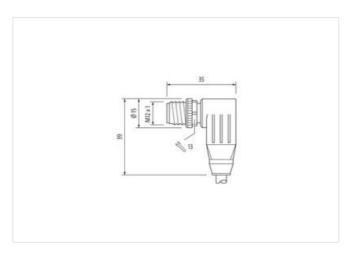
Link to Product

Illustration









Product may differ from Image











Cable length

5 m



stay connected

Mountain method Inserted, serveed	Side 1	
Part	Tightening torque	0,6 Nm
Parameter	Mounting method	inserted, screwed
Decision	Family construction form	M12
Might across files	Thread	M12 x 1
Width across flats SW13 Degree of protection (EN IEC 60529) IPSE, IP66K, IP67 Sife 2 Stripping lampt (jacket) 20 mm Commercial data ECLASS-6.1 27069907 ECLASS-6.1 27069907 ECLASS-7.0 27069907 ECLASS-9.0 27069907 ECLASS-9.1 27069907 ECLASS-1.1 27069907 ECLASS-1.1 27069907 ECLASS-1.2.1 27069907 ECLASS-1.2.2 27069007 ECLASS-1.2.3 27069007 ECLASS-1.2.4 27069007 ECLASS-1.2.1 4804879327961 Packaging unit 1 Electrical data Supply 1 Departury organization per contact max. 1,5 A Industrial communication 60 V Durrent operating per contact max. 1,5 M Industrial communication Ethernet functionality duplex Full duplex Industrial communication Ethernet functionality duplex in per contact max. 10 MB/fs Indus	Coding	
Degree of protection (EN IEC 60525)	Material	
Side 2 Commercial data ECLASS-8.0 27061801 ECLASS-6.1 27060307 ECLASS-7.0 27060307 ECLASS-9.0 27060307 ECLASS-9.0 27060307 ECLASS-11.1 27060307 ECLASS-12.0 27060307 ECLASS-12.0 27060307 ECLASS-12.0 27060307 ECLASS-12.0 27060307 ECLASS-12.0 27060307 ECLASS-12.0 27060309 District of data Supply September 1.0 September 1.0 1 Electrical data Supply September 1.0 Operating youting the Contact max. 1.5 A Industrial communication Industrial communication Transfer parameters CATS, Class D (ISO/IEC 11801:2002), (EN 50173-1) Data transmission rate max. Industrial communication Ethernet tunctionative		
Commercial data ECL ASS-8.0 27061801 ECL ASS-8.0 27061801 ECLASS-8.1 27068037 ECLASS-8.0 27068037 ECLASS-8.0 27068037 ECLASS-8.0 27068037 ECLASS-10.1 27068037 ECLASS-11.1 28060037 ECLASS-12.0 27068037 ECLASS-12.0 27068037 ETIM-8.0 EC002939 SITIN 4048879327961 Pelocitical data Supply Supply Deparating voltage DC max. 80 V Parameters ACTS. Class D (ISO/IEC 118012002), (EN 50173-1) Transfer parameters ACTS. Class D (ISO/IEC 118012002), (EN 50173-1) Total transmission rate max. 100 MB/Is Industrial communication Ethernet functionality Upupa. Full duplox Installation Connection Installation Connection Entraper parameters ACTS. Class D (ISO/IEC 118012002), (EN 50173-1) Device protection Electrical Modificance Construction degree Mark 2 Device protection Electrical<	Degree of protection (EN IEC 60529)	IP65, IP66K, IP67
Commercial data CLASS-6.0 27061801 CLASS-7.0 27060307 CLASS-7.0 27060307 CLASS-8.0 27060307 CLASS-9.0 27060307 CLASS-10.1 27060307 CLASS-11.1 27060307 CLASS-11.1 27060307 CLASS-11.1 27060307 ETIM-5.0 EC002599 STIN 404897327961 Packaging unit 1 Electrical data I Suppty Current operating ber contact max. 1,5 A Industrial communication 1 Transfer parameters CAT5, Class D (ISO/IEC 11801.2002), (EN 50173-1) Subata transmission rate max. 100 MBit/s Industrial communication Ethernet functionality Unplex Full duplex Installation Connection Stripping length (socket) 20 mm Mounting set M12 x 1 Device protection Electrical Additional condition protection degree 3 Pollution Degree 3 Aladed sug voltage 1,5 kV </td <td>Side 2</td> <td></td>	Side 2	
ECLASS-6.0 27061801 ECLASS-6.1 27060307 ECLASS-9.0 27060307 ECLASS-9.0 27060307 ECLASS-1.1 27060307 ECLASS-1.1.1 27060307 ECLASS-1.1.1 27060307 ECLASS-1.2.0 27060307 ECLASS-1.2.1 27060307 ECLASS-1.2.0 27060307 Bustoms tariff number 85444290 STIM 4048879327961 Packaging unit 1 Electrical datal Suppty Operating port contact max 1,5 A Industrial communication 1 Transfer parameters CATS, Class D (ISO/IEC 11801-2002), (EN 50173-1) Data transmission rate max. 100 MBb/s Industrial communication Ethernet functionality Usuplex Full duplex Industrial communication Ethernet functionality Stipping length (iscket) 20 mm Mounting set M12 x 1 Device protection Electrical Evidence protection Electrical Evidence protection Electrical Evidential	Stripping length (jacket)	20 mm
ECLASS-6.1 2706007 ECLASS-7.0 2706007 ECLASS-9.0 2706007 ECLASS-9.0 2706007 ECLASS-9.0 2706007 ECLASS-10.1 2706007 ECLASS-11.1 2706007 ECLASS-12.0 2706007 ECLASS-12.0 2706007 ECLASS-12.0 2706007 ECLASS-13.1 2706007 ECLASS-12.0 1 2706007 ECLASS-12.0 1 2706007 ECLASS-12.0 2706007 ECLASS-12.0 1 2706007 ECLASCAS-12.0 1 2 200007 ECLASCAS-12.0 1 2 200	Commercial data	
ECLASS 7.0 27060307 ECLASS 8.0 27060307 ECLASS 9.0 27060307 ECLASS 10.1 27060307 ECLASS 11.1 27060307 ECLASS 11.1 27060307 ETIM 5.0 EC002599 usuloms lariff number 85444290 3TIN 404887327961 Packaging unit 1 Electracid data Supply Packaging per contact max 60 V Durent operating per contact max 1,5 A Industrial communication Industrial communication Element functionality Upupex Full duplex Industrial communication Element functionality Upupex Full duplex Installation Connection Stripping length (jacket) 20 mm Moduring set Milx 1 Device protection Electrical Additional condition protection degree inserted, screwed Pollution Degree 3 Asteed surge voltage 1,5 kV Material group (IEC 60664-1) 1 Mechanical data Misceled	ECLASS-6.0	27061801
ECLASS-8.0 27060307 ECLASS-9.0 27060307 ECLASS-11.1 27060307 ECLASS-12.0 27060307 ECLASS-12.0 27060307 ECLASS-12.0 27060307 Discisions lariff number 85444290 STIN 4048873327961 Packaging unit 1 Electrical data Supply Operating voltage DC max. 60 V Current operating per contact max. 1,5 A Industrial communication Intrasfer parameters Data transmission rate max. 100 MBit/s Industrial communication Ethernet functionality Jupice Intrasfer parameters CAT5, Class D (ISO/IEC 11801-2002), (EN 50173-1) Stripping length (jacket) 20 mm Mounting set Mil 2 x 1 Device protection Electrical Additional condition protection degree inserted, screwed Follution Degree 3 Related surge voltage 1,5 kV Macterial group (IEC 60664-1) I Mechanical data Macterial data Macterial data Minuting data <t< td=""><td>ECLASS-6.1</td><td>27060307</td></t<>	ECLASS-6.1	27060307
ECLASS 9.0 27060307 ECLASS 9.0.1 27060307 ECLASS 1.1 27060307 ECLASS 1.2.0 27060307 ETIM-9.0 EC002599 Dustoms tarff number 85444290 3TIN 4048879327961 Packaging unit 1 Electrical data [Supply Deparating voltage DC max. 60 V Deparating port contact max. 1,5 A Industrial communication Transfer parameters CAT5, Class D (ISO/IEC 11801-2002), (EN 50173-1) Data transmission rate max. 100 MBIt/s Industrial communication Ethernet function-ality drugstrial programmeters 20 mm Moduring set Mily drugstrial production degree Installation [Connection Device protection Electric	ECLASS-7.0	27060307
ECLASS-10.1 27060307 ECLASS-12.0 27060307 ECLASS-12.0 27060307 ETIM-5.0 EC002599 ustorns tariff number 85444200 3TIN 4048878327961 ***Packaging unit 1 Electrical data Supply ***Deparating voltage DC max. 60 V ***Durrent operating per contact max. 1,5 A ***Data transmission rate max. 100 MBil/s ***Data transmission rate max. 100 MBil/s ***Industrial communication Ethernet functionality ***Suppling length (jacket) Full duplex Installation Connection Stripping length (jacket) 20 mm Mounting set M12 x 1 Device protection Electrical Addition protection degree inserted, screwed **Pollution Degree 3 **Paleted surge voltage 1,5 kV **Material group (IEC 60664-1) 1 Mechanical data Material data Conting locking Nickeled **Contour f	ECLASS-8.0	27060307
ECLASS-1.1.1 27060307 ECLASS-12.0 27060307 ETIM-5.0 EC002599 sustoms tarff number 85444290 3TIN 4048873327961 Pelectrical data Supply Deparating voltage DC max. Deparating polage DC max. 60 V Current operating per contact max. 1,5 A Industrial communication Transfer parameters Catter parameters CAT5, Class D (ISO/IEC 11801:2002), (EN 50173-1) Parata transmission rate max. 100 MBil/s Industrial communication Ethernet functionally Upuplex Full duplex Installation Connection Stripping length (jacket) 20 mm Mounting set M12 x 1 Device protection Electrical Additional condition protection degree 3 Pallation prot	ECLASS-9.0	27060307
ECLASS-12.0 27060307 ETIM-5.0 EC002599 bustoms tariff number 85444290 2TIN 4048879327961 Packaging unit 1 Electrical data Suppty Operating voltage DC max. 60 V Current operating per contact max. 1,5 A Industrial communication Transfer parameters CAT5, Class D (ISO/IEC 11801:2002), (EN 50173-1) Data transmission rate max. 100 MBit/s Industrial communication Ethernet functional functional protection Ethernet functional functional protection Ethernet functional functi	ECLASS-10.1	27060307
######################################	ECLASS-11.1	
customs tariff number 85444290 CTTN 4048879327961 Packaging unit 1 Electrical data Supply Current operating per contact max. 1,5 A Industrial communication Transfer parameters CAT5, Class D (ISO/IEC 11801:2002), (EN 50173-1) Data transmission rate max. 100 MBit/s Industrial communication Ethernet functionality duplex Full duplex Industrial communication Ethernet functionality duplex Full duplex Installation Connection Use point (jacket) Auditional condition protection degree Installation Connection Device protection Electrical Additional condition protection degree Installation Served (Served) Device protection Electrical Additional condition protection degree inserted, screwed Device protection Electrical Additional condition protection degree inserted, screwed Device protection Electrical <td< td=""><td>ECLASS-12.0</td><td></td></td<>	ECLASS-12.0	
Additional condition protection degree 1.5 kV Material data Material d	ETIM-5.0	
Packaging unit 1 Electrical data Supply Deparating vollage DC max. 60 V Deparating vollage DC max. 1,5 A Industrial communication Firansfer parameters CAT5, Class D (ISO/IEC 11801:2002), (EN 50173-1) Data transmission rate max. 100 MBit/s Industrial communication Ethernet functionality duplex Full duplex Industrial communication Ethernet functionality duplex Full duplex Installation Connection Stripping length (jacket) 20 mm Mounting set M12 x 1 Device protection Electrical Additional condition protection degree inserted, screwed Pollution Degree 3 Palated surge voltage 1,5 kV Material group (IEC 60664-1) I Mechanical data Contour for corrugated hose without Mechanical data Material data Coating of fitting inickel plated Locating of fitting inickel plated Locating of fitting inickel plated Material screw connection 2 inserted, screwed, Shaking protection Mechanical data Mounting data Mounting method inserted, screwed, Shaking protection		
Electrical data Supply Operating voltage DC max. 60 V Current operating per contact max. 1,5 A Industrial communication Fransfer parameters CAT5, Class D (ISO/IEC 11801:2002), (EN 50173-1) Oata transmission rate max. 100 MBit/s Industrial communication Ethernet functivality duplex Full duplex Installation Connection Stripping length (jacket) 20 mm Mounting set M12 x 1 Device protection Electrical Additional condition protection degree inserted, screwed Pollution Degree 3 Raded surge voltage Atterial group (IEC 60664-1) I Mechanical data Material data Contour for corrugated hose Mechanical data Material data Coating of fitting incikel plated Coating of fitting incikel plated Coating of fitting Atterial screw connection Zinc die-casting Mechanical data Mounting data Mounting method inserted, screwed, Shaking protection Mechanical data Mounting data Mounting method inserted, screwed, Shaking protection Mechanical data Mounting data Mounting method inserted, screwed, Shaking protection		
Operating voltage DC max. 1,5 A Industrial communication Transfer parameters CAT5, Class D (ISO/IEC 11801:2002), (EN 50173-1) Data transmission rate max. 100 MBit/s Industrial communication Ethernet functionallity duplex Full duplex Installation Connection Installation Connection Stripping length (jacket) 20 mm Mounting set M12 x 1 Device protection Electrical Additional condition protection degree inserted, screwed Pollution Degree 3 Rated surge voltage 1,5 kV Material group (IEC 60664-1) 1 Mechanical data Contour for corrugated hose without Mechanical data Material data Coating locking insertial coating inickel plated Locking material Zinc die-casting Metanical data Mounting data Mounting method inserted, screwed, Shaking protection Mechanical data Mounting data Mounting method inserted, screwed, Shaking protection	Packaging unit	1
Current operating per contact max. 1,5 A Industrial communication Transfer parameters CAT5, Class D (ISO/IEC 11801:2002), (EN 50173-1) Data transmission rate max. 100 MBit/s Industrial communication Ethernet functionality duplex Full duplex Installation Connection Stripping length (jacket) 20 mm Mounting set M12 x 1 Device protection Electrical Additional condition protection degree inserted, screwed Pollution Degree 3 Rated surge voltage 1,5 kV Material group (IEC 60664-1) I Mechanical data Contour for corrugated hose without Mechanical data Material data Coating locking Nickeled Coating locking naterial Zinc die-casting Material screw connection Zinc die-casting Methanical data Mounting data Mounting method inserted, screwed, Shaking protection	Electrical data Supply	
Industrial communication Transfer parameters CAT5, Class D (ISO/IEC 11801:2002), (EN 50173-1) Data transmission rate max. 100 MBit/s Industrial communication Ethernet functionality duplex Full duplex Installation Connection Stripping length (jacket) 20 mm Mounting set M12 x 1 Device protection Electrical Additional condition protection degree inserted, screwed Pollution Degree 3 Rated surge voltage 1,5 kV Material group (IEC 60664-1) I I Mechanical data Contour for corrugated hose without Mechanical data Material data Contour for corrugated hose without Mechanical data Material data Contour for material Zinc die-casting Material screw connection Zinc die-casting Methanical data Mounting data Mounting method inserted, screwed, Shaking protection	Operating voltage DC max.	60 V
Transfer parameters CAT5, Class D (ISO/IEC 11801:2002), (EN 50173-1) Data transmission rate max. 100 MBit/s Industrial communication Ethernet functionality duplex Full duplex Installation Connection Stripping length (jacket) 20 mm Mounting set M12 x 1 Device protection Electrical Additional condition protection degree inserted, screwed Pollution Degree 3 Rated surge voltage 1,5 kV Material group (IEC 60664-1) I Mechanical data Contour for corrugated hose without Mechanical data Material data Coating locking Nickeled Coating locking nickel plated Locking material 2 Inc die-casting Methanical data Mounting data Mounting method inserted, screwed, Shaking protection	Current operating per contact max.	1,5 A
Data transmission rate max. 100 MBit/s Industrial communication Ethernet functionality duplex Full duplex Installation Connection Stripping length (jacket) 20 mm Mounting set M12 x 1 Device protection Electrical Additional condition protection degree inserted, screwed Pollution Degree 3 Pated surge voltage 1,5 kV Material group (IEC 60664-1) I Mechanical data Contour for corrugated hose without Mechanical data Material data Coating locking Nickeled Coating of fitting nickel plated Locking material cornection (zinc die-casting Methanical data Mounting data Mounting method inserted, screwed, Shaking protection Mechanical data Mounting method inserted, screwed, Shaking protection	Industrial communication	
Data transmission rate max. 100 MBit/s Industrial communication Ethernet functionality duplex Full duplex Installation Connection Stripping length (jacket) 20 mm Mounting set M12 x 1 Device protection Electrical Additional condition protection degree inserted, screwed Pollution Degree 3 Pated surge voltage 1,5 kV Material group (IEC 60664-1) I Mechanical data Contour for corrugated hose without Mechanical data Material data Coating locking Nickeled Coating of fitting nickel plated Locking material cornection (zinc die-casting Methanical data Mounting data Mounting method inserted, screwed, Shaking protection Mechanical data Mounting method inserted, screwed, Shaking protection	Transfer parameters	CAT5, Class D (ISO/IEC 11801:2002), (EN 50173-1)
Installation Connection Stripping length (jacket) 20 mm Mounting set M12 x 1 Device protection Electrical Additional condition protection degree inserted, screwed Pollution Degree 3 Rated surge voltage 1,5 kV Material group (IEC 60664-1) I Mechanical data Contour for corrugated hose without Mechanical data Material data Coating locking Nickeled Coating of fitting nickel plated Locking material Zinc die-casting Material screw connection Zinc die-casting Mechanical data Mounting data Munuting method inserted, screwed, Shaking protection	Data transmission rate max.	100 MBit/s
Installation Connection Stripping length (jacket) 20 mm Mounting set M12 x 1 Device protection Electrical Additional condition protection degree inserted, screwed Pollution Degree 3 Rated surge voltage 1,5 kV Material group (IEC 60664-1) I Mechanical data Contour for corrugated hose without Mechanical data Material data Coating locking Nickeled Coating locking Nickeled Coating of fitting nickel plated Locking material Zinc die-casting Material screw connection Zinc die-casting Mechanical data Mounting data Mounting method inserted, screwed, Shaking protection	Industrial communication Ethernet fun	ectionality
Installation Connection Stripping length (jacket) 20 mm Mounting set M12 x 1 Device protection Electrical Additional condition protection degree inserted, screwed Pollution Degree 3 Rated surge voltage 1,5 kV Material group (IEC 60664-1) I Mechanical data Contour for corrugated hose without Mechanical data Material data Coating locking Nickeled Coating locking Nickeled Coating of fitting nickel plated Locking material Zinc die-casting Material screw connection Zinc die-casting Mechanical data Mounting data Mounting method inserted, screwed, Shaking protection	duplex	Full duplex
Stripping length (jacket) 20 mm Mounting set M12 x 1 Device protection Electrical Additional condition protection degree inserted, screwed Pollution Degree 3 Rated surge voltage 1,5 kV Material group (IEC 60664-1) I Mechanical data Contour for corrugated hose without Mechanical data Material data Coating locking Nickeled Coating locking nickel plated Locking material Additional condition protection degree inserted, screwed Mechanical data Mounting data Mechanical data Mounting data Munuting method inserted, screwed, Shaking protection	•	T dil deplox
Mounting set M12 x 1 Device protection Electrical Additional condition protection degree inserted, screwed Pollution Degree 3 Rated surge voltage 1,5 kV Material group (IEC 60664-1) I Mechanical data Contour for corrugated hose without Mechanical data Material data Coating locking Nickeled Coating of fitting nickel plated Locking material Material screw connection Zinc die-casting Mechanical data Mounting data Mounting method inserted, screwed, Shaking protection		
Device protection Electrical Additional condition protection degree inserted, screwed Pollution Degree 3 Rated surge voltage 1,5 kV Material group (IEC 60664-1) I Mechanical data Contour for corrugated hose without Coating locking Nickeled Coating of fitting nickel plated Cocking material Zinc die-casting Material screw connection Zinc die-casting Mechanical data Mounting data Mounting method inserted, screwed, Shaking protection	11 0 0 0 7	
Additional condition protection degree inserted, screwed Pollution Degree 3 Rated surge voltage 1,5 kV Material group (IEC 60664-1) I Mechanical data Contour for corrugated hose without Mechanical data Material data Coating locking Nickeled Coating of fitting nickel plated Coating material Zinc die-casting Material screw connection Zinc die-casting Mechanical data Mounting data Mounting method inserted, screwed, Shaking protection		M12 x 1
Pollution Degree 3 Rated surge voltage 1,5 kV Material group (IEC 60664-1) I Mechanical data Contour for corrugated hose without Mechanical data Material data Coating locking Nickeled Coating of fitting nickel plated Locking material Zinc die-casting Material screw connection Zinc die-casting Mechanical data Mounting data Mounting method inserted, screwed, Shaking protection	Device protection Electrical	
Rated surge voltage 1,5 kV Material group (IEC 60664-1) I Mechanical data Contour for corrugated hose without Mechanical data Material data Coating locking Nickeled Coating of fitting nickel plated Cocking material Zinc die-casting Material screw connection Zinc die-casting Mechanical data Mounting data Mounting method inserted, screwed, Shaking protection	Additional condition protection degree	
Material group (IEC 60664-1) Mechanical data Contour for corrugated hose without Mechanical data Material data Coating locking Nickeled Coating of fitting nickel plated Cocking material Zinc die-casting Material screw connection Zinc die-casting Mechanical data Mounting data Mounting method inserted, screwed, Shaking protection		
Mechanical data Contour for corrugated hose without Mechanical data Material data Coating locking Nickeled Coating of fitting nickel plated Locking material Zinc die-casting Material screw connection Zinc die-casting Mechanical data Mounting data Mounting method inserted, screwed, Shaking protection	Rated surge voltage	
Contour for corrugated hose without Mechanical data Material data Coating locking Nickeled Coating of fitting nickel plated Locking material Zinc die-casting Material screw connection Zinc die-casting Mechanical data Mounting data Mounting method inserted, screwed, Shaking protection		I
Mechanical data Material data Coating locking Nickeled Coating of fitting nickel plated Locking material Zinc die-casting Material screw connection Zinc die-casting Mechanical data Mounting data Mounting method inserted, screwed, Shaking protection	Mechanical data	
Coating locking Nickeled Coating of fitting nickel plated Locking material Zinc die-casting Material screw connection Mechanical data Mounting data Mounting method Inserted, screwed, Shaking protection	Contour for corrugated hose	without
Coating of fitting nickel plated Locking material Zinc die-casting Material screw connection Zinc die-casting Mechanical data Mounting data Mounting method inserted, screwed, Shaking protection	Mechanical data Material data	
Coating of fitting nickel plated Locking material Zinc die-casting Material screw connection Zinc die-casting Mechanical data Mounting data Mounting method inserted, screwed, Shaking protection	Coating locking	Nickeled
Locking material Zinc die-casting Material screw connection Zinc die-casting Mechanical data Mounting data Mounting method inserted, screwed, Shaking protection	Coating of fitting	
Material screw connection Zinc die-casting Mechanical data Mounting data Mounting method inserted, screwed, Shaking protection	Locking material	·
Mounting method inserted, screwed, Shaking protection	Material screw connection	
Mounting method inserted, screwed, Shaking protection	Mechanical data Mounting data	
		inserted screwed Shaking protection
Environmental characteristics Climatic		
	Environmental characteristics Climation	



stay connected

Operating temperature min.	-25 °C
Operating temperature max.	85 °C
Additional condition temperature range	depending on cable quality
Conformity	
Product standard	DIN EN 61076-2-101 (M12)
Installation Cable	
	704
Cable identification Jacket Color	794
	cURus
Type of Certificate	
Amount stranding Stranding	1 4 wires around Filler twisted
Cable shielding (type)	copper braid, tinned
Cable shielding (coverage)	85 %
Banding	Fleece, Foil
Filler	yes
wire arrangement	white, yellow, blue, orange
Cable weigth	75,87 g/m
Material jacket	PUR
Shore hardness jacket	89 Shore A
Freedom from ingredients (jacket)	lead-free, cadmium-free, CFC-free, halogen-free, silicone-free
Outer-diameter (jacket)	6,7 mm
Tolerance outer diameter (sheath)	±5%
Material inner jacket	FRNC
Color (inner jacket)	white
Material wire insulation	PE
Amount wires	4
Outer diameter insulation	1,55 mm
Outer diameter tolerance core insulation	±5%
Shore hardness wire insulation	65 Shore D
Ingredient freeness wire insulation	lead-free, CFC-free, halogen-free
Amount strands (wire)	7
Diameter of single wires	22 AWG
Conductor crosssection (wire)	22 AWG
Material conductor wire	Stranded copper wire, bare
Current load capacity (standard)	to DIN VDE 0298-4
Current load capacity min. wire	4,8 A
Characteristic impedance	100 Ω ± 15 %
Electrical resistance line constant wire	55 Ω/km @ 20 °C
Nominal voltage power AC max.	300 V
Electrical capacity line constant (wire - wire) (power)	52000 pF/km
AC withstand voltage power (wire - shield)	2 kV @ 60 s
Power frequency withstand voltage power (wire - jacket)	2 kV @ 60 s
AC withstand voltage power (wire - wire)	2 kV @ 60 s
Min. operating temperature (static)	-40 °C
Max. operating temperature (fixed)	°C 08
Operating temperature min. (dynamic)	-30 °C
Operating temperature max. (dynamic)	70 °C
Flame resistance	UL 1581 § 1090 IEC 60332-2-2 UL 1581 § 1100 FT2
chemical resistance	Good, application-related testing
Gasoline resistance	Good, application-related testing
Oil resistance	Good, application-related testing DIN EN 60811-404
Bending radius (fixed)	6 x Outer diameter

The information in this Product-PDF has been compiled with the utmost care. Liability for the correctness completeness and topicality of the information is restricted to gross negligence. Version: 2024-04-19



Bending radius (dynamic)

12 x Outer diameter