

## M12 female 0° B-cod. with cable shielded

PUR 1x2xAWG24 shielded vt UL/CSA+drag ch. 35m

**PROFIBUS** 

Female straight

M12, 2-pole

B-coded

shielded


Plastic housings with good resistance against chemicals and oils.

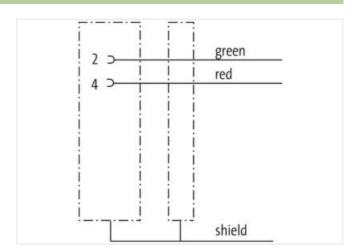
The resistance to aggressive media should be individually tested for your application. Further details on request.

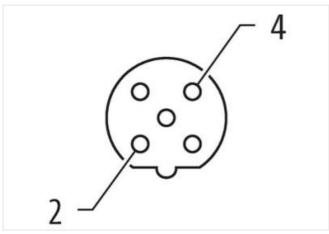
Further cable lengths on request.

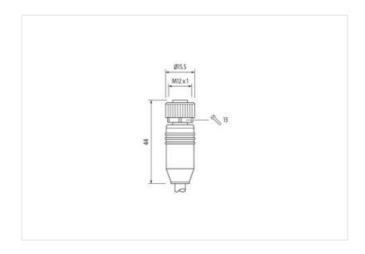
## **Link to Product**

## Illustration









Product may differ from Image













Cable length

35 m

Side 1



stay connected	

Tightening torque	0,6 Nm
Mounting method	inserted, screwed
Family construction form	M12
Thread	M12 x 1
Coding	В
Material	PUR
Width across flats	SW13
Degree of protection (EN IEC 60529)	IP65, IP66K, IP67
Side 2	
Stripping length (jacket)	20 mm
Commercial data	
ECLASS-6.0	27061801
ECLASS-6.1	27060307
ECLASS-7.0	27060307
ECLASS-8.0	27060307
ECLASS-9.0	27060307
ECLASS-10.1	27060307
ECLASS-11.1	27060307
ECLASS-12.0	27060307
ETIM-5.0	EC001855
customs tariff number	85444290
GTIN	4048879377522
Packaging unit	1
Electrical data   Supply	
Operating voltage AC max.	60 V
Operating voltage DC max.	60 V
Operating voltage AC (UL-listed)	30 V
Operating voltage DC (UL-listed)	30 V
Current operating per contact max.	4 A
Installation   Connection	
Stripping length (jacket)	20 mm
Mounting set	M12 x 1
Device protection   Electrical	
Additional condition protection degree	inserted, screwed
Pollution Degree	3
Rated surge voltage	1,5 kV
Material group (IEC 60664-1)	I
Mechanical data   Material data	
Coating locking	Nickeled
Coating of fitting	nickel plated
Locking material	Zinc die-casting
Material screw connection	Zinc die-casting
Mechanical data   Mounting data	
Mounting method	inserted, screwed, Shaking protection
Environmental characteristics   Climatic	
Operating temperature min.	-25 °C
Operating temperature max.	85 °C
Additional condition temperature range	depending on cable quality
Conformity	
Product standard	DIN EN 61076-2-101 (M12)

The information in this Product-PDF has been compiled with the utmost care. Liability for the correctness completeness and topicality of the information is restricted to gross negligence. Version: 2024-04-19



stay connected

Installation   Cable	
Cable identification	841
Jacket Color	violet
Type of Certificate	cURus
Amount stranding	1
Stranding	2 wires with 2 Filler twisted
Cable shielding (type)	copper braid, tinned
Cable shielding (coverage)	85 %
Banding	Fleece, Foil
Filler	yes
wire arrangement	red, green
No. of bending cycles (C-track)	5 Mio. @ 25 °C
Cable weigth	70,4 g/m
Material jacket	PUR
Shore hardness jacket	87 ± 3 Shore A
Freedom from ingredients (jacket)	lead-free, cadmium-free, CFC-free, halogen-free, silicone-free
Outer-diameter (jacket)	7,7 mm
Tolerance outer diameter (sheath)	±5%
Amount wires	2
Outer diameter insulation	2,55 mm
Outer diameter tolerance core insulation	±5%
Shore hardness wire insulation	60 ± 3 Shore D
Ingredient freeness wire insulation	lead-free, cadmium-free, CFC-free, halogen-free
Amount strands (wire)	19
Diameter of single wires	24 AWG
Conductor crosssection (wire)	24 AWG
Material conductor wire	Stranded copper wire, bare
Traversing distance (C-track)	5 m @ 25 °C   horizontal
Current load capacity (standard)	to DIN VDE 0298-4
Current load capacity min. wire	4,5 A
Electrical resistance line constant wire	
	72,2 Ω/km @ 20 °C
Nominal voltage power AC max.	72,2 Ω/km @ 20 °C 300 V
Nominal voltage power AC max.	300 V
Nominal voltage power AC max. Electric capacitance (power)	300 V 29000 pF/km
Nominal voltage power AC max.  Electric capacitance (power)  AC withstand voltage power (wire - shield)  Power frequency withstand voltage power	300 V 29000 pF/km 2 kV @ 60 s
Nominal voltage power AC max.  Electric capacitance (power)  AC withstand voltage power (wire - shield)  Power frequency withstand voltage power (wire - jacket)	300 V 29000 pF/km 2 kV @ 60 s 2 kV @ 60 s
Nominal voltage power AC max.  Electric capacitance (power)  AC withstand voltage power (wire - shield)  Power frequency withstand voltage power (wire - jacket)  AC withstand voltage power (wire - wire)	300 V 29000 pF/km 2 kV @ 60 s 2 kV @ 60 s
Nominal voltage power AC max.  Electric capacitance (power)  AC withstand voltage power (wire - shield)  Power frequency withstand voltage power (wire - jacket)  AC withstand voltage power (wire - wire)  Min. operating temperature (static)	300 V 29000 pF/km 2 kV @ 60 s 2 kV @ 60 s 2 kV @ 60 s
Nominal voltage power AC max.  Electric capacitance (power)  AC withstand voltage power (wire - shield)  Power frequency withstand voltage power (wire - jacket)  AC withstand voltage power (wire - wire)  Min. operating temperature (static)  Max. operating temperature (fixed)	300 V 29000 pF/km 2 kV @ 60 s 2 kV @ 60 s 2 kV @ 60 s -40 °C 80 °C
Nominal voltage power AC max.  Electric capacitance (power)  AC withstand voltage power (wire - shield)  Power frequency withstand voltage power (wire - jacket)  AC withstand voltage power (wire - wire)  Min. operating temperature (static)  Max. operating temperature (fixed)  Operating temperature min. (dynamic)	300 V 29000 pF/km 2 kV @ 60 s 2 kV @ 60 s 2 kV @ 60 s -40 °C 80 °C -20 °C
Nominal voltage power AC max.  Electric capacitance (power)  AC withstand voltage power (wire - shield)  Power frequency withstand voltage power (wire - jacket)  AC withstand voltage power (wire - wire)  Min. operating temperature (static)  Max. operating temperature (fixed)  Operating temperature min. (dynamic)  Operating temperature max. (dynamic)	300 V 29000 pF/km 2 kV @ 60 s 2 kV @ 60 s 2 kV @ 60 s -40 °C 80 °C -20 °C 70 °C
Nominal voltage power AC max.  Electric capacitance (power)  AC withstand voltage power (wire - shield)  Power frequency withstand voltage power (wire - jacket)  AC withstand voltage power (wire - wire)  Min. operating temperature (static)  Max. operating temperature (fixed)  Operating temperature min. (dynamic)  Operating temperature max. (dynamic)  Flame resistance	300 V 29000 pF/km 2 kV @ 60 s 2 kV @ 60 s 2 kV @ 60 s -40 °C 80 °C -20 °C 70 °C IEC 60332-2-2   UL 1581 § 1100 FT2   UL 1581 § 1090
Nominal voltage power AC max.  Electric capacitance (power)  AC withstand voltage power (wire - shield)  Power frequency withstand voltage power (wire - jacket)  AC withstand voltage power (wire - wire)  Min. operating temperature (static)  Max. operating temperature (fixed)  Operating temperature min. (dynamic)  Operating temperature max. (dynamic)  Flame resistance  chemical resistance	300 V 29000 pF/km 2 kV @ 60 s 2 kV @ 60 s 2 kV @ 60 s -40 °C 80 °C -20 °C 70 °C IEC 60332-2-2   UL 1581 § 1100 FT2   UL 1581 § 1090 Good, application-related testing
Nominal voltage power AC max.  Electric capacitance (power)  AC withstand voltage power (wire - shield)  Power frequency withstand voltage power (wire - jacket)  AC withstand voltage power (wire - wire)  Min. operating temperature (static)  Max. operating temperature (fixed)  Operating temperature min. (dynamic)  Operating temperature max. (dynamic)  Flame resistance  chemical resistance  Gasoline resistance	300 V 29000 pF/km 2 kV @ 60 s 2 kV @ 60 s 2 kV @ 60 s -40 °C 80 °C -20 °C 70 °C IEC 60332-2-2   UL 1581 § 1100 FT2   UL 1581 § 1090 Good, application-related testing Good, application-related testing