

M12 female recept. A-cod. shielded rear

PVC 5x0.34 shielded bk UL/CSA 1.5m


Flange female M12, 5-pole shielded Rear mounting

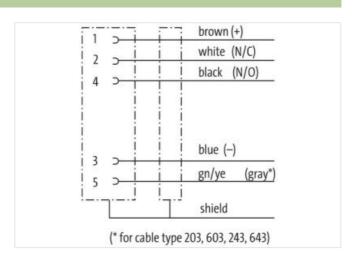
Further cable lengths on request.

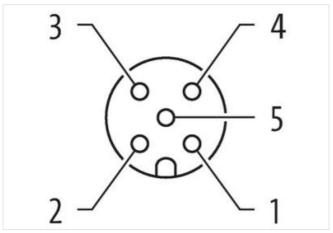
The resistance to aggressive media should be individually tested for your application. Further details on request.

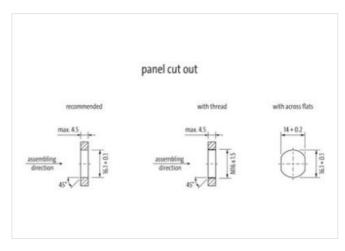
Link to Product

Illustration









Product may differ from Image











Cable length

1,5 m

Side 1

Tightening torque 0,6 Nm



stay connected

Mounting method	inserted, screwed
Coating contact	gold plated
Family construction form	M12
Thread	M12 x 1
Coding	A
Material contact	Copper alloy
Material	Brass
No. of poles	5
Degree of protection (EN IEC 60529)	IP67
Side 2	
Stripping length (jacket)	20 mm
Coating contact	gold plated
Commercial data	
ECLASS-6.0	27279220
ECLASS-6.1 ECLASS-7.0	27279220 27440103
ECLASS-7.0	27440103 27440103
ECLASS-9.0	27440103
ECLASS-10.1	27440103
ECLASS-10.1	27440103
ECLASS-11.1 ECLASS-12.0	27440103
ETIM-5.0	EC001855
customs tariff number	85444290
GTIN	4048879529372
Packaging unit	1
	'
Electrical data Supply	
Operating voltage AC max.	60 V
Operating voltage DC max.	60 V
Current operating per contact max.	4 A
Diagnostics	
Status indication LED	no
Installation Connection	
Stripping length (jacket)	20 mm
Mounting set	M16 x 1.5
Width across flats	SW19
Device protection Electrical	
Protection NEMA	3, 4, 6P
Additional condition protection degree	inserted, screwed
Pollution Degree	3
Rated surge voltage	1,5 kV
Material group (IEC 60664-1)	I
Mechanical data Material data	
Coating locking	nickel plated
Coating of fitting	nickel plated
Material gasket	FKM
Locking material	Brass
Material screw connection	Brass
Mechanical data Mounting data	
Mounting method	Schraubgewinde
Looking techniques	Schraubgewinde
Environmental characteristics Climatic	

The information in this Product-PDF has been compiled with the utmost care. Liability for the correctness completeness and topicality of the information is restricted to gross negligence. Version: 2024-04-25



stay connected

Operating temperature max. 85 °C Additional condition temperature range depending on cable quality Approvate U. SoE yes Installation Cable Description of Cable (Installation Cable Cable (Installation Cable	Operating temperature min.	-25 °C
Due	Operating temperature max.	85 °C
Institution Cable	Additional condition temperature range	depending on cable quality
Installation Cable 602 Cable is definification 602 Cable Type 1 Jacket Color black Type of Certificate CURUS Amount stranding 1 Stranding 6 wires around Core filter twisted Cable shelding (poye) copper braid, tinned Cable shelding (coverage) 80 % Banding Floeco, Foil Filter yes wire arrangment brown, black, blue, white, green-yellow Cable weight 68,2 g/m Marterial give wire arrangment brown, black, blue, white, green-yellow Cable weight 68,2 g/m Marterial syee in general giscoles PVC Shore hardness jackel 7 VC Shore hardness jackel 83 ± 5 Shore A Tolerance outer diameter (jackel) 5.8 mm Outer-diameter (jackel) 5.8 mm Outer-diameter (jackel) 1.2 % mm All metrial syre in insulation PVC Anount wives 5 Outer diameter insulation 1.25 mm Oute	Approvals	
Installation Cable 602 Cable is definification 602 Cable Type 1 Jacket Color black Type of Certificate CURUS Amount stranding 1 Stranding 6 wires around Core filter twisted Cable shelding (poye) copper braid, tinned Cable shelding (coverage) 80 % Banding Floeco, Foil Filter yes wire arrangment brown, black, blue, white, green-yellow Cable weight 68,2 g/m Marterial give wire arrangment brown, black, blue, white, green-yellow Cable weight 68,2 g/m Marterial syee in general giscoles PVC Shore hardness jackel 7 VC Shore hardness jackel 83 ± 5 Shore A Tolerance outer diameter (jackel) 5.8 mm Outer-diameter (jackel) 5.8 mm Outer-diameter (jackel) 1.2 % mm All metrial syre in insulation PVC Anount wives 5 Outer diameter insulation 1.25 mm Oute		VAC
Cable Identification 602 Cable Type 1 Jacket Color black Type of Certificate cURIus Amount stranding 1 Stranding 5 wires around Core filter twisted Cable shelding (type) copper braid, finned Cable shelding (coverage) 80 % Banding Fleece, Foll Fillor yes wire arrangement brown, black, blue, white, green yellow Cable weigh 68.2 g/m Marterial Jacket PVC Shore hardness jacket 85 ± 5 Shore A Freedom from impredents (jacket) 5.6 mm Outer-diameter (jacket) 5.6 mm Tolerance outer diameter (jacket) 5.6 mm Tolerance outer diameter (jacket) 5.7 mm Tolerance weir insulation PVC Anount wires 5 Outer diameter insulation 1.25 mm Under diameter insulation 45 ± 5 Shore D Material were insulation 1.05 mm Ingredient freeness wire insulation 65 ± 5 Shore D Ingr		
Cable Type 1 Jacket Color black Jacket Color black Type of Certificate CURUS Amount stranding 1 Stranding 5 wice around Core filler twisted Cable shielding (type) copper braid, finned Cable shielding (coverage) 80 % Bandring Fleeco. Foil Filler yes wire arrangement brown, black, blue, white, green-yellow Cable weight 68 £ g/m Material jacket PVC Shore hardness jacket PVC Freedom from ingredients (jacket) 85 ± 5 Shore A Freedom from ingredients (jacket) 85 ± 5 Shore A Freedom from ingredients (jacket) 15 % Material wire insulation PVC Amount wires 5 Material wire insulation 1,25 mm Outer diameter (shearing) 45 % Material properties wire insulation 45 % Shore D Material properties wire insulation 45 % Shore D Material properties wire insulation 10 fmm	·	
Jacket Color Dlack Cyllaus C		
Type of Certificate		
Amount stranding 1 Stranding 5 wires around Core filler twisted Cable shielding (coverage) 80 % Banding Fleece, Foil Filler yes wire arrangement brown, black, blue, white, green-yellow Cable weight 68.2 g/m Material jacket PVC Shore hardness jacket 85 ± 5 Shore A Freedom from ingedients (jacket) 18 ± 5 Shore A Freedom from ingedients (jacket) 18 ± 5 Shore A Treadon from ingedients (jacket) 5,6 mm Outer diameter (jacket) 5,6 mm Tolerance outer diameter (reheath) ± 5 % Material wire insulation PVC Amount wires 5 Outer diameter insulation PVC Material properties wire insulation 45 ± 5 Shore D Material properties wire insulation 19 € 5 % Shore hardness wire insulation 19 € 5 Shore D Material conductor wire 19 Dameter of single wires 0,15 mm Conductor type (wire) Stranded copper wire, bare Conduc		
Stranding 5 wires around Core filler twisted Cable shielding (type) copper braid, hinned Cable shielding (coverage) 80 % Banding Fleece, Foil Filter yes wise arrangement brown, black, blue, white, green-yellow Cable weight 68.2 g/m Material jacket PVC Shore hardness slacket 85 ± 5 Shore A Feedom from ingredients (jacket) lead-free, cadmium-free, CFC-free, silicone-free Outer-diameter (jacket) 5,6 mm Tolerance outer diameter (sheath) 5 % Material wire insulation PVC Amount wires 5 Cuter diameter tolerance corre insulation 1,25 mm Outer diameter insulation 45 ± 5 Shore D Material properties wire insulation 45 ± 5 Shore D Material properties wire insulation 1,25 mm Ingredient freeness wire insulation 90 oftenchinability Ingredient reveness wire insulation 1,15 mm Ingredient reveness wire insulation 1,15 mm Ingredient reveness wire insulation 1,15 mm <t< td=""><td></td><td></td></t<>		
Cable shielding (type) copper braid, tinned Cable shielding (coverage) 80 % Banding Fleece, Foll Filler yes wire arrangement brown, black, blue, white, green-yellow Cable weigh 88 2 g/m Material jacket PVC Shore hardness jacket PVC Shore hardness jacket 5 5 fore A Freedon from ingredients (jacket) lead-free, cadmium-free, CFC-free, silicone-free Outer-diameter (jacket) 5 mm Tolerance outer diameter (sheath) 5 mm Older diameter (jacket) 5 mm Outer diameter tolerance core insulation PVC Amount wires 5 Shore hardness wire insulation 1,25 mm Outer diameter tolerance core insulation 1,25 mm Outer diameter tolerance core insulation 45 ± 5 Shore D Material properties wire insulation 1,25 mm Outer diameter tolerance core insulation 1,5 mm Ingredient freeness wire insulation 9 of machinability Ingredient freeness wire insulation 1,6 th Ingredient freenes		
Cable shielding (coverage) 80 % Banding Fleece, Foil Filler yes wire arrangement brown, black, blue, white, green-yellow Cable weight 68,2 g/m Material jacket PVC Shore hardness jacket 85 ± 5 Shore A Freedom from ingredients (jacket) 16 m Outer-diameter (jacket) 5.6 mm Tolerance outer diameter (shealth) ± 5 % Material wire insulation PVC Amount wires 5 Outer diameter tolerance core insulation 1,25 mm Material properties wire insulation 1,25 mm Material properties wire insulation 16 m Ingredient freeness wire insulation 16		
Bandring Fleece, Foll Filler yes vere arrangement brown, black, blue, white, green-yellow Cable weigth 68.2 g/m Material jacket PVC Shore hardness jacket 85 ± 5 Shore A Freedom from ingredients (jacket) lead-free, cadmium-free, CFC-free, silicone-free Outer-diameter (jacket) 5,6 mm Tolerance outer diameter (sheath) 2 5 % Material wire insulation PVC Amount wires 5 Outer diameter trolerance core insulation 1,25 mm Outer diameter trolerance core insulation 45 ± 5 Shore D Material properties wire insulation 45 ± 5 Shore D Material properties wire insulation 19 Diameter of single wires 19 Diameter of single wires 0,15 mm Conductor (wire) 5 stranded copper wire, bare Conductor (yee (wire) 5 rand class 5 Current load capacity (standard) 10 to VDE 0284 Current load capacity (standard) 10 to VDE 0284 Current load capacity (standard) 2 f Q Min Q De C Ro		· · · · · · · · · · · · · · · · · · ·
Filler yes wire arrangement brown, black, blue, white, green-yellow Cable weight 68.2 g/m Material jacket PVC Shore hardness jacket 85.2 5 Shore A Freedom from ingredients (jacket) 68.2 1 5 Shore A Freedom from ingredients (jacket) 5,6 mm Outer-diameter (jacket) 5,6 mm Tolerance outer diameter (sheath) 1.5 % Meterial wire insulation PVC Amount wires 5 Outer diameter folivance core insulation 1.25 mm Outer diameter folivance core insulation 1.25 mm Outer diameter folivance core insulation 1.25 mm Outer diameter for insulation 1.25 mm Material properties wire insulation 9.5 % Shore D Material properties wire insulation 1.25 mm Ingredient freeness wire insulation 19 mm Diameter of single wires 0.15 mm Conductor crosssection (wire) 0.34 mm² Material properties wire insulation 19 Material productor wire Stranded copper wire, bare Current load capacit		
wire arrangement brown, black, blue, white, green-yellow Cable weigth 68.2 g/m Material jacket PVC Shore hardness jacket 85 ± 5 Shore A Freedom from ingredients (jacket) lead-free, cadmium-free, CFC-free, silicone-free Outer-diameter (slacket) 5.6 mm Tolerance outer diameter (sheath) ± 5 % Material wire insulation PVC Amount wires 5 Outer diameter Insulation 1,25 mm Outer diameter Insulation 45 ± 5 Shore D Material propriets wire insulation 45 ± 5 Shore D Material propriets wire insulation good machinability Ingredient freeness wire insulation good machinability Ingredient freeness wire insulation lead-free, cadmium-free, CFC-free, sillcone-free Amount strands (wire) 19 Diameter of single wires 0,15 mm Conductor rossection (wire) 0,34 mm² Material conductor wire Stranded copper wire, bare Current load capacity (standard) to DIN VDE 098-4 Current load capacity (standard) to DIN VDE 098-4 Current lo		Fleece, Foil
Cable weight 68.2 g/m Material jacket PVC Shore hardness jacket 85 ± 5 Shore A Freedom from ingredients (jacket) lead-free, cadmium-free, CFC-free, silicone-free Outer-diameter (jacket) 5,6 mm Tolerance outer diameter (sheath) ± 5 % Material wire insulation PVC Amount wires 5 Outer diameter Insulation 1,25 mm Outer diameter Insulation ± 5 % Shore hardness wire insulation good machinability Ingredient freeness wire insulation good machinability Ingredient freeness wire insulation lead-free, cadmium-free, CFC-free, silicone-free Amount stands (wire) 19 Diameter of single wires 0,15 mm Conductor crosssection (wire) 0,34 mm² Material conductor wire Stranded copper wire, bare Conductor type (wire) Stranded class 5 Current load capacity (standard) to DIN VDE 0298-4 Current load capacity (miximater 4,5 A Electrical resistance line constant wire 57 Ω/km @ 20 °C Nominal voltage power (wire - shied)	Filler	-
Material jacket PVC Shore hardness jacket 85 ± 5 Shore A Freedom from ingredients (jacket) lead-free, cadmium-free, CFC-free, silicone-free Outer-diameter (jacket) 5,6 mm Tolerance outer diameter (sheath) ± 5 % Material wire insulation PVC Amount wires 5 Outer diameter insulation 1,25 mm Outer diameter lolerance core insulation ± 5 % Shore hardness wire insulation 45 ± 5 Shore D Material properties wire insulation good machinability Ingredient freeness wire insulation lead-free, cadmium-free, CFC-free, silicone-free Amount strands (wire) 19 Diameter of single wires 0,15 mm Conductor wire Stranded copper wire, bare Material conductor wire Stranded copper wire, bare Material conductor wire Stranded copper wire, bare Current load capacity (standard) to DIN VDE 0298-4 Current load capacity (standard) to DIN VDE 0298-4 Current load dapacity wire, wire 57 Ωkm @ 20 °C Nominal voltage power (wire - shield) 2 kV @ 60 s <tr< td=""><td></td><td>- ·</td></tr<>		- ·
Shore hardness jacket 85 ± 5 Shore A Freedom from ingredients (jacket) lead-free, cadmium-free, CFC-free, silicone-free Outer-diameter (jacket) 5,6 mm Tolerance outer diameter (sheath) ± 5 % Material wire insulation PVC Amount wires 5 Outer diameter insulation 1,25 mm Outer diameter insulation 45 ± 5 Shore D Shore hardness wire insulation 45 ± 5 Shore D Material properties wire insulation good machinability Ingredient freeness wire insulation lead-free, cadmium-free, CFC-free, silicone-free Amount strands (wire) 19 Diameter of single wires 0,15 mm Conductor crosssection (wire) 0,34 mm² Material conductor wire Stranded copper wire, bare Conductor type (wire) Stranded capes of the compact wire wire wire wire wire as the compact wire wire wire wire wire wire wire wire		
Freedom from ingredients (jacket) lead-free, cadmium-free, CFC-free, silicone-free	Material jacket	PVC
Outer-diameter (jacket) 5,6 mm Tolerance outer diameter (sheath) ± 5 % Material wire insulation PVC Amount wires 5 Outer diameter insulation 1,25 mm Outer diameter insulation 45 ± 5 Shore D Material properties wire insulation 45 ± 5 Shore D Material properties wire insulation good machinability Ingredient freeness wire insulation lead-free, cadmium-free, CFC-free, silicone-free Amount strands (wire) 19 Diameter of single wires 0,15 mm Conductor orsssection (wire) 0,34 mm² Material conductor wire Stranded copper wire, bare Conductor type (wire) Stranded capses Current load capacity (standard) to DIN VDE 0298-4 Current load capacity min. wire 4,5 A Electrical resistance line constant wire 57 Ωkm @ 20 °C Nominal voltage power AC max. 300 V AC withstand voltage power (wire - shield) 2 kV @ 60 s Power frequency withstand voltage power (wire - shield) 2 kV @ 60 s Min. operating temperature (fixed) 80 °C <t< td=""><td>,</td><td>85 ± 5 Shore A</td></t<>	,	85 ± 5 Shore A
Tolerance outer diameter (sheath)	Freedom from ingredients (jacket)	lead-free, cadmium-free, CFC-free, silicone-free
Material wire insulation PVC Amount wires 5 Outer diameter insulation 1,25 mm Outer diameter tolerance core insulation ± 5 % Shore hardness wire insulation 45 ± 5 Shore D Material properties wire insulation good machinability Ingredient freeness wire insulation lead-free, cadmium-free, CFC-free, silicone-free Amount strands (wire) 19 Diameter of single wires 0,15 mm Conductor crosssection (wire) 0,34 mm² Material conductor wire Stranded copper wire, bare Conductor type (wire) Strand class 5 Current load capacity (standard) to DIN VDE 0298-4 Current load capacity min. wire 4,5 A Electrical resistance line constant wire 57 Okm @ 20 °C Nominal voltage power (wire - shield) 2 kV @ 60 s Power frequency withstand voltage power (wire - shield) 2 kV @ 60 s Vider jacket) 40 °C AC withstand voltage power (wire - wire) 2 kV @ 60 s Min. operating temperature (fixed) 80 °C Operating temperature min. (dynamic) 50 °C	Outer-diameter (jacket)	5,6 mm
Amount wires 5 Outer diameter insulation 1,25 mm Outer diameter tolerance core insulation ±5 % Shore hardness wire insulation 45 ± 5 % Shore hardness wire insulation good machinability Ingredient freeness wire insulation lead-free, cadmium-free, CFC-free, silicone-free Amount strands (wire) 19 Diameter of single wires 0,15 mm Onductor crosssection (wire) 0,34 mm² Material ronductor wire Stranded copper wire, bare Conductor type (wire) Strand class 5 Current load capacity (standard) to DIN VDE 0298-4 Current load capacity (standard) to DIN VDE 0298-4 Current load capacity min. wire 4,5 A Electrical resistance line constant wire 57 Ω/km @ 20 °C Nominal voltage power (wire - shield) 2 kV @ 60 s Power frequency withstand voltage power (wire - shield) 2 kV @ 60 s AC withstand voltage power (wire - wire) 2 kV @ 60 s Min. operating temperature (static) -30 °C Max. operating temperature (static) -30 °C Max. operating temperature (mixed) 80 °C Operating temperature max. (dynamic) 5° C Operating temperature max. (dynamic) 80 °C Operating temperature m	Tolerance outer diameter (sheath)	± 5 %
Outer diameter insulation 1,25 mm Outer diameter tolerance core insulation ± 5 % Shore hardness wire insulation 45 ± 5 Shore D Material properties wire insulation good machinability Ingredient freeness wire insulation lead-free, cadmium-free, CFC-free, silicone-free Amount strands (wire) 19 Diameter of single wires 0,15 mm Conductor crosssection (wire) 0,34 mm² Material conductor wire Stranded copper wire, bare Conductor type (wire) Strand class 5 Current load capacity (standard) to DIN VDE 0298-4 Current load capacity min. wire 4,5 A Electrical resistance line constant wire 57 Ω/km @ 20 °C Nominal voltage power AC max. 300 V AC withstand voltage power (wire - shield) 2 kV @ 60 s Power frequency withstand voltage power (wire - wire) 2 kV @ 60 s Min. operating temperature (fixed) 30 °C Max. operating temperature (fixed) 80 °C Operating temperature (fixed) 80 °C Operating temperature max. (dynamic) -5 °C Operating temperature max. (dynamic)	Material wire insulation	PVC
Outer diameter tolerance core insulation ± 5 % Shore hardness wire insulation 45 ± 5 Shore D Material properties wire insulation good machinability Ingredient freeness wire insulation lead-free, cadmium-free, CFC-free, silicone-free Amount strands (wire) 19 Diameter of single wires 0.15 mm Conductor crosssection (wire) 0.34 mm² Material conductor wire Stranded copper wire, bare Conductor type (wire) Strand class 5 Current load capacity (standard) to DIN VDE 0298-4 Current load capacity min. wire 4,5 A Electrical resistance line constant wire 57 Ω/km @ 20 °C Nominal voltage power AC max. 300 V AC withstand voltage power (wire - shield) 2 kV @ 60 s Power frequency withstand voltage power (wire - wire) 2 kV @ 60 s AC withstand voltage power (wire - wire) 2 kV @ 60 s Min. operating temperature (stixed) 30 °C Max. operating temperature (stixed) 80 °C Operating temperature min. (dynamic) -5 °C Operating temperature max. (dynamic) 80 °C UV resistance DIN EN ISO 4892-2 A Flame r	Amount wires	5
Shore hardness wire insulation 45 ± 5 Shore D Material properties wire insulation good machinability Ingredient freeness wire insulation lead-free, cadmium-free, CFC-free, silicone-free Amount strands (wire) 19 Diameter of single wires 0,15 mm Conductor crosssection (wire) 0,34 mm² Material conductor wire Stranded copper wire, bare Conductor type (wire) Strand class 5 Current load capacity (standard) to DIN VDE 0298-4 Current load capacity min. wire 4,5 A Electrical resistance line constant wire 57 Ω/km @ 20 °C Nominal voltage power (wire - shield) 2 kV @ 60 s Power frequency withstand voltage power (wire - shield) 2 kV @ 60 s Min. operating temperature (static) -30 °C Max. operating temperature (fixed) 80 °C Operating temperature min. (dynamic) 5° °C Operating temperature max. (dynamic) 80 °C UV resistance DIN EN ISO 4892-2 A Flame resistance Good, application-related testing Oil resistance DIN EN 60811-404 Good, application-related testing	Outer diameter insulation	1,25 mm
Material properties wire insulation good machinability Ingredient freeness wire insulation lead-free, cadmium-free, CFC-free, silicone-free Amount strands (wire) 19 Diameter of single wires 0,15 mm Conductor crosssection (wire) 0,34 mm² Material conductor wire Stranded copper wire, bare Conductor type (wire) Strand class 5 Current load capacity (standard) to DIN VDE 0298-4 Current load capacity min. wire 4,5 A Electrical resistance line constant wire 57 Ω/km @ 20 °C Nominal voltage power AC max. 300 V AC withstand voltage power (wire - shield) 2 kV @ 60 s Power frequency withstand voltage power (wire - shield) 2 kV @ 60 s AC withstand voltage power (wire - wire) 2 kV @ 60 s Min. operating temperature (static) -30 °C Max. operating temperature (ised) 80 °C Operating temperature min. (dynamic) -5 °C Operating temperature max. (dynamic) -5 °C Oper	Outer diameter tolerance core insulation	± 5 %
Ingredient freeness wire insulation lead-free, cadmium-free, CFC-free, silicone-free Amount strands (wire) 19 Diameter of single wires 0,15 mm Conductor crosssection (wire) 0,34 mm² Material conductor wire Stranded copper wire, bare Conductor type (wire) Strand class 5 Current load capacity (standard) to DIN VDE 0298-4 Current load capacity (standard) to DIN VDE 0298-4 Current load capacity min. wire 4,5 A Electrical resistance line constant wire 57 Ω/km @ 20 °C Nominal voltage power AC max. 300 V AC withstand voltage power (wire - shield) 2 kV @ 60 s Power frequency withstand voltage power (wire - wire) 2 kV @ 60 s AC withstand voltage power (wire - wire) 2 kV @ 60 s Min. operating temperature (static) -30 °C Max. operating temperature (fixed) 80 °C Operating temperature min. (dynamic) -5 °C Operating temperature max. (dynamic) 80 °C UV resistance DIN EN ISO 4892-2 A Flame resistance Good, application-related testing Gasoline resistance DIN EN 60811-404 Good, application-related testing Gil resistance DIN EN 60811-404 Good, application-related testing	Shore hardness wire insulation	45 ± 5 Shore D
Amount strands (wire) 19 Diameter of single wires 0,15 mm Conductor crosssection (wire) 0,34 mm² Material conductor wire Stranded copper wire, bare Conductor type (wire) Strand class 5 Current load capacity (standard) to DIN VDE 0298-4 Current load capacity min. wire 4,5 A Electrical resistance line constant wire 57 Ω/km @ 20 °C Nominal voltage power AC max. 300 V AC withstand voltage power (wire - shield) 2 kV @ 60 s Power frequency withstand voltage power (wire - shield) 2 kV @ 60 s AC withstand voltage power (wire - wire) 2 kV @ 60 s Min. operating temperature (static) -30 °C Max. operating temperature (ixed) 80 °C Operating temperature min. (dynamic) -5 °C Operating temperature max. (dynamic) 80 °C UV resistance DIN EN ISO 4892-2 A Flame resistance EIC 60332-2-2 UL 1581 § 1090 UL 1581 § 1100 FT2 chemical resistance Good, application-related testing Gil resistance DIN EN 60811-404 Good, application-related testing Oil resistance DIN EN 60811-404 Good, application-related testing	Material properties wire insulation	good machinability
Diameter of single wires O,15 mm Conductor crosssection (wire) O,34 mm² Material conductor wire Stranded copper wire, bare Conductor type (wire) Strand class 5 Current load capacity (standard) to DIN VDE 0298-4 Current load capacity min. wire 4,5 A Electrical resistance line constant wire 57 Ω/km @ 20 °C Nominal voltage power AC max. 300 V AC withstand voltage power (wire - shield) AC withstand voltage power (wire - wire) AC wit	Ingredient freeness wire insulation	lead-free, cadmium-free, CFC-free, silicone-free
Conductor crosssection (wire) 0,34 mm² Material conductor wire Stranded copper wire, bare Conductor type (wire) Strand class 5 Current load capacity (standard) to DIN VDE 0298-4 Current load capacity min. wire 4,5 A Electrical resistance line constant wire 57 Ω/km @ 20 °C Nominal voltage power AC max. 300 V AC withstand voltage power (wire - shield) 2 kV @ 60 s Power frequency withstand voltage power (wire - wire) 2 kV @ 60 s AC withstand voltage power (wire - wire) 2 kV @ 60 s Min. operating temperature (static) -30 °C Max. operating temperature (fixed) 80 °C Operating temperature max. (dynamic) -5 °C Operating temperature max. (dynamic) 80 °C UV resistance DIN EN ISO 4892-2 A Flame resistance IEC 60332-2-2 UL 1581 § 1090 UL 1581 § 1100 FT2 chemical resistance Good, application-related testing Gil resistance DIN EN 60811-404 Good, application-related testing Oil resistance DIN EN 60811-404 Good, application-related testing	Amount strands (wire)	19
Material conductor wire Stranded copper wire, bare Conductor type (wire) Strand class 5 Current load capacity (standard) to DIN VDE 0298-4 Current load capacity min. wire 4,5 A Electrical resistance line constant wire 57 Ω/km @ 20 °C Nominal voltage power AC max. 300 V AC withstand voltage power (wire - shield) 2 kV @ 60 s Power frequency withstand voltage power (wire - wire) 2 kV @ 60 s AC withstand voltage power (wire - wire) 2 kV @ 60 s Min. operating temperature (static) -30 °C Max. operating temperature (fixed) 80 °C Operating temperature min. (dynamic) -5 °C Operating temperature max. (dynamic) 80 °C UV resistance DIN EN ISO 4892-2 A Flame resistance IEC 60332-2-2 UL 1581 § 1090 UL 1581 § 1100 FT2 chemical resistance Good, application-related testing Gasoline resistance Good, application-related testing Oil resistance DIN EN 60811-404 Good, application-related testing	Diameter of single wires	0,15 mm
Conductor type (wire) Strand class 5 Current load capacity (standard) to DIN VDE 0298-4 Current load capacity min. wire 4,5 A Electrical resistance line constant wire 57 Ω/km @ 20 °C Nominal voltage power AC max. 300 V AC withstand voltage power (wire - shield) 2 kV @ 60 s Power frequency withstand voltage power (wire - wire) 2 kV @ 60 s AC withstand voltage power (wire - wire) 2 kV @ 60 s Min. operating temperature (static) 30 °C Max. operating temperature (fixed) 80 °C Operating temperature min. (dynamic) 5° C Operating temperature max. (dynamic) 80 °C UV resistance DIN EN ISO 4892-2 A Flame resistance Good, application-related testing Gasoline resistance DIN EN 60811-404 Good, application-related testing Oil resistance DIN EN 60811-404 Good, application-related testing	Conductor crosssection (wire)	0,34 mm ²
Current load capacity (standard) to DIN VDE 0298-4 Current load capacity min. wire 4,5 A Electrical resistance line constant wire 57 Ω/km @ 20 °C Nominal voltage power AC max. 300 V AC withstand voltage power (wire - shield) 2 kV @ 60 s Power frequency withstand voltage power (wire - wire) 2 kV @ 60 s AC withstand voltage power (wire - wire) 2 kV @ 60 s Min. operating temperature (static) -30 °C Max. operating temperature (fixed) 80 °C Operating temperature min. (dynamic) -5 °C Operating temperature max. (dynamic) 80 °C UV resistance DIN EN ISO 4892-2 A Flame resistance IEC 60332-2-2 UL 1581 § 1090 UL 1581 § 1100 FT2 Chemical resistance Good, application-related testing Gasoline resistance Good, application-related testing Oil resistance DIN EN 60811-404 Good, application-related testing	Material conductor wire	Stranded copper wire, bare
Current load capacity min. wire 4,5 A Electrical resistance line constant wire 57 Ω/km @ 20 °C Nominal voltage power AC max. 300 V AC withstand voltage power (wire - shield) 2 kV @ 60 s Power frequency withstand voltage power (wire - wire) 2 kV @ 60 s AC withstand voltage power (wire - wire) 2 kV @ 60 s Min. operating temperature (static) -30 °C Max. operating temperature (fixed) 80 °C Operating temperature min. (dynamic) -5 °C Operating temperature max. (dynamic) 80 °C UV resistance DIN EN ISO 4892-2 A Flame resistance IEC 60332-2-2 UL 1581 § 1090 UL 1581 § 1100 FT2 chemical resistance Good, application-related testing Gasoline resistance DIN EN 60811-404 Good, application-related testing	Conductor type (wire)	Strand class 5
Electrical resistance line constant wire 57 Ω/km @ 20 °C Nominal voltage power AC max. 300 V AC withstand voltage power (wire - shield) 2 kV @ 60 s Power frequency withstand voltage power (wire - shield) 2 kV @ 60 s AC withstand voltage power (wire - wire) 2 kV @ 60 s Min. operating temperature (static) -30 °C Max. operating temperature (fixed) 80 °C Operating temperature min. (dynamic) -5 °C Operating temperature max. (dynamic) 80 °C UV resistance DIN EN ISO 4892-2 A Flame resistance IEC 60332-2-2 UL 1581 § 1090 UL 1581 § 1100 FT2 chemical resistance Good, application-related testing Gasoline resistance DIN EN 60811-404 Good, application-related testing Oil resistance DIN EN 60811-404 Good, application-related testing	Current load capacity (standard)	to DIN VDE 0298-4
Nominal voltage power AC max. AC withstand voltage power (wire - shield) 2 kV @ 60 s Power frequency withstand voltage power (wire - gacket) AC withstand voltage power (wire - wire) 2 kV @ 60 s AC withstand voltage power (wire - wire) 2 kV @ 60 s Min. operating temperature (static) 30 °C Max. operating temperature (fixed) 80 °C Operating temperature min. (dynamic) -5 °C Operating temperature max. (dynamic) 80 °C UV resistance DIN EN ISO 4892-2 A Flame resistance IEC 60332-2-2 UL 1581 § 1090 UL 1581 § 1100 FT2 chemical resistance Good, application-related testing Gasoline resistance DIN EN 60811-404 Good, application-related testing DIN EN 60811-404 Good, application-related testing	Current load capacity min. wire	4,5 A
AC withstand voltage power (wire - shield) Power frequency withstand voltage power (wire - jacket) 2 kV @ 60 s AC withstand voltage power (wire - wire) 2 kV @ 60 s Min. operating temperature (static) 30 °C Max. operating temperature (fixed) 80 °C Operating temperature min. (dynamic) 5 °C Operating temperature max. (dynamic) 80 °C UV resistance DIN EN ISO 4892-2 A Flame resistance IEC 60332-2-2 UL 1581 § 1090 UL 1581 § 1100 FT2 chemical resistance Good, application-related testing Oil resistance DIN EN 60811-404 Good, application-related testing Oil resistance DIN EN 60811-404 Good, application-related testing	Electrical resistance line constant wire	57 Ω/km @ 20 °C
Power frequency withstand voltage power (wire - jacket) AC withstand voltage power (wire - wire) 2 kV @ 60 s Min. operating temperature (static) 30 °C Max. operating temperature (fixed) Operating temperature min. (dynamic) -5 °C Operating temperature max. (dynamic) 80 °C UV resistance DIN EN ISO 4892-2 A Flame resistance IEC 60332-2-2 UL 1581 § 1090 UL 1581 § 1100 FT2 chemical resistance Good, application-related testing Gasoline resistance DIN EN 60811-404 Good, application-related testing	Nominal voltage power AC max.	300 V
(wire - jacket) AC withstand voltage power (wire - wire) AC withstand voltage power (wire - wire) Min. operating temperature (static) AS °C Max. operating temperature (fixed) Operating temperature min. (dynamic) Operating temperature max. (dynamic) Operating temperature max. (dynamic) BO °C UV resistance DIN EN ISO 4892-2 A Flame resistance IEC 60332-2-2 UL 1581 § 1090 UL 1581 § 1100 FT2 chemical resistance Good, application-related testing Gasoline resistance DIN EN 60811-404 Good, application-related testing Oil resistance DIN EN 60811-404 Good, application-related testing	AC withstand voltage power (wire - shield)	2 kV @ 60 s
Min. operating temperature (static) Max. operating temperature (fixed) Operating temperature min. (dynamic) Operating temperature max. (dynamic) Operating temperature max. (dynamic) 80 °C UV resistance DIN EN ISO 4892-2 A Flame resistance IEC 60332-2-2 UL 1581 § 1090 UL 1581 § 1100 FT2 chemical resistance Good, application-related testing Gasoline resistance DIN EN 60811-404 Good, application-related testing	, , , , , , , , , , , , , , , , , , , ,	2 kV @ 60 s
Max. operating temperature (fixed) 80 °C Operating temperature min. (dynamic) -5 °C Operating temperature max. (dynamic) 80 °C UV resistance DIN EN ISO 4892-2 A Flame resistance IEC 60332-2-2 UL 1581 § 1090 UL 1581 § 1100 FT2 chemical resistance Good, application-related testing Gasoline resistance Good, application-related testing Oil resistance DIN EN 60811-404 Good, application-related testing	AC withstand voltage power (wire - wire)	2 kV @ 60 s
Operating temperature min. (dynamic) Operating temperature max. (dynamic) 80 °C UV resistance DIN EN ISO 4892-2 A Flame resistance IEC 60332-2-2 UL 1581 § 1090 UL 1581 § 1100 FT2 chemical resistance Good, application-related testing Gasoline resistance Good, application-related testing Oil resistance DIN EN 60811-404 Good, application-related testing	Min. operating temperature (static)	-30 °C
Operating temperature max. (dynamic) 80 °C UV resistance DIN EN ISO 4892-2 A Flame resistance IEC 60332-2-2 UL 1581 § 1090 UL 1581 § 1100 FT2 chemical resistance Good, application-related testing Gasoline resistance Good, application-related testing Oil resistance DIN EN 60811-404 Good, application-related testing	Max. operating temperature (fixed)	80 °C
UV resistance DIN EN ISO 4892-2 A Flame resistance IEC 60332-2-2 UL 1581 § 1090 UL 1581 § 1100 FT2 chemical resistance Good, application-related testing Gasoline resistance Good, application-related testing Oil resistance DIN EN 60811-404 Good, application-related testing	Operating temperature min. (dynamic)	-5 °C
Flame resistance IEC 60332-2-2 UL 1581 § 1090 UL 1581 § 1100 FT2 chemical resistance Good, application-related testing Gasoline resistance Good, application-related testing Oil resistance DIN EN 60811-404 Good, application-related testing	Operating temperature max. (dynamic)	80 °C
chemical resistance Good, application-related testing Gasoline resistance Good, application-related testing Oil resistance DIN EN 60811-404 Good, application-related testing	UV resistance	DIN EN ISO 4892-2 A
Gasoline resistance Good, application-related testing Oil resistance DIN EN 60811-404 Good, application-related testing	Flame resistance	IEC 60332-2-2 UL 1581 § 1090 UL 1581 § 1100 FT2
Gasoline resistance Good, application-related testing Oil resistance DIN EN 60811-404 Good, application-related testing	chemical resistance	Good, application-related testing
Oil resistance DIN EN 60811-404 Good, application-related testing	Gasoline resistance	
Bending radius (fixed) 10 x Outer diameter		