

M12 female recept. A-cod. shielded rear

PUR 4x0.34 shielded bk UL/CSA+drag ch. 1.5m


Flange female M12, 4-pole shielded Rear mounting

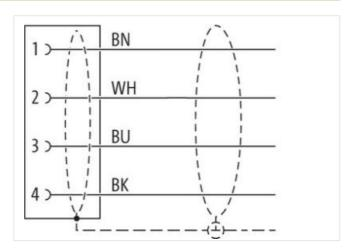
Further cable lengths on request.

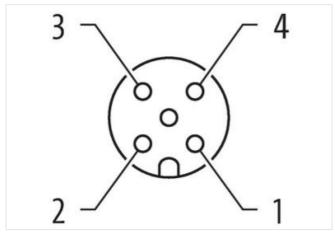
The resistance to aggressive media should be individually tested for your application. Further details on request.

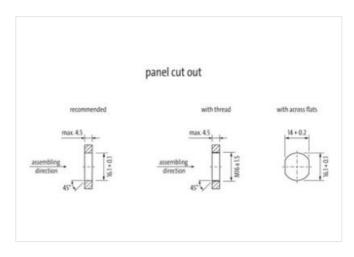
Link to Product

Illustration









Product may differ from Image











Cable length

1,5 m

Side 1

Tightening torque 0,6 Nm



stay connected

| Mounting method | inserted, screwed |
|---|----------------------|
| Coating contact | gold plated |
| Family construction form | M12 |
| Thread | M12 x 1 |
| Coding | A |
| Material contact | Copper alloy |
| Material | Brass |
| No. of poles | 4 |
| Degree of protection (EN IEC 60529) | IP67 |
| Side 2 | |
| Stripping length (jacket) | 20 mm |
| Coating contact | gold plated |
| Commercial data | |
| | 07070000 |
| ECLASS-6.0 | 27279220 |
| ECLASS-6.1 ECLASS-7.0 | 27279220 27440103 |
| ECLASS-7.0 ECLASS-8.0 | 27440103 27440103 |
| ECLASS-8.0 ECLASS-9.0 | |
| ECLASS-9.0 ECLASS-10.1 | 27440103 27440103 |
| ECLASS-10.1 | 27440103 27440103 |
| ECLASS-11.1 ECLASS-12.0 | 27440103 27440103 |
| ETIM-5.0 | EC001855 |
| customs tariff number | 85444290 |
| GTIN | 4048879521017 |
| Packaging unit | 1 |
| | ' |
| Electrical data Supply | |
| Operating voltage AC max. | 60 V |
| Operating voltage DC max. | 60 V |
| Current operating per contact max. | 4 A |
| Diagnostics | |
| Status indication LED | no |
| Installation Connection | |
| | 20 mm |
| Stripping length (jacket) Mounting set | M16 x 1.5 |
| Width across flats | SW19 |
| | SWID |
| Device protection Electrical | |
| Protection NEMA | 3, 4, 6P |
| Additional condition protection degree | inserted, screwed |
| Pollution Degree | 3 |
| Rated surge voltage | 1,5 kV |
| Material group (IEC 60664-1) | l . |
| Mechanical data Material data | |
| Coating locking | nickel plated |
| Coating of fitting | nickel plated |
| Material gasket | FKM |
| Locking material | Brass |
| Material screw connection | Brass |
| Mechanical data Mounting data | |
| Mounting method | Schraubgewinde |
| Looking techniques | Schraubgewinde |
| Environmental characteristics Climati | c |
| | |

The information in this Product-PDF has been compiled with the utmost care. Liability for the correctness completeness and topicality of the information is restricted to gross negligence. Version: 2024-05-19



-25 °C Operating temperature min. 85 °C Operating temperature max. Additional condition temperature range depending on cable quality Important installation notes Note on strain relief Protect the connectors by suitable measures from mechanical loads, e.g. by the usage of cable ties. Attention: Observe the permissible bending radii when laying cables, as the IP protection class can be Note on bending radius endangered by excessive bending forces. **Approvals** UL 50E yes Installation | Cable Cable identification 641 3 Cable Type Jacket Color black Type of Certificate cURus Amount stranding 1 Stranding 4 wires twisted Cable shielding (type) copper braid, tinned Cable shielding (coverage) 80 % Banding Fleece, Foil wire arrangement brown, black, blue, white Cable weigth 50,6 g/m Material jacket PUR Shore hardness jacket 90 ± 5 Shore A Freedom from ingredients (jacket) lead-free, cadmium-free, CFC-free, halogen-free, silicone-free Outer-diameter (jacket) 5,3 mm Tolerance outer diameter (sheath) ±5% Material wire insulation PP Amount wires 4 Outer diameter insulation 1.25 mm Outer diameter tolerance core insulation ±5% Shore hardness wire insulation 70 ± 5 Shore D Ingredient freeness wire insulation lead-free, cadmium-free, CFC-free, halogen-free, silicone-free Amount strands (wire) 42 Diameter of single wires 0,1 mm Conductor crosssection (wire) 0,34 mm² Stranded copper wire, bare Material conductor wire Conductor type (wire) strand class 6 Traversing distance (C-track) 5 m @ 25 °C | horizontal Nominal voltage AC max. 300 V Current load capacity (standard) to DIN VDE 0298-4 Current load capacity min. wire 4,8 A Electrical resistance line constant wire 57 Ω/km @ 20 °C AC withstand voltage (wire - wire) 2 kV @ 60 s Power frequency withstand voltage (wire 2 kV @ 60 s iacket) AC withstand voltage (wire - shield) 2 kV @ 60 s Min. operating temperature (static) -40 °C Max. operating temperature (fixed) 80 °C / 90 °C @ 10000 h Operation Operating temperature min. (dynamic) -25 °C Operating temperature max. (dynamic) 80 °C / 90 °C @ 10000 h Operation UV resistance DIN EN ISO 4892-2 A Flame resistance IEC 60332-2-2 | UL 1581 § 1090 | UL 1581 § 1100 FT2 chemical resistance Good, application-related testing

Liability for the correctness completeness and topicality of the information is restricted to gross negligence. Version: 2024-05-19



| Gasoline resistance | Good, application-related testing |
|--------------------------|--|
| Oil resistance | DIN EN 60811-404 Good, application-related testing |
| Bending radius (fixed) | 5 x Outer diameter |
| Bending radius (dynamic) | 10 x Outer diameter |
| Travel speed (C-track) | 5 Mio. @ 25 °C |
| No. of torsion cycles | 2 Mio. |
| Torsion stress | ± 30 °/m |
| Torsion speed | 35 cycles/min |