


M12 female 90° A-cod. with cable shielded

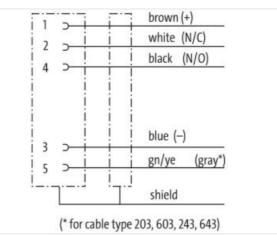
PVC 5x0.34 shielded bk UL/CSA 25m

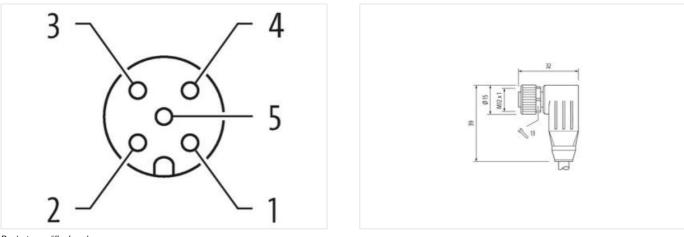
Female 90° M12, 5-pole shielded with cable sleeves Plastic housings with good resistance against chemicals and oils. The resistance to aggressive media should be individually tested for your application. Further details on request. Further cable lengths on request.

Link to Product

Illustration







Product may differ from Image



Cable length

Side 1

Tightening torque

The information in this Product-PDF has been compiled with the utmost care. Liability for the correctness completeness and topicality of the information is restricted to gross negligence. Version: 2024-04-18

25 m

0,6 Nm

Murrelektronik GmbH | Office Park 4, 4.OG/Top A.45 | 1300 Wien-Flughafen | Fon +43 1 706 45 25-0 | Fax +43 1 706 45 25-300 | shop@murrelektronik.at | shop.murrelektronik.at



Mounting method	inserted, screwed
Coating contact	gold plated
Family construction form	M12
Thread	M12 x 1
Coding	A
Material contact	Copper alloy
Material	PUR
No. of poles	5
Width across flats	SW13
Degree of protection (EN IEC 60529)	IP65, IP66K, IP67
Side 2	
Stripping length (jacket)	20 mm
Coating contact	gold plated
Commercial data	
ECLASS-6.0	27279218
ECLASS-7.0	27279218
ECLASS-8.0	27279218
ECLASS-9.0	27060311
ECLASS-10.1	27060311
ECLASS-11.1	27060311
ECLASS-12.0	27060311
ETIM-5.0	EC001855
customs tariff number	85444290
GTIN	4048879670555
Packaging unit	1
Electrical data Supply	
Operating voltage AC max.	60 V
Operating voltage DC max.	60 V
Operating voltage AC (UL-listed)	30 V
Operating voltage DC (UL-listed)	30 V
Current operating per contact max.	4 A
Diagnostics	
Status indication LED	no
Installation Connection	
Stripping length (jacket)	20 mm
Mounting set	M12 x 1
Device protection Electrical	
Additional condition protection degree	inserted, screwed
Pollution Degree	3
Rated surge voltage	1,5 kV
Material group (IEC 60664-1)	
Mechanical data	
Contour for corrugated hose	without
Mechanical data Material data	
Coating locking	Nickeled
Coating of fitting	nickel plated
	FKM
Material gasket	
Material gasket Locking material	Zinc die-casting
	Zinc die-casting Zinc die-casting

The information in this Product-PDF has been compiled with the utmost care. Liability for the correctness completeness and topicality of the information is restricted to gross negligence. Version: 2024-04-18

Murrelektronik GmbH | Office Park 4, 4.OG/Top A.45 | 1300 Wien-Flughafen | Fon +43 1 706 45 25-0 | Fax +43 1 706 45 25-300 | shop@murrelektronik.at | shop.murrelektronik.at



Mounting method inserted, screwed, Shaking protection Environmental characteristics | Climatic Operating temperature min. -25 °C Operating temperature max. 85 °C Additional condition temperature range depending on cable quality Conformity Product standard DIN EN 61076-2-101 (M12) Installation | Cable Cable identification 603 Cable Type 1 Jacket Color black Type of Certificate cURus Amount stranding Stranding 5 wires around Core filler twisted Cable shielding (type) copper braid, tinned Cable shielding (coverage) 80 % Banding Fleece, Foil Filler yes wire arrangement brown, black, blue, white, gray Cable weigth 68,2 g/m Material jacket PVC Shore hardness jacket 85 ± 5 Shore A Freedom from ingredients (jacket) lead-free, cadmium-free, CFC-free, silicone-free Outer-diameter (jacket) 5,6 mm Tolerance outer diameter (sheath) ±5% Material wire insulation PVC Amount wires 5 Outer diameter insulation 1,25 mm Outer diameter tolerance core insulation ±5% Shore hardness wire insulation 45 ± 5 Shore D Material properties wire insulation good machinability Ingredient freeness wire insulation lead-free, cadmium-free, CFC-free, silicone-free Amount strands (wire) 19 Diameter of single wires 0,15 mm Conductor crosssection (wire) 0,34 mm² Material conductor wire Stranded copper wire, bare Conductor type (wire) Strand class 5 Current load capacity (standard) to DIN VDE 0298-4 Current load capacity min. wire 4,5 A Electrical resistance line constant wire 57 Ω/km @ 20 °C Nominal voltage power AC max. 300 V AC withstand voltage power (wire - shield) 2 kV @ 60 s Power frequency withstand voltage power 2 kV @ 60 s (wire - jacket) AC withstand voltage power (wire - wire) 2 kV @ 60 s Min. operating temperature (static) -30 °C Max. operating temperature (fixed) 80 °C Operating temperature min. (dynamic) -5 °C Operating temperature max. (dynamic) 80 °C UV resistance DIN EN ISO 4892-2 A Flame resistance UL 1581 § 1090 | UL 1581 § 1100 FT2 | IEC 60332-2-2 chemical resistance Good, application-related testing

The information in this Product-PDF has been compiled with the utmost care.

Gasoline resistance

Liability for the correctness completeness and topicality of the information is restricted to gross negligence. Version: 2024-04-18

Murrelektronik GmbH | Office Park 4, 4.OG/Top A.45 | 1300 Wien-Flughafen | Fon +43 1 706 45 25-0 | Fax +43 1 706 45 25-300 | shop@murrelektronik.at | shop.murrelektronik.at

Good, application-related testing



Oil resistance

Good, application-related testing | DIN EN 60811-404

Bending radius (fixed)

10 x Outer diameter

The information in this Product-PDF has been compiled with the utmost care. Liability for the correctness completeness and topicality of the information is restricted to gross negligence. Version: 2024-04-18

Murrelektronik GmbH | Office Park 4, 4.OG/Top A.45 | 1300 Wien-Flughafen | Fon +43 1 706 45 25-0 | Fax +43 1 706 45 25-300 | shop@murrelektronik.at | shop.murrelektronik.at