

M12 female 0° A-cod. screw terminal

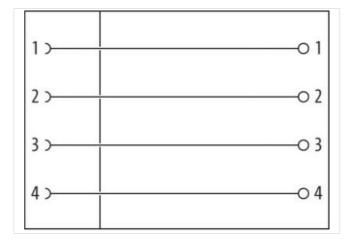
4-pol., max. 0,75mm², 6 - 8 mm

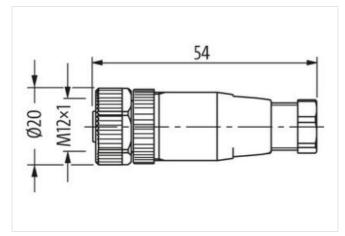
Female straight M12, 4-pole Screw terminals Sealing range (cable Ø): 6...8 mm Plastic housings with good resistance against chemicals and oils. The resistance to aggressive media should be individually tested for your application. Further details on request.

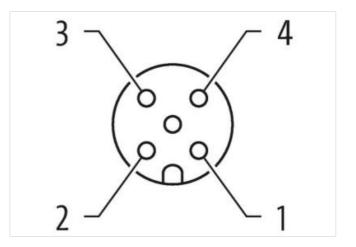
Link to Product

Illustration









Product may differ from Image

c **FL**° us

Cido 1

Side 1		
Family construction form	M12	
Degree of protection (EN IEC 60529)	IP67	
Commercial data		
ECLASS-6.0	27279221	

The information in this Product-PDF has been compiled with the utmost care. Liability for the correctness completeness and topicality of the information is restricted to gross negligence. Version: 2024-05-20

Murrelektronik GmbH | Office Park 4, 4.OG/Top A.45 | 1300 Wien-Flughafen | Fon +43 1 706 45 25-0 | Fax +43 1 706 45 25-300 | shop@murrelektronik.at | shop.murrelektronik.at



ECLASS-7.0	27440104	
ECLASS-8.0	27440104	
ECLASS-9.0	27440102	
ECLASS-10.1	27440102	
ECLASS-11.1	27440102	
ECLASS-12.0	27440116	
ETIM-5.0	EC002635	
customs tariff number	85366990	
GTIN	4048879201544	
Packaging unit	1	
Electrical data Supply		
Operating voltage AC max.	250 V	
Operating voltage DC max.	250 V	
Current operating per contact max.	4 A	
Installation		
Connection cross section max.	0,75 mm²	
Installation Connection		
Tightening torque	0,6 Nm	
Device protection Electrical		
Additional condition protection degree	inserted, screwed	
Mechanical data Mounting data		
Mounting method	inserted, screwed, Shaking protection	
Clamping range min.	6 mm	
Clamping range max.	8 mm	
Height	54 mm	
Width	20 mm	
Depth	20 mm	
Environmental characteristics Climatic		
Operating temperature min.	-40 °C	
Operating temperature max.	85 °C	
Important installation notes		
Note on strain relief	Protect the connectors by suitable measures from mechanical loads, e.g. by the usage of cable ties.	
Note on bending radius	Attention: Observe the permissible bending radii when laying cables, as the IP protection class can be endangered by excessive bending forces.	

The information in this Product-PDF has been compiled with the utmost care. Liability for the correctness completeness and topicality of the information is restricted to gross negligence. Version: 2024-05-20

Murrelektronik GmbH | Office Park 4, 4.OG/Top A.45 | 1300 Wien-Flughafen | Fon +43 1 706 45 25-0 | Fax +43 1 706 45 25-300 | shop@murrelektronik.at | shop.murrelektronik.at