

stay connected

M12 male 0° A-cod. IDC

4-pol., 0.5 - 1.0mm², 5,5 - 8mm

Male straight M12, 4-pole **IDC** terminals

Connection cross section: 0.5...1.0 mm²

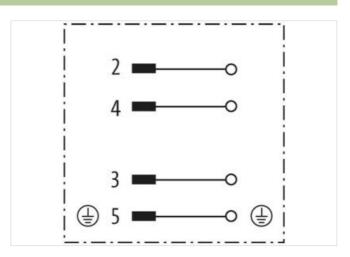
Art-No. 7005 - M12 Lite - (plastic hexagonal screw) on request Plastic housings with good resistance against chemicals and oils.

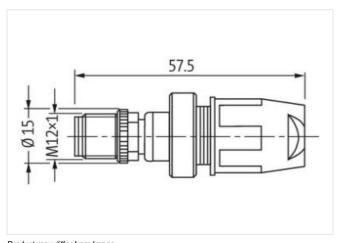
The resistance to aggressive media should be individually tested for your application. Further details on request.

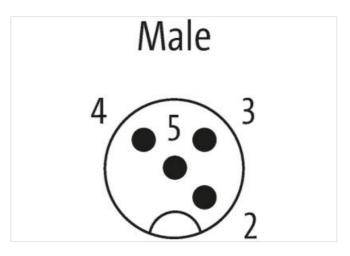
Link to Product

Illustration









Product may differ from Image

Side 1			
Family construction form	M12		
Degree of protection (EN IEC 60529)	IP67		
Commercial data			
ECLASS-6.0	27279221		
ECLASS-6.1	27260702		
ECLASS-7.0	27440102		
ECLASS-8.0	27440102		

The information in this Product-PDF has been compiled with the utmost care.

Liability for the correctness completeness and topicality of the information is restricted to gross negligence. Version: 2024-05-11



ECLASS-9.0	27440116			
ECLASS-10.1	27440102			
ECLASS-11.1	27440102			
ECLASS-12.0	27440116			
ETIM-5.0	EC002635			
customs tariff number	85366990			
GTIN	4048879201803			
Packaging unit	1			
Electrical data Supply				
Operating voltage AC max.	32 V			
Operating voltage DC max.	32 V			
Current operating per contact max.	4 A			
Installation				
Connection cross section min.	0,5 mm ²			
Connection cross section max.	1 mm²			
Single wire diameter min.	0,1 mm			
Installation Connection				
Wire insulation diameter min.	1,6 mm			
Wire insulation diameter max.	2 mm			
Tightening torque	0,6 Nm			
Device protection Electrical				
Additional condition protection degree	inserted, screwed			
Mechanical data Mounting data				
Mounting method	inserted, screwed, Shaking protection			
Clamping range min.	5,5 mm			
Clamping range max.	8 mm			
Height	57,3 mm			
Width	22 mm			
Depth	22 mm			
Environmental characteristics Climati	c			
Operating temperature min.	-25 °C			
Operating temperature max.	85 °C			
Important installation notes				
Note on strain relief	Protect the connectors by suitable measures from mechanical loads, e.g. by the usage of cable ties.			
Note on bending radius	Attention: Observe the permissible bending radii when laying cables, as the IP protection class can be			

endangered by excessive bending forces.