

M12 female 0° A-cod. with cable

PUR 5x0.34 ye UL/CSA+robot+drag ch. 1.5m

Female straight M12, 5-pole

A-coded

Art-No. 7005 - M12 Lite - (plastic hexagonal screw) on request


Plastic housings with good resistance against chemicals and oils.


The resistance to aggressive media should be individually tested for your application. Further details on request.

Further cable lengths on request.

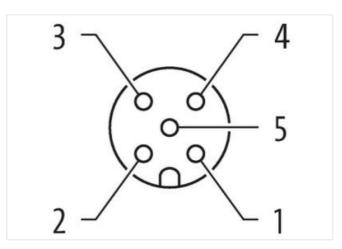
Link to Product

Illustration









Product may differ from Image













Cable length

1,5 m

Side 1

Tightening torque

0,6 Nm

The information in this Product-PDF has been compiled with the utmost care.

Liability for the correctness completeness and topicality of the information is restricted to gross negligence. Version: 2024-04-19



stay connected

Mounting method	inserted, screwed
Coating contact	gold plated
Family construction form	M12
Thread	M12 x 1
suitable for corrugated tube (internal Ø)	10 mm
Coding	A
Material contact	Copper alloy
Material	PUR
No. of poles	5
Width across flats	SW13
Degree of protection (EN IEC 60529)	IP65, IP66K, IP67
Side 2	
Stripping length (jacket)	20 mm
Coating contact	gold plated
Commercial data	gold planed
ECLASS-6.0	27279218
ECLASS-7.0	27279218
ECLASS-8.0	27279218
ECLASS-9.0	27060311
ECLASS-10.1	27060311
ECLASS-11.1	27060311
ECLASS-12.0	27060311
ETIM-5.0	EC001855
customs tariff number	85444290
GTIN Packaging unit	4048879211598
Packaging unit	'
Electrical data Supply	
Operating voltage AC max.	125 V
Operating voltage DC max.	125 V
Operating voltage AC (UL-listed)	30 V
Operating voltage DC (UL-listed)	30 V
Current operating per contact max.	4 A
Diagnostics	
Status indication LED	no
Installation Connection	
Stripping length (jacket)	20 mm
Mounting set	M12 x 1
Device protection Electrical	
Additional condition protection degree	inserted, screwed
Pollution Degree	3
Rated surge voltage	1,5 kV
Material group (IEC 60664-1)	I
Mechanical data Material data	
Coating locking	safe-cover coated
Coating of fitting	nickel plated
Material gasket	FKM
Locking material	Zinc die-casting
Material screw connection	Zinc die-casting
Mechanical data Mounting data	
Mounting method	inserted, screwed, Shaking protection
Environmental characteristics Climatic	

The information in this Product-PDF has been compiled with the utmost care. Liability for the correctness completeness and topicality of the information is restricted to gross negligence. Version: 2024-04-19



stay connected

Additional condition temperature range	Operating temperature min.	-25 °C
Additional condition temperature range	Operating temperature max.	85 °C
Control standard DN EN 61076-2-101 (M12) Installation (Cable) Cable identification 055 Cable information 055 Cable Type 5 Cable Type 5 Capped Certificate CulPlus Amount stranding 1 Filter yea Wear arrangement brown, black, blus, white, green-yellow No. of bending cycles (C-track) 10 Mo. @ 25 °C Cable weight 4.13 g/m Material packet PUR Freedom from ingredients (jacket) 18 do free, cadmium-fee, CPE-free, halogen-free, silicone-free Colder calmeter (gaket) 5 mm Traderance unter demander (sheath) 5 % Material wire insulation PP Outer diameter inversace once insulation 7 ± % Outer diameter inversace once insulation 7 ± % Outer diameter inversace once insulation 7 ± % Improdent forenace wire insulation 7 ± % Outer diameter inversace once insulation 7 ± % Improdent forenace wire insulation 7 ± % Members of single w	Additional condition temperature range	depending on cable quality
Installation Cable		
Cable Identification 055 Cable Type 5 Jackel Color yellow Type of Certificate cURus Amount stranding 1 Stenning 5 wires around Core filler twisted Filler yes wise arrangement brown, black, blue, white, green-yellow No. of bending cycles (C-track) 10 Mo. @ 25 °C Cable weight 41.8 g/m Material jacket PUR Shore hardness jacket 58 ± 3 Shore D Freedom from ingredients (jacket) 5 mm Freedom from ingredients (jacket) 5 mm Tolarrance outer diameter (hoult) ± 5 % Material wire insulation PP Amount wires 5 Outer diameter insulation 1.25 mm Outer diameter insulation 1.5 % Shore hardne	Product standard	DIN EN 61076-2-101 (M12)
Cable Identification 055 Cable Type 5 Jackel Color yellow Type of Certificate cURus Amount stranding 1 Stenning 5 wires around Core filler twisted Filler yes wise arrangement brown, black, blue, white, green-yellow No. of bending cycles (C-track) 10 Mo. @ 25 °C Cable weight 41.8 g/m Material jacket PUR Shore hardness jacket 58 ± 3 Shore D Freedom from ingredients (jacket) 5 mm Freedom from ingredients (jacket) 5 mm Tolarrance outer diameter (hoult) ± 5 % Material wire insulation PP Amount wires 5 Outer diameter insulation 1.25 mm Outer diameter insulation 1.5 % Shore hardne	Installation Cable	
Cable Type S		
Jacket Color Type of Certificate cURs Type of Certificate cURs Amount stranding 1 Stranding 5 wires around Core filler twisted Filler yes wire arrangement brown, back, blue, white, green-yellow No. of bending sydes (C-track) 10 Mio. @ 25 °C Cable weight 41.8 g/m Material jacket PUR Shore hardness jacket PUR Amount wires Cuter-diameter (jacket) 5 mm Tolerance outer diameter (jacket) 15 mm Colerance outer diameter (jacket) 2 5 °K Amount wires 5 Cuter diameter insulation PP Amount wires 5 Cuter diameter insulation 7 ± 5 °K Shore hardness wire insulation 1 ± 5 °K Shore hardness wire insulation 1 ± 5 °K Shore hardness wire insulation 1 ± 5 °K Amount strands (wire) 42 Diameter of single wires Outland of single		
Type of Certificate		
Amount stranding 1 Stranding 5 wires around Core filler twisted Filler yes wire arrangement brown, black, blue, white, green-yellow No. of bendring cycles (C-track) 10 Mio. @ 25 °C Gable weight 41,8 g/m Material jacket PUR Shore hardness jacket 58 ± 3 Shore D Froedom from ingredients (jacket) 58 ± 3 Shore D Froedom from ingredients (jacket) 58 ± 3 Shore D Froedom from ingredients (jacket) 58 mm Tolerance outler dameter (sheath) 5 mm Tolerance outler dameter (sheath) 5 mm Outler diameter (jacket) 5 mm Outler diameter insulation PP Amount wires 5 Some hardness wire insulation 12.5 mm Outler diameter insulation 7 4 ± 3 Shore D Shore hardness wire insulation 12.5 mm Outler diameter swire insulation 12.5 mm Outler diameter tolerance core insulgilon 5 to 7 to 8 mm Amount strands (wire) 42 Diameter of single wires 0,1 mm Conductor consection (wire) 0,3 mm Material conductor wire Stranded copper wire, bare Conductor type (wire) 1 strand (sas 6 ft) Traversing distance (C-track) 5 m @ 25 °C horizontal 1 conductor wire Conductor wire Stranded copper wire, bare Correct load capacity (sinandard) 1 to INI VDE 0298-4 Current load capacity withstand voltage prower (wire - jacket) 40 °C Max. operating temperature (ixed) 90 °C (1000 h Operation Operating temperature max. (dynamic) 10 °C @ 10000 h Operation Potential Conductor wire 1 Strand (sing e) Potential (sing		-
Stranding 5 wires around Core filler twisted Filler yes wire arrangement brown, black, blue, white, green-yellow No. of bending cycles (C-track) 10 Mio. @ 25 °C Cable weight 41,8 ym Material jacket PUR Shore hardness jacket 58 ± 3 Shore D Freedom from ingredients (jacket) lead-free, cadmium-free, CFC-free, halogen-free, silicone-free Outler-diameter (jacket) 5 mm Tolerance outler diameter (sheath) ± 5 % Material wire insulation PP Annount wires 5 Outler diameter insulation 1,25 mm Outler diameter insulation 1,25 mm Outler diameter forence once insulation 74 ± 3 Shore D Ingresient freeness wire insulation 74 ± 3 Shore D Ingresient freeness wire insulation 1,1 mm Conductor gress wire insulation 42 mm Conductor gress wire insulation 1,4 mm Annount wires 5 Candiuctor gress wire insulation 1,4 mm Conductor gress gress wire insulation 1,4 mm Conductor gress gress gress wire insulation 1,		
Filler yes wire arrangement brown, black, blue, white, green-yellow No. of bending cycles (C-track) 10 Mo. @ 25 °C Cable weigh 41.8 g/m Material jacket PUR Shore hardness jacket 92.8 1 3 Shore D Freedom from ingretients (jacket) 10 Mo. @ 25 °C Carbin weigh 41.8 g/m Material jacket PUR Shore hardness jacket 92.8 1 3 Shore D Freedom from ingretients (jacket) 10 Smm Coller-diameter (jacket) 10 Smm Coller-diameter (jacket) 10 Smm Coller-diameter (jacket) 10 Smm Coller-diameter insulation 10 PP Amount wires 10 5 Coller diameter insulation 10 PP Amount wires 10 Smm Couter diameter insulation 10 The standardes wire insulation 11 Smm Coller diameter insulation 11 Smm Coller diameter insulation 12 Smm Coller diameter insulation 12 Smm Coller diameter televases wire insulation 13 Smrands (wire) 14 Shore hardness wire insulation 14 Smrands (wire) 14 Smrands (wire) 15 Smm Conductor or sessection (wire) 16 Jammeter of single wire 17 Smranded copper wire, bare Conductor or you know		<u> </u>
wire arrangement brown, black, blue, white, green-yellow No. of bending cycles (C-track) 10 Mio. @ 25 °C 24ble weight 41.8 g/m Material jacket PUR Shore hardness jacket Freedom from ingredients (jacket) 58 ± 3 Shore D Freedom from ingredients (jacket) 5 mm Tolerance outer diameter (jacket) 5 mm Material wire insulation PP Amount wires 5 Cuter diameter insulation 1.25 mm Cuter diameter insulation 74 ± 3 Shore D Ingredient freeness wire insulation 74 ± 3 Shore D Ingredient freeness wire insulation 74 ± 3 Shore D Ingredient freeness wire insulation 1, 25 mm Cuter diameter insulation 74 ± 3 Shore D Ingredient freeness wire insulation 1, 25 mm Cuter diameter insulation 74 ± 3 Shore D Ingredient freeness wire insulation 1, 25 mm Cuter diameter insulation 7, 4 ± 3 Shore D Ingredient freeness wire insulation 1, 25 mm Cunductor crosssection (wire) 4, 2 Diameter of single wires 0, 1 mm Conductor crosssection (wire) 0, 34 mm² Curductor crosssection (wire) 5 mm @ 25 °C) (horizontal Current load capacity tearndard) 1 to DIN VIDE (298-4) Current load capacity tearndard) 1 to DIN VIDE (298-4) Current load capacity tearndard) 1 to DIN VIDE (298-4) Current load capacity tearndard) 1 to DIN VIDE (298-4) Current load capacity win, wire 4, 5 A Ellectrical resistance line constant wire 60 Qixm @ 20 °C Nominal voltage power (wire - wire) 2,5 kV @ 60 s Min. operating temperature (fixed) 0, 25 *V @ 60 s Min. operating temperature (static) 40 °C Operating temperature (static) 40 °C Operating temperature (static) 40 °C Operating temperature min. (dynamic) 60 °C 90 °C @ 10000 h Operation 7 operating temperature min. (dynamic) 7 operating temperature min. (dynamic) 80 °C 7 90 °C @ 10000 h Operation 8 operating adias (dynamic) 10 × Outer diameter 8 ond, application-related testing 10 × Outer diameter 8 ond, application-related testing 10 × Outer diameter 8 ond, of torsion cycles 1 Min. 1 Mio. 1 Torsion speed 1 No. Outer diameter		
No. of bending cycles (C-track) 10 Mio. @ 25 °C Cable weight 41.8 g/m Material Jacket PUR Shore hardness jacket 58 ± 3 Shore D Freedom from ingredients (jacket) lead-free, cadmium-free, CFC-free, halogen-free, silicone-free Outer-diameter (jacket) 5 m Tolerance outer diameter (sheath) ± 5 % Material wire insulation PP Amount wires 5 Outer diameter insulation 1,25 mm Outer diameter insulation 1,25 mm Outer diameter insulation 1,25 mm Ingredient freeness wire insulation 1,3 mm Ingredient freeness wire insulation 1,4 mm Conductor or single wires 0,1 mm Conductor or single wires 0,1 mm Con		
Cable weigth 41,8 g/m Material jacket PUR Shore hardness jacket 58 ± 3 Shore D Freedom from ingredients (jacket) lead-free, cadmium-free, CFC-free, halogen-free, silicone-free Outer-diameter (jacket) 5 mm Toflerance outer diameter (sheath) ± 5 % Material wire insulation PP Amount wires 5 Outer diameter lourance core insulation 1,25 mm Outer diameter subulation 1,25 mm Uningredient reeness wire insulation 74 ± 3 Shore D Ingredient reeness wire insulation 42 Diameter of single wires 0,1 mm Conductor reassection (wire) 42 Diameter of single wires 0,1 mm Conductor reassection (wire) 9,34 mm² Material conductor wire Stranded copper wire, bare Conductor (Chrack) 5 m @ 25 °C horizontal Current load capacity (standard) to DIN VEE (298-4 Current load capacity min. wire 4,5 A Electrical resistance line constant wire 60 Ω/m @ 20 °C Nominal voltage power (wire - wire) 2,5 kV @ 60 s		
Material jacket PUR S8 ± 3 Shore D		-
Shore hardness jacket 58 ± 3 Shore D Freedom from ingredients (jacket) lead-free, cadmium-free, CFC-free, halogen-free, silicone-free Outer-diameter (jacket) 5 mm Toderance outer diameter (shealth) ± 5 % Material wire insulation PP Amount wires 5 Outer diameter insulation 1,25 mm Outer diameter brolerance core insulation ± 5 % Shore pardness wire insulation 74 ± 3 Shore D Ingredient freeness wire insulation 74 ± 3 Shore D Ingredient freeness wire insulation 74 ± 3 Shore D Ingredient freeness wire insulation 74 ± 3 Shore D Ingredient freeness wire insulation 74 ± 3 Shore D Ingredient freeness wire insulation 74 ± 3 Shore D Ingredient freeness wire insulation 74 ± 3 Shore D Ingredient freeness wire insulation 74 ± 3 Shore D Ingredient freeness wire insulation 74 ± 3 Shore D Ingredient freeness wire insulation 74 ± 3 Shore D Ingredient freeness wire insulation 74 ± 3 Shore D Ingredient freeness wire insulation 74 ± 3 Shore D Ingredient freeness wire i		
Freedom from ingredients (jacket) lead-free, cadmium-free, CFC-free, halogen-free, silicone-free	·	
Outer-diameter (jacket) 5 mm Tolerance outer diameter (sheath) ± 5 % Material wire insulation PP Amount wires 5 Outer diameter (solarance core insulation 1,25 mm Outer diameter (solarance core insulation ± 5 % Shore hardness wire insulation 74 ± 3 Shore D Ingredient freeness wire insulation 1,25 mm Ingredient freeness wire insulation 1,25 mm Anount strands (wire) 42 Diameter of single wires 0,1 mm Conductor strance (wire) 0,34 mm² Material conductor wire Stranded copper wire, bare Conductor (Vire) strand class 6 Traversing distance (C-track) 5 m @ 25 °C horizontal Current load capacity (standard) to DIN VDE 0298-4 Current load capacity min. wire 4,5 A Electrical resistance line constant wire 60 Ω/km @ 20 °C Nominal voltage power AC max. 300 V Power frequency withstand voltage power (wire - wire) 2,5 kV @ 60 s Min. operating temperature (static) -40 °C Max. operating temperature (mix. (dynamic) </td <td>•</td> <td></td>	•	
Tolerance outer diameter (sheath) ± 5 % Material wire insulation PP Amount wires 5 Outer diameter Insulation ± 5 % Shore hardness wire insulation ± 5 % Shore Andress wire insulation 74 ± 3 Shore D Ingredient freeness wire insulation 44 ± 3 Shore D Ingredient freeness wire insulation 44 ± 2 Pamount strands (wire) 42 Diameter of single wires 0,1 mm Conductor (wire) 0.34 mm² Material conductor wire Stranded copper wire, bare Conductor type (wire) strand class 6 Traversing distance (C-track) 5 m @ 25 °C horizontal Current load capacity (standard) to DIN VDE 0298-4 Current load capacity (inim. wire) 4,5 A Electrical resistance line constant wire 40 O.Vm @ 20 °C Nominal voltage power AC max. 300 V Power frequency withstand voltage power (wire - wire) 2,5 kV @ 60 s Min. operating temperature (static) 40 °C Max. operating temperature (ixed) 80 °C / 90 °C @ 100000 h Operation Operating temperature min.		
Material wire insulation PP Amount wires 5 Outer diameter insulation 1,25 mm Outer diameter tolerance core insulation ± 5 % Shore hardness wire insulation 74 ± 3 Shore D Ingredient freeness wire insulation lead-free, cadmium-free, CFC-free, halogen-free, silicone-free Amount strands (wire) 42 Diameter of single wires 0,1 mm Conductor crosssection (wire) 0,34 mm² Material conductor wire Stranded copper wire, bare Conductor (yipe (wire) strand class 6 Traversing distance (C-track) 5 m @ 25 °C horizontal Current load capacity (standard) to DIN VDE 0298-4 Current load capacity (standard) to DIN VDE 0298-4 Current load capacity (standard) to DIN VDE 0298-4 Current load capacity (wire wire) 4,5 A Electrical resistance line constant wire 60 Ω/km @ 20 °C Nominal voltage power AC max. 300 V Power frequency withstand voltage power (wire - wire) 2,5 kV @ 60 s Min. operating temperature (istatic) 40 °C Max. operating temperature (istatic) 4		
Amount wires 5 Outer diameter insulation 1,25 mm Outer diameter loterance core insulation ± 5 % Shore hardness wire insulation 74 ± 3 Shore D Ingredient freeness wire insulation lead-free, cadmium-free, CFC-free, halogen-free, silicone-free Amount strands (wire) 42 Diameter of single wires 0,1 mm Conductor crosssection (wire) 0,34 mm² Material conductor wire Stranded copper wire, bare Conductor type (wire) strand class 6 Traversing distance (C-track) 5 m @ 25 °C horizontal Current load capacity (standard) to DIN VDE 0298-4 Current load capacity (wire) 4.5 A Electrical resistance line constant wire 60 Ωkm @ 20 °C Nominal voltage power (wire - wire) 2,5 kV @ 60 s Min. operating temperature (static) -40 °C Max. operating temperature (static) -40 °C Max. operating temperature mix. (dynamic) 25 °C Operating temperature mix. (dynamic) 80 °C / 90 °C @ 10000 h Operation Chemical resistance Good, application-related testing Gasoline resistance		
Outer diameter insulation 1,25 mm Outer diameter tolerance core insulation ± 5 % Shore hardness wire insulation 1ead-free, cadmium-free, CFC-free, halogen-free, silicone-free Amount strands (wire) 42 Diameter of single wires 0.1 mm Conductor orsssection (wire) 0,34 mm² Material conductor wire Stranded copper wire, bare Conductor type (wire) strand class 6 Traversing distance (C-track) 5 m @ 25 °C horizontal Current load capacity (standard) to DIN VDE 0298-4 Current load capacity win. wire 4,5 A Electrical resistance line constant wire 60 Ω/km @ 20 °C Nominal voltage power AC max. 300 V Power frequency withstand voltage power (wire - wire) 2,5 kV @ 60 s Min. operating temperature (static) 40 °C Max. operating temperature (fixed) 80 °C / 90 °C @ 10000 h Operation Operating temperature max. (dynamic) 2.5 °C Operating temperature max. (dynamic) 80 °C / 90 °C @ 10000 h Operation Flame resistance UL 1581 § 1909 IEC 60332-2-2 UL 1581 § 1100 FT2 chemical resistance Good, application-re		
Outer diameter tolerance core insulation ± 5 % Shore hardness wire insulation 74 ± 3 Shore D Ingredient freeness wire insulation lead-free, cadmium-free, CFC-free, halogen-free, silicone-free Amount strands (wire) 42 Diameter of single wires 0,1 mm Conductor crosssection (wire) 0,34 mm² Material conductor wire Stranded copper wire, bare Conductor type (wire) strand class 6 Traversing distance (C-track) 5 m @ 25 °C horizontal Current load capacity (standard) to DIN VDE 0298-4 Current load capacity min. wire 4,5 A Electrical resistance line constant wire 60 Ω/km @ 20 °C Nominal voltage power AC max. 300 V Power frequency withstand voltage power (wire - wire) 2,5 kV @ 60 s Min. operating temperature (static) 40 °C Max. operating temperature (fixed) 80 °C / 90 °C @ 10000 h Operation Operating temperature min. (dynamic) -25 °C Operating temperature max. (dynamic) -25 °C Operating temperature max. (dynamic) 80 °C / 90 °C @ 10000 h Operation Flame resistance UL 1581 § 1090 IEC 60332-22		
Shore hardness wire insulation 74 ± 3 Shore D Ingredient freeness wire insulation lead-free, cadmium-free, CFC-free, halogen-free, silicone-free Amount strands (wire) 42 Diameter of single wires 0,1 mm Conductor crosssection (wire) 0,34 mm² Material conductor wire Stranded copper wire, bare Conductor type (wire) strand class 6 Traversing distance (C-track) 5 m @ 25 °C horizontal Current load capacity (standard) to DIN VDE 0298-4 Current load capacity min. wire 4,5 A Electrical resistance line constant wire 60 Ω/km @ 20 °C Nominal voltage power AC max. 300 V Power frequency withstand voltage power (wire - wire) 2,5 kV @ 60 s Min. operating temperature (static) -40 °C Max. operating temperature (fixed) 80 °C / 90 °C @ 10000 h Operation Operating temperature min. (dynamic) -25 °C Operating temperature max. (dynamic) -25 °C Plane resistance B0 °C / 90 °C @ 10000 h Operation Flame resistance Good, application-related testing Gasoline resistance Good, application-related testing		·
Ingredient freeness wire insulation lead-free, cadmium-free, CFC-free, halogen-free, silicone-free Amount strands (wire) 42 Diameter of single wires 0,1 mm Conductor crosssection (wire) 0,34 mm² Material conductor wire Stranded copper wire, bare Conductor type (wire) strand class 6 Traversing distance (C-track) 5 m @ 25 °C horizontal Current load capacity (standard) to DIN VDE 0298-4 Current load capacity (standard) to DIN VDE 0298-4 Current load capacity (standard) do DIN wire 4,5 A Electrical resistance line constant wire 60 Ω/km @ 20 °C Nominal voltage power AC max. 300 V Power frequency withstand voltage power (wire - wire) 2,5 kV @ 60 s Min. operating temperature (static) -40 °C Max. operating temperature (fixed) 80 °C / 90 °C @ 10000 h Operation Operating temperature min. (dynamic) -25 °C Operating temperature max. (dynamic) 80 °C / 90 °C @ 10000 h Operation Flame resistance UL 1581 § 1090 IEC 60332-2-2 UL 1581 § 1100 FT2 chemical resistance Good, application-related testing Gasoline resistance DIN EN 60811-404 Good, application-related testing Bending radius (fixed) 5 × Outer diameter Bending radius (fixed) 5 × Outer diameter Bending radius (dynamic) 10 × Outer diameter Torsion speed 35 cycles/min		
Amount strands (wire) 42 Diameter of single wires 0,1 mm Conductor crosssection (wire) 0,34 mm² Material conductor wire Stranded copper wire, bare Conductor type (wire) strand class 6 Traversing distance (C-track) 5 m @ 25 °C horizontal Current load capacity (standard) to DIN VDE 0298-4 Current load capacity (standard) to DIN VDE 0298-4 Current load capacity min. wire 4,5 A Electrical resistance line constant wire 60 Ω/km @ 20 °C Nominal voltage power AC max. 300 V Power frequency withstand voltage power (wire - wire) 2,5 kV @ 60 s AC withstand voltage power (wire - wire) 2,5 kV @ 60 s Min. operating temperature (fixed) 80 °C / 90 °C @ 10000 h Operation Operating temperature (fixed) 80 °C / 90 °C @ 10000 h Operation Flame resistance UL 1581 § 1090 IEC 60332-2-2 UL 1581 § 1100 FT2 chemical resistance Good, application-related testing Gasoline resistance DIN EN 60811-404 Good, application-related testing Bending radius (fixed) 5 × Outer diameter Bending radius (fixed) 10 × Outer diameter No. of forsion cycles 1 Mio. Torsion speed 35 cycles/min		
Diameter of single wires 0,1 mm Conductor crosssection (wire) 0,34 mm² Material conductor wire Stranded copper wire, bare Conductor type (wire) strand class 6 Traversing distance (C-track) 5 m @ 25 °C horizontal Current load capacity (standard) to DIN VDE 0298-4 Current load capacity min. wire 4,5 A Electrical resistance line constant wire 60 Ω/km @ 20 °C Nominal voltage power AC max. 300 V Power frequency withstand voltage power (wire - wire) 2,5 kV @ 60 s Min. operating temperature (static) -40 °C Max. operating temperature (fixed) 80 °C / 90 °C @ 10000 h Operation Operating temperature min. (dynamic) -25 °C Operating temperature max. (dynamic) 80 °C / 90 °C @ 10000 h Operation Flame resistance UL 1581 § 1090 IEC 60332-2-2 UL 1581 § 1100 FT2 chemical resistance Good, application-related testing Gasoline resistance Good, application-related testing Gli resistance DIN EN 60811-404 Good, application-related testing Bending radius (fixed) 5 × Outer diameter No. of torsion cycles <t< td=""><td>-</td><td>-</td></t<>	-	-
Conductor crosssection (wire) 0.34 mm² Material conductor wire Stranded copper wire, bare Conductor type (wire) strand class 6 Traversing distance (C-track) 5 m @ 25 °C horizontal Current load capacity (standard) to DIN VDE 0298-4 Current load capacity mi. wire 4,5 A Electrical resistance line constant wire 60 Ω/km @ 20 °C Nominal voltage power AC max. 300 V Power frequency withstand voltage power (wire - wire) 2,5 kV @ 60 s AC withstand voltage power (wire - wire) 2,5 kV @ 60 s Min. operating temperature (static) -40 °C Max. operating temperature (fixed) 80 °C / 90 °C @ 10000 h Operation Operating temperature min. (dynamic) -25 °C Operating temperature max. (dynamic) 80 °C / 90 °C @ 10000 h Operation Flame resistance UL 1581 § 1090 IEC 60332-2-2 UL 1581 § 1100 FT2 chemical resistance Good, application-related testing Gasoline resistance Good, application-related testing Gli resistance DIN EN 60811-404 Good, application-related testing Bending radius (fixed) 5 × Outer diameter No. of torsion	. ,	
Material conductor wire Stranded copper wire, bare Conductor type (wire) strand class 6 Traversing distance (C-track) 5 m @ 25 °C horizontal Current load capacity (standard) to DIN VDE 0298-4 Current load capacity min. wire 4,5 A Electrical resistance line constant wire 60 Ω/km @ 20 °C Nominal voltage power AC max. 300 V Power frequency withstand voltage power (wire - iacket) 2,5 kV @ 60 s AC withstand voltage power (wire - wire) 2,5 kV @ 60 s Min. operating temperature (static) 40 °C Max. operating temperature (fixed) 80 °C / 90 °C @ 10000 h Operation Operating temperature min. (dynamic) -25 °C Operating temperature max. (dynamic) 80 °C / 90 °C @ 10000 h Operation Flame resistance UL 1581 § 1909 IEC 60332-2-2 UL 1581 § 1100 FT2 chemical resistance Good, application-related testing Oil resistance Good, application-related testing Oil resistance DIN EN 60811-404 Good, application-related testing Bending radius (fixed) 5 x Outer diameter Bending radius (dynamic) 10 x Outer diameter No. of torsi		· · · · · · · · · · · · · · · · · · ·
Conductor type (wire) strand class 6 Traversing distance (C-track) 5 m @ 25 °C horizontal Current load capacity (standard) to DIN VDE 0298-4 Current load capacity min. wire 4,5 A Electrical resistance line constant wire 60 Ω/km @ 20 °C Nominal voltage power AC max. 300 V Power frequency withstand voltage power (wire - wire) 2,5 kV @ 60 s AC withstand voltage power (wire - wire) 2,5 kV @ 60 s Min. operating temperature (static) -40 °C Max. operating temperature (fixed) 80 °C / 90 °C @ 10000 h Operation Operating temperature min. (dynamic) -25 °C Operating temperature max. (dynamic) 80 °C / 90 °C @ 10000 h Operation Flame resistance UL 1581 § 1909 IEC 60332-2-2 UL 1581 § 1100 FT2 chemical resistance Good, application-related testing Oil resistance Good, application-related testing Oil resistance DIN EN 60811-404 Good, application-related testing Bending radius (fixed) 5 x Outer diameter Bending radius (dynamic) 10 x Outer diameter No. of torsion cycles 1 Mio. Torsion speed 35 c	Conductor crosssection (wire)	· · · · · · · · · · · · · · · · · · ·
Traversing distance (C-track) 5 m @ 25 °C horizontal Current load capacity (standard) to DIN VDE 0298-4 Current load capacity min. wire 4,5 A Electrical resistance line constant wire 60 Ω/km @ 20 °C Nominal voltage power AC max. 300 V Power frequency withstand voltage power (wire - kine) 2,5 kV @ 60 s AC withstand voltage power (wire - wire) 2,5 kV @ 60 s Min. operating temperature (static) -40 °C Max. operating temperature (fixed) 80 °C / 90 °C @ 10000 h Operation Operating temperature min. (dynamic) -25 °C Operating temperature max. (dynamic) 80 °C / 90 °C @ 10000 h Operation Flame resistance UL 1581 § 1090 IEC 60332-2-2 UL 1581 § 1100 FT2 chemical resistance Good, application-related testing Gasoline resistance DIN EN 60811-404 Good, application-related testing Bending radius (fixed) 5 x Outer diameter Bending radius (dynamic) 10 x Outer diameter No. of torsion cycles 1 Mio. Torsion speed 35 cycles/min		Stranded copper wire, bare
Current load capacity (standard) Current load capacity min. wire 4,5 A Electrical resistance line constant wire 60 Ω/km @ 20 °C Nominal voltage power AC max. 300 V Power frequency withstand voltage power (wire - wire) 2,5 kV @ 60 s AC withstand voltage power (wire - wire) 2,5 kV @ 60 s Min. operating temperature (static) 40 °C Max. operating temperature (fixed) 80 °C / 90 °C @ 10000 h Operation Operating temperature min. (dynamic) -25 °C Operating temperature max. (dynamic) Flame resistance UL 1581 § 1090 IEC 60332-2-2 UL 1581 § 1100 FT2 chemical resistance Good, application-related testing Gasoline resistance Oil resistance DIN EN 60811-404 Good, application-related testing Bending radius (fixed) 5 x Outer diameter Bending radius (dynamic) 10 x Outer diameter No. of torsion cycles 1 Mio. Torsion speed	Conductor type (wire)	
Current load capacity min. wire 4.5 A Electrical resistance line constant wire 60 Ω/km @ 20 °C Nominal voltage power AC max. 300 V Power frequency withstand voltage power (wire - jacket) 2.5 kV @ 60 s AC withstand voltage power (wire - wire) 2.5 kV @ 60 s Min. operating temperature (static) -40 °C Max. operating temperature (fixed) 80 °C / 90 °C @ 10000 h Operation Operating temperature min. (dynamic) -25 °C Operating temperature max. (dynamic) 80 °C / 90 °C @ 10000 h Operation Flame resistance UL 1581 § 1090 IEC 60332-2-2 UL 1581 § 1100 FT2 chemical resistance Good, application-related testing Gasoline resistance DIN EN 60811-404 Good, application-related testing Bending radius (fixed) 5 x Outer diameter Bending radius (dynamic) 10 x Outer diameter No. of torsion cycles 1 Mio. Torsion speed		5 m @ 25 °C horizontal
Electrical resistance line constant wire 60 Ω/km @ 20 °C Nominal voltage power AC max. 300 V Power frequency withstand voltage power (wire - jacket) 2,5 kV @ 60 s AC withstand voltage power (wire - wire) 2,5 kV @ 60 s Min. operating temperature (static) -40 °C Max. operating temperature (fixed) 80 °C / 90 °C @ 10000 h Operation Operating temperature min. (dynamic) -25 °C Operating temperature max. (dynamic) 80 °C / 90 °C @ 10000 h Operation Flame resistance UL 1581 § 1090 IEC 60332-2-2 UL 1581 § 1100 FT2 chemical resistance Good, application-related testing Gasoline resistance Good, application-related testing Oil resistance DIN EN 60811-404 Good, application-related testing Bending radius (fixed) 5 x Outer diameter Bending radius (dynamic) 10 x Outer diameter No. of torsion cycles 1 Mio. Torsion speed 35 cycles/min	Current load capacity (standard)	to DIN VDE 0298-4
Nominal voltage power AC max. Power frequency withstand voltage power (wire - jacket) AC withstand voltage power (wire - wire) 2,5 kV @ 60 s Min. operating temperature (static) 40 °C Max. operating temperature (fixed) 80 °C / 90 °C @ 10000 h Operation Operating temperature min. (dynamic) -25 °C Operating temperature max. (dynamic) 80 °C / 90 °C @ 10000 h Operation Flame resistance UL 1581 § 1090 IEC 60332-2-2 UL 1581 § 1100 FT2 chemical resistance Good, application-related testing Gasoline resistance Oil resistance DIN EN 60811-404 Good, application-related testing Bending radius (fixed) Bending radius (dynamic) 10 x Outer diameter No. of torsion cycles 1 Mio. Torsion speed	Current load capacity min. wire	· · · · · · · · · · · · · · · · · · ·
Power frequency withstand voltage power (wire - piacket) AC withstand voltage power (wire - wire) 2,5 kV @ 60 s Min. operating temperature (static) 40 °C Max. operating temperature (fixed) 80 °C / 90 °C @ 10000 h Operation Operating temperature min. (dynamic) -25 °C Operating temperature max. (dynamic) 80 °C / 90 °C @ 10000 h Operation Operating temperature max. (dynamic) 125 °C Operating temperature max. (dynamic) 126 °C @ 10000 h Operation Flame resistance UL 1581 § 1090 IEC 60332-2-2 UL 1581 § 1100 FT2 Chemical resistance Good, application-related testing Gasoline resistance Oil resistance DIN EN 60811-404 Good, application-related testing Bending radius (fixed) 5 x Outer diameter Bending radius (dynamic) 10 x Outer diameter No. of torsion cycles 1 Mio. Torsion speed	Electrical resistance line constant wire	
(wire - jacket) 2,5 kV @ 60 s AC withstand voltage power (wire - wire) 2,5 kV @ 60 s Min. operating temperature (static) -40 °C Max. operating temperature (fixed) 80 °C / 90 °C @ 10000 h Operation Operating temperature min. (dynamic) -25 °C Operating temperature max. (dynamic) 80 °C / 90 °C @ 10000 h Operation Flame resistance UL 1581 § 1090 IEC 60332-2-2 UL 1581 § 1100 FT2 chemical resistance Good, application-related testing Gasoline resistance Good, application-related testing Oil resistance DIN EN 60811-404 Good, application-related testing Bending radius (fixed) 5 x Outer diameter Bending radius (dynamic) 10 x Outer diameter No. of torsion cycles 1 Mio. Torsion speed 35 cycles/min	0 1	300 V
Min. operating temperature (static) Max. operating temperature (fixed) 80 °C / 90 °C @ 10000 h Operation Operating temperature min. (dynamic) -25 °C Operating temperature max. (dynamic) 80 °C / 90 °C @ 10000 h Operation Flame resistance UL 1581 § 1090 IEC 60332-2-2 UL 1581 § 1100 FT2 chemical resistance Good, application-related testing Gasoline resistance Oil resistance DIN EN 60811-404 Good, application-related testing Bending radius (fixed) 5 x Outer diameter Bending radius (dynamic) 10 x Outer diameter No. of torsion cycles 1 Mio. Torsion speed	Power frequency withstand voltage power (wire - jacket)	2,5 kV @ 60 s
Max. operating temperature (fixed) 80 °C / 90 °C @ 10000 h Operation Operating temperature min. (dynamic) -25 °C Operating temperature max. (dynamic) 80 °C / 90 °C @ 10000 h Operation Flame resistance UL 1581 § 1090 IEC 60332-2-2 UL 1581 § 1100 FT2 chemical resistance Good, application-related testing Gasoline resistance Good, application-related testing Oil resistance DIN EN 60811-404 Good, application-related testing Bending radius (fixed) 5 x Outer diameter Bending radius (dynamic) 10 x Outer diameter No. of torsion cycles 1 Mio. Torsion speed 35 cycles/min	AC withstand voltage power (wire - wire)	2,5 kV @ 60 s
Operating temperature min. (dynamic) Operating temperature max. (dynamic) 80 °C / 90 °C @ 10000 h Operation Flame resistance UL 1581 § 1090 IEC 60332-2-2 UL 1581 § 1100 FT2 chemical resistance Good, application-related testing Gasoline resistance Oil resistance DIN EN 60811-404 Good, application-related testing Bending radius (fixed) 5 x Outer diameter Bending radius (dynamic) 10 x Outer diameter No. of torsion cycles 1 Mio. Torsion speed 35 cycles/min	Min. operating temperature (static)	-40 °C
Operating temperature max. (dynamic) 80 °C / 90 °C @ 10000 h Operation Flame resistance UL 1581 § 1090 IEC 60332-2-2 UL 1581 § 1100 FT2 chemical resistance Good, application-related testing Gasoline resistance Good, application-related testing Oil resistance DIN EN 60811-404 Good, application-related testing Bending radius (fixed) 5 x Outer diameter Bending radius (dynamic) 10 x Outer diameter No. of torsion cycles 1 Mio. Torsion speed 35 cycles/min	Max. operating temperature (fixed)	80 °C / 90 °C @ 10000 h Operation
Flame resistance Chemical resistance Good, application-related testing Gasoline resistance Good, application-related testing Oil resistance DIN EN 60811-404 Good, application-related testing Bending radius (fixed) 5 x Outer diameter Bending radius (dynamic) 10 x Outer diameter No. of torsion cycles 1 Mio. Torsion speed UL 1581 § 1090 IEC 60332-2-2 UL 1581 § 1100 FT2 Location FT2 Loca	Operating temperature min. (dynamic)	-25 °C
Chemical resistance Good, application-related testing Gasoline resistance Good, application-related testing Oil resistance DIN EN 60811-404 Good, application-related testing Bending radius (fixed) 5 x Outer diameter Bending radius (dynamic) 10 x Outer diameter No. of torsion cycles 1 Mio. Torsion speed 35 cycles/min	Operating temperature max. (dynamic)	80 °C / 90 °C @ 10000 h Operation
Gasoline resistance Good, application-related testing Oil resistance DIN EN 60811-404 Good, application-related testing Bending radius (fixed) 5 x Outer diameter Bending radius (dynamic) 10 x Outer diameter No. of torsion cycles 1 Mio. Torsion speed 35 cycles/min	Flame resistance	UL 1581 § 1090 IEC 60332-2-2 UL 1581 § 1100 FT2
Oil resistance DIN EN 60811-404 Good, application-related testing Bending radius (fixed) 5 x Outer diameter Bending radius (dynamic) 10 x Outer diameter No. of torsion cycles 1 Mio. Torsion speed 35 cycles/min	chemical resistance	Good, application-related testing
Bending radius (fixed) 5 x Outer diameter Bending radius (dynamic) 10 x Outer diameter No. of torsion cycles 1 Mio. Torsion speed 35 cycles/min	Gasoline resistance	Good, application-related testing
Bending radius (dynamic) 10 x Outer diameter No. of torsion cycles 1 Mio. Torsion speed 35 cycles/min	Oil resistance	DIN EN 60811-404 Good, application-related testing
No. of torsion cycles 1 Mio. Torsion speed 35 cycles/min	Bending radius (fixed)	5 x Outer diameter
No. of torsion cycles 1 Mio. Torsion speed 35 cycles/min	Bending radius (dynamic)	10 x Outer diameter
Torsion speed 35 cycles/min	No. of torsion cycles	1 Mio.
10101011 011000 ± 000 /III	Torsion stress	± 360 °/m