

stay connected

## M12 female 0° A-cod. with cable

PUR 4x0.34 bk UL/CSA+drag ch. 15m

Female straight M12, 4-pole

with cable sleeves

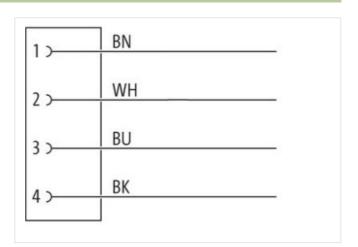
Plastic housings with good resistance against chemicals and oils.

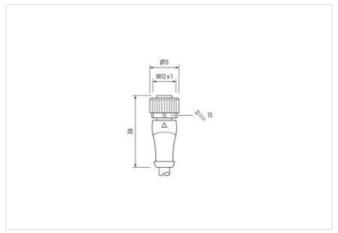
The resistance to aggressive media should be individually tested for your application. Further details on request. Further cable lengths on request.

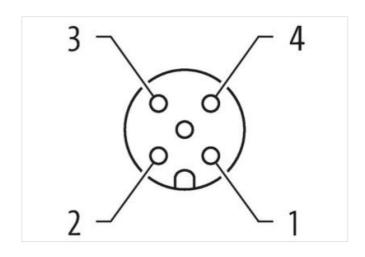
## **Link to Product**

## Illustration









Product may differ from Image













Cable length

15 m

Side 1

Tightening torque

0,6 Nm



stay connected

Family construction form         M12           Thread         M12 x 1           suitable for corrugated tube (internal Ø)         10 mm           Coding         A           Material         PUR           Width across flats         SW13           Degree of protection (EN IEC 60529)         IP65, IP66K, IP67           Commercial data           ECLASS-6.0         27279218           ECLASS-7.0         27279218           ECLASS-8.0         27279218           ECLASS-9.0         27060311           ECLASS-10.1         27060311	
suitable for corrugated tube (internal Ø)       10 mm         Coding       A         Material       PUR         Width across flats       SW13         Degree of protection (EN IEC 60529)       IP65, IP66K, IP67         Commercial data         ECLASS-6.0       27279218         ECLASS-7.0       27279218         ECLASS-8.0       27279218         ECLASS-9.0       27060311         ECLASS-10.1       27060311	
Coding         A           Material         PUR           Width across flats         SW13           Degree of protection (EN IEC 60529)         IP65, IP66K, IP67           Commercial data           ECLASS-6.0         27279218           ECLASS-7.0         27279218           ECLASS-8.0         27279218           ECLASS-9.0         27060311           ECLASS-10.1         27060311	
Material         PUR           Width across flats         SW13           Degree of protection (EN IEC 60529)         IP65, IP66K, IP67           Commercial data           ECLASS-6.0         27279218           ECLASS-7.0         27279218           ECLASS-8.0         27279218           ECLASS-9.0         27060311           ECLASS-10.1         27060311	
Width across flats         SW13           Degree of protection (EN IEC 60529)         IP65, IP66K, IP67           Commercial data           ECLASS-6.0         27279218           ECLASS-7.0         27279218           ECLASS-8.0         27279218           ECLASS-9.0         27060311           ECLASS-10.1         27060311	
Degree of protection (EN IEC 60529)         IP65, IP66K, IP67           Commercial data         ECLASS-6.0         27279218           ECLASS-7.0         27279218           ECLASS-8.0         27279218           ECLASS-9.0         27060311           ECLASS-10.1         27060311	
Commercial data       ECLASS-6.0     27279218       ECLASS-7.0     27279218       ECLASS-8.0     27279218       ECLASS-9.0     27060311       ECLASS-10.1     27060311	
ECLASS-6.0       27279218         ECLASS-7.0       27279218         ECLASS-8.0       27279218         ECLASS-9.0       27060311         ECLASS-10.1       27060311	
ECLASS-7.0       27279218         ECLASS-8.0       27279218         ECLASS-9.0       27060311         ECLASS-10.1       27060311	
ECLASS-8.0     27279218       ECLASS-9.0     27060311       ECLASS-10.1     27060311	
ECLASS-8.0     27279218       ECLASS-9.0     27060311       ECLASS-10.1     27060311	
ECLASS-9.0 27060311 ECLASS-10.1 27060311	
ECLASS-10.1 27060311	
ECLASS-11.1 27060311	
ECLASS-12.0 27060311	
ETIM-5.0 EC001855	
customs tariff number 85444290	
GTIN 4048879212052	
Packaging unit 1	
Electrical data   Supply	
Operating voltage AC max. 250 V	
Operating voltage DC max. 250 V	
Operating voltage AC (UL-listed) 30 V	
Operating voltage DC (UL-listed) 30 V	
Current operating per contact max. 4 A	
Installation   Connection	
Mounting set M12 x 1	
Device protection   Electrical	
Additional condition protection degree inserted, screwed	
Pollution Degree 3	
Rated surge voltage 2,5 kV	
Material group (IEC 60664-1)	
Mechanical data   Material data	
Coating locking Nickeled	
Coating of fitting nickel plated	
Locking material Zinc die-casting	
Material screw connection Zinc die-casting	
Mechanical data   Mounting data	
Mounting method inserted, screwed, Shaking protection	
Environmental characteristics   Climatic	
Operating temperature min25 °C	
Operating temperature max. 85 °C	
Additional condition temperature range depending on cable quality	
Important installation notes	
	ble tice
Note on strain relief Protect the connectors by suitable measures from mechanical loads, e.g. by the usage of cal	
Note on bending radius  Attention: Observe the permissible bending radii when laying cables, as the IP protection claest endangered by excessive bending forces.	ass can de
Conformity	
Product standard DIN EN 61076-2-101 (M12)	
Installation   Cable	

The information in this Product-PDF has been compiled with the utmost care. Liability for the correctness completeness and topicality of the information is restricted to gross negligence. Version: 2024-05-17



## stay connected

wire arrangement	brown, black, blue, white
Cable identification	634
Cable Type	3
Jacket Color	black
Type of Certificate	cURus
Amount stranding	1
Stranding	4 wires twisted
wire arrangement	brown, black, blue, white
Cable weigth	36,3 g/m
Material jacket	PUR
Shore hardness jacket	90 ± 5 Shore A
Freedom from ingredients (jacket)	lead-free, cadmium-free, CFC-free, halogen-free, silicone-free
Outer-diameter (jacket)	4,5 mm
Tolerance outer diameter (sheath)	±5%
Material wire insulation	PP
Amount wires	4
Outer diameter insulation	1,25 mm
Outer diameter tolerance core insulation	±5%
Shore hardness wire insulation	70 ± 5 Shore D
Ingredient freeness wire insulation	lead-free, cadmium-free, CFC-free, halogen-free, silicone-free
Amount strands (wire)	42
Diameter of single wires	0,1 mm
Conductor crosssection (wire)	0,34 mm²
Material conductor wire	Stranded copper wire, bare
Conductor type (wire)	strand class 6
Nominal voltage AC max.	300 V
Current load capacity (standard)	to DIN VDE 0298-4
Current load capacity min. wire	4,8 A
Electrical resistance line constant wire	57 Ω/km @ 20 °C
AC withstand voltage (wire - wire)	2,5 kV @ 60 s
Power frequency withstand voltage (wire - jacket)	2,5 kV @ 60 s
Min. operating temperature (static)	-40 °C
Max. operating temperature (fixed)	80 °C / 90 °C @ 10000 h Operation
Operating temperature min. (dynamic)	-25 °C
Operating temperature max. (dynamic)	80 °C / 90 °C @ 10000 h Operation
UV resistance	DIN EN ISO 4892-2 A
Flame resistance	UL 1581 § 1090   IEC 60332-2-2   UL 1581 § 1100 FT2
chemical resistance	Good, application-related testing
Gasoline resistance	Good, application-related testing
Oil resistance	Good, application-related testing   DIN EN 60811-404
Bending radius (fixed)	5 x Outer diameter
Bending radius (dynamic)	10 x Outer diameter
No. of bending cycles (C-track)	10 Mio. @ 25 °C
Traversing distance (C-track)	10 m @ 25 °C   horizontal
Travel speed (C-track)	3 m/s @ 25 °C
No. of torsion cycles	2 Mio.
Torsion stress	± 180 °/m
Torsion speed	35 cycles/min