

MSUD valve plug BI-11mm with cable

PUR 3x0.75 bk UL/CSA 3m

MSUD Form BI (11 mm) 24 V AC ±20% / DC ±25% LED and suppression

Further cable lengths on request.

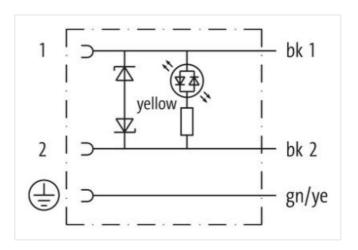
Plastic housings with good resistance against chemicals and oils.

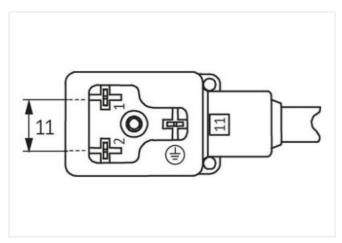
The resistance to aggressive media should be individually tested for your application. Further details on request.

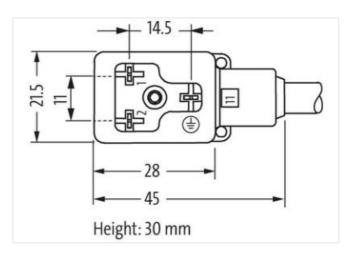
Link to Product

Illustration









Product may differ from Image









Cable length

3 m

Side 1

Tightening torque

0,4 Nm



stay connected

Mounting method	inserted, screwed
Family construction form	MSUD BI
Thread	M3
Material	PBT
Degree of protection (EN IEC 60529)	IP67
Commercial data	
ECLASS-6.0	27279218
ECLASS-7.0	27279218
ECLASS-8.0	27279218
ECLASS-9.0	27060311
ECLASS-10.1	27060312
ECLASS-11.1	27060312
ECLASS-12.0	27060312
ETIM-5.0	EC001855
customs tariff number	85444290
GTIN	4048879221443
Packaging unit	1
Electrical data	
Capacity CX	20 ms
Electrical data Supply	
Operating voltage AC	24 V
Operating voltage AC min.	19,2 V
Operating voltage AC max.	28,8 V
Operating voltage DC	24 V
Operating voltage DC min.	18 V
Operating voltage DC max.	30 V
Cut-off peak voltage max.	55 V
Current operating per contact max.	4 A
Current consumption max.	15 mA
Diagnostics	
Status indication LED	yellow
Installation Connection	julion.
installation Connection	
a.e	
Mounting set	M3
Mounting set Device protection Electrical	M3
Device protection Electrical Additional condition protection degree	M3 inserted, screwed
Device protection Electrical	
Device protection Electrical Additional condition protection degree Pollution Degree Rated surge voltage	inserted, screwed
Device protection Electrical Additional condition protection degree Pollution Degree Rated surge voltage Material group (IEC 60664-1)	inserted, screwed 3 0,8 kV
Device protection Electrical Additional condition protection degree Pollution Degree Rated surge voltage	inserted, screwed 3 0,8 kV
Device protection Electrical Additional condition protection degree Pollution Degree Rated surge voltage Material group (IEC 60664-1)	inserted, screwed 3 0,8 kV
Device protection Electrical Additional condition protection degree Pollution Degree Rated surge voltage Material group (IEC 60664-1) Additional suppressor	inserted, screwed 3 0,8 kV
Device protection Electrical Additional condition protection degree Pollution Degree Rated surge voltage Material group (IEC 60664-1) Additional suppressor Mechanical data Material data	inserted, screwed 3 0,8 kV I Diode, Z-Diode
Device protection Electrical Additional condition protection degree Pollution Degree Rated surge voltage Material group (IEC 60664-1) Additional suppressor Mechanical data Material data Coating locking	inserted, screwed 3 0,8 kV I Diode, Z-Diode verzinkt
Device protection Electrical Additional condition protection degree Pollution Degree Rated surge voltage Material group (IEC 60664-1) Additional suppressor Mechanical data Material data Coating locking Coating of fitting Color housing Material gasket	inserted, screwed 3 0,8 kV I Diode, Z-Diode verzinkt verzinkt
Device protection Electrical Additional condition protection degree Pollution Degree Rated surge voltage Material group (IEC 60664-1) Additional suppressor Mechanical data Material data Coating locking Coating of fitting Color housing	inserted, screwed 3 0,8 kV I Diode, Z-Diode verzinkt verzinkt black
Device protection Electrical Additional condition protection degree Pollution Degree Rated surge voltage Material group (IEC 60664-1) Additional suppressor Mechanical data Material data Coating locking Coating of fitting Color housing Material gasket	inserted, screwed 3 0,8 kV I Diode, Z-Diode verzinkt verzinkt black PUR
Device protection Electrical Additional condition protection degree Pollution Degree Rated surge voltage Material group (IEC 60664-1) Additional suppressor Mechanical data Material data Coating locking Coating of fitting Color housing Material gasket Locking material	inserted, screwed 3 0,8 kV I Diode, Z-Diode verzinkt verzinkt black PUR Steel
Device protection Electrical Additional condition protection degree Pollution Degree Rated surge voltage Material group (IEC 60664-1) Additional suppressor Mechanical data Material data Coating locking Coating of fitting Color housing Material gasket Locking material Material screw connection	inserted, screwed 3 0,8 kV I Diode, Z-Diode verzinkt verzinkt black PUR Steel
Additional condition protection degree Pollution Degree Rated surge voltage Material group (IEC 60664-1) Additional suppressor Mechanical data Material data Coating locking Color housing Material gasket Locking material Material screw connection Mechanical data Mounting data Mounting method	inserted, screwed 3 0,8 kV I Diode, Z-Diode verzinkt verzinkt black PUR Steel Steel inserted, screwed
Device protection Electrical Additional condition protection degree Pollution Degree Rated surge voltage Material group (IEC 60664-1) Additional suppressor Mechanical data Material data Coating locking Coating of fitting Color housing Material gasket Locking material Material screw connection Mechanical data Mounting data Mounting method Environmental characteristics Climatical	inserted, screwed 3 0,8 kV I Diode, Z-Diode verzinkt verzinkt black PUR Steel Steel inserted, screwed
Additional condition protection degree Pollution Degree Rated surge voltage Material group (IEC 60664-1) Additional suppressor Mechanical data Material data Coating locking Color housing Material gasket Locking material Material screw connection Mechanical data Mounting data Mounting method	inserted, screwed 3 0,8 kV I Diode, Z-Diode verzinkt verzinkt black PUR Steel Steel inserted, screwed

The information in this Product-PDF has been compiled with the utmost care. Liability for the correctness completeness and topicality of the information is restricted to gross negligence. Version: 2024-05-18



stay connected

Additional condition temperature range	depending on cable quality
Important installation notes	
Note on strain relief	Protect the connectors by suitable measures from mechanical loads, e.g. by the usage of cable ties.
Note on bending radius	Attention: Observe the permissible bending radii when laying cables, as the IP protection class can be endangered by excessive bending forces.
Installation Cable	
Cable identification	626
Cable Type	2
Printing color of wire insulation	white (isolation black)
Jacket Color	black
Type of Certificate	cURus
Amount stranding	1
Stranding	3 wires twisted
wire arrangement	black 1, black 2, green-yellow
Cable weigth	55,33 g/m
Material jacket	PUR
Shore hardness jacket	85 ± 5 Shore A
Freedom from ingredients (jacket)	lead-free, cadmium-free, CFC-free, silicone-free
Outer-diameter (jacket)	5,9 mm
Tolerance outer diameter (sheath)	± 5 %
Material inner jacket	PVC
Material wire insulation	PVC
Amount wires	3
Outer diameter insulation	1,8 mm
Outer diameter tolerance core insulation	±5%
Shore hardness wire insulation	43 ± 5 Shore D
Ingredient freeness wire insulation	lead-free, cadmium-free, CFC-free, silicone-free
Printing color of wire insulation	white (isolation black)
Amount strands (wire)	42
Diameter of single wires	0,15 mm
Conductor crosssection (wire)	0,75 mm ²
Material conductor wire	Stranded copper wire, bare
Conductor type (wire)	strand class 6
Traversing distance (C-track)	5 m @ 25 °C horizontal
Nominal voltage AC max.	300 V
Current load capacity (standard)	to DIN VDE 0298-4
Current load capacity min. wire	12 A
Electrical resistance line constant wire	26 Ω/km @ 20 °C
AC withstand voltage (wire - wire)	2 kV @ 60 s
Power frequency withstand voltage (wire - jacket)	2 kV @ 60 s
Min. operating temperature (static)	-30 °C
Max. operating temperature (fixed)	80 °C
Operating temperature min. (dynamic)	-5 °C
Operating temperature max. (dynamic)	80 °C
chemical resistance	Good, application-related testing
Gasoline resistance	Good, application-related testing
Oil resistance	DIN EN 60811-404
Bending radius (fixed)	10 x Outer diameter
Bending radius (dynamic)	15 x Outer diameter
Travel speed (C-track)	2 Mio. @ 25 °C