

M8 female 0° A-cod. solder pins

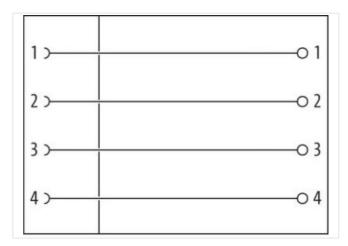
4-pol., 0.25mm², 3,5 - 5mm

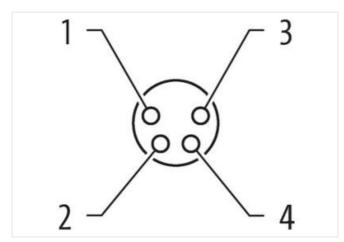
Female straight M8, 4-pole with solder pins Connection cross section: max. 0.25 mm²

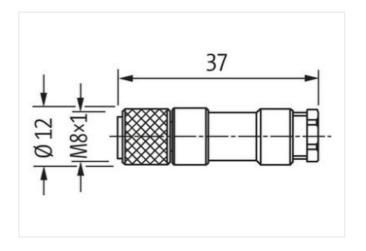
Link to Product

Illustration









Product may differ from Image

Side 1	
Family construction form	M8
Degree of protection (EN IEC 60529)	IP67
Commercial data	
ECLASS-6.0	27279221
ECLASS-7.0	27440104
ECLASS-8.0	27440104
ECLASS-9.0	27440102
ECLASS-10.1	27440102
ECLASS-11.1	27440102
ECLASS-12.0	27440116

The information in this Product-PDF has been compiled with the utmost care. Liability for the correctness completeness and topicality of the information is restricted to gross negligence. Version: 2024-05-15



stay connected

ETIM-5.0	EC001855	
customs tariff number	85366990	
GTIN	4048879224611	
Packaging unit	1	
Electrical data Supply		
Operating voltage AC max.	30 V	
Operating voltage DC max.	30 V	
Current operating per contact max.	4 A	
Installation		
Connection cross section max.	0,25 mm²	
Device protection Electrical		
Additional condition protection degree	inserted, screwed	
Mechanical data Mounting data		
Clamping range min.	3,5 mm	
Clamping range max.	5 mm	
Height	37 mm	
Width	12 mm	
Depth	12 mm	
Environmental characteristics Climatic		
Operating temperature min.	-25 °C	
Operating temperature max.	85 °C	
Important installation notes		
Note on strain relief	Protect the connectors by suitable measures from mechanical loads, e.g. by the usage of cable ties.	
Note on bending radius	Attention: Observe the permissible bending radii when laying cables, as the IP protection class can be endangered by excessive bending forces.	