

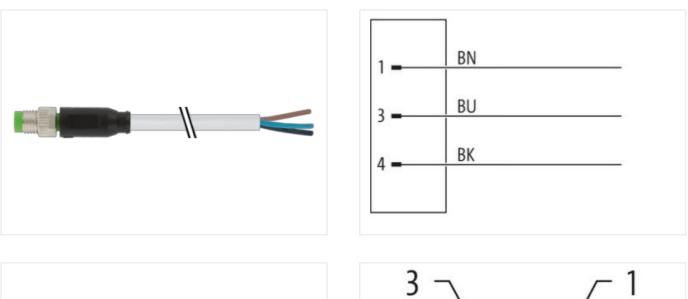
M8 male 0° A-cod. with cable

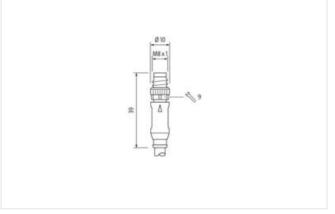
PVC 3x0.25 gy UL/CSA 0.6m

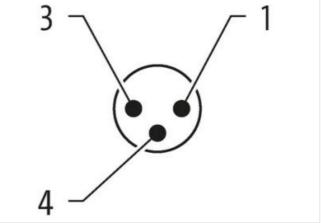
Male straight M8, 3-pole Art-No. 7005 - M8 Lite - (plastic hexagonal screw) on request with cable sleeves Plastic housings with good resistance against chemicals and oils. The resistance to aggressive media should be individually tested for your application. Further details on request. Further cable lengths on request.

Link to Product

Illustration







Product may differ from Image



0,6 m

0,4 Nm

Cable length

Side 1

Tightening torque

The information in this Product-PDF has been compiled with the utmost care. Liability for the correctness completeness and topicality of the information is restricted to gross negligence. Version: 2024-05-19

Murrelektronik GmbH | Office Park 4, 4.OG/Top A.45 | 1300 Wien-Flughafen | Fon +43 1 706 45 25-0 | Fax +43 1 706 45 25-300 | shop@murrelektronik.at | shop.murrelektronik.at



Mounting method	inserted, screwed
Coating contact	gold plated
Family construction form	M8
Thread	M8 x 1
suitable for corrugated tube (internal Ø)	6,5 mm
Cable outlet	straight
Coding	Α
Material contact	Copper alloy
Material	PUR
No. of poles	3
Width across flats	SW9
Degree of protection (EN IEC 60529)	IP65, IP66K, IP67
Side 2	
Stripping length (jacket)	20 mm
Coating contact	gold plated
Family construction form	free cable end
Commercial data	
ECLASS-6.0	27279218
ECLASS-6.1	27279218
ECLASS-7.0	27279218
ECLASS-8.0	27279218
ECLASS-9.0	27060311
ECLASS-10.1	27060311
ECLASS-11.1	27060311
ECLASS-12.0	27060311
ETIM-5.0	EC001855
customs tariff number	85444290
GTIN	4048879234047
Packaging unit	1
Electrical data Supply	
Operating voltage AC max.	50 V
Operating voltage DC max.	60 V
Operating voltage AC (UL-listed)	30 V
Operating voltage DC (UL-listed)	30 V
Current operating per contact max.	4 A
Diagnostics	
Status indication LED	no
Installation Connection	
Stripping length (jacket)	20 mm
Mounting set	M8 x 1
Device protection Electrical	
Additional condition protection degree	inserted, screwed
Pollution Degree	3
Rated surge voltage	1,5 kV
Material group (IEC 60664-1)	
Mechanical data Material data	
Coating locking	Nickeled
Coating of fitting	nickel plated
Locking material	Zinc die-casting
Material screw connection	Brass
Mechanical data Mounting data	
mation in this Product-PDF has been compiled with the utmost care.	

The information in this Product-PDF has been compiled with the utmost care. Liability for the correctness completeness and topicality of the information is restricted to gross negligence. Version: 2024-05-19

Murrelektronik GmbH | Office Park 4, 4.OG/Top A.45 | 1300 Wien-Flughafen | Fon +43 1 706 45 25-0 | Fax +43 1 706 45 25-300 | shop@murrelektronik.at | shop.murrelektronik.at



inserted, screwed, Shaking protection Mounting method Environmental characteristics | Climatic Operating temperature min. -25 °C 85 °C Operating temperature max. Additional condition temperature range depending on cable quality Important installation notes Note on strain relief Protect the connectors by suitable measures from mechanical loads, e.g. by the usage of cable ties. Attention: Observe the permissible bending radii when laying cables, as the IP protection class can be Note on bending radius endangered by excessive bending forces. Conformity Product standard DIN EN 61076-2-104 (M8) Installation | Cable wire arrangement brown, black, blue Cable identification 210 Cable Type 1 Jacket Color gray cURus Type of Certificate Amount stranding 1 Stranding 3 wires twisted wire arrangement brown, black, blue Cable weigth 29,37 g/m Material jacket PVC Shore hardness jacket 85 ± 5 Shore A Freedom from ingredients (jacket) lead-free, cadmium-free, CFC-free, silicone-free Outer-diameter (jacket) 4.5 mm Tolerance outer diameter (sheath) ±5% Material wire insulation PVC Amount wires 3 1,25 mm Outer diameter insulation Outer diameter tolerance core insulation ±5% Shore hardness wire insulation 45 ± 5 Shore D Material properties wire insulation good machinability Ingredient freeness wire insulation lead-free, cadmium-free, CFC-free, silicone-free Amount strands (wire) 14 Diameter of single wires 0,15 mm Conductor crosssection (wire) 0,25 mm² Material conductor wire Stranded copper wire, bare Conductor type (wire) Strand class 5 Nominal voltage AC max. 300 V Current load capacity (standard) to DIN VDE 0298-4 Current load capacity min. wire 45A Electrical resistance line constant wire 79 Ω/km @ 20 °C AC withstand voltage (wire - wire) 2 kV @ 60 s Power frequency withstand voltage (wire -2 kV @ 60 s jacket) Min. operating temperature (static) -30 °C Max. operating temperature (fixed) 80 °C Operating temperature min. (dynamic) -5 °C Operating temperature max. (dynamic) 80 °C Flame resistance UL 1581 § 1100 FT2 | UL 1581 § 1090 | IEC 60332-2-2 chemical resistance Good, application-related testing Good, application-related testing Gasoline resistance

Oil resistance DIN EN 60811-404 | Good, application-related testing

The information in this Product-PDF has been compiled with the utmost care.

Liability for the correctness completeness and topicality of the information is restricted to gross negligence. Version: 2024-05-19

Murrelektronik GmbH | Office Park 4, 4.OG/Top A.45 | 1300 Wien-Flughafen | Fon +43 1 706 45 25-0 | Fax +43 1 706 45 25-300 | shop@murrelektronik.at | shop.murrelektronik.at



Bending radius (fixed) Bending radius (dynamic) 5 x Outer diameter

10 x Outer diameter

The information in this Product-PDF has been compiled with the utmost care. Liability for the correctness completeness and topicality of the information is restricted to gross negligence. Version: 2024-05-19

Murrelektronik GmbH | Office Park 4, 4.0G/Top A.45 | 1300 Wien-Flughafen | Fon +43 1 706 45 25-0 | Fax +43 1 706 45 25-300 | shop@murrelektronik.at | shop.murrelektronik.at