

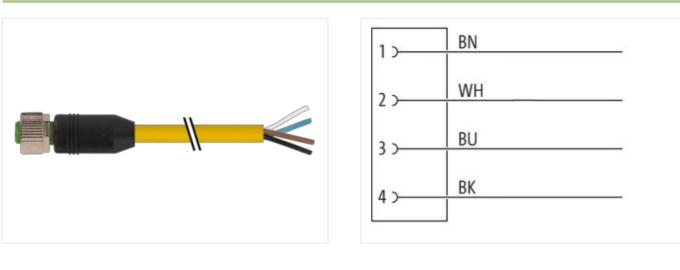
M12 female 0° A-cod. with cable

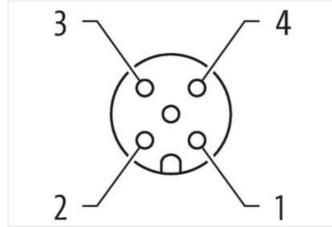
TPE 4x18AWG ye UL/CSA. ITC/PLTC 5m

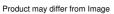
Female straight Cable is approved for 600 V M12, 4-pole USA Cable is approved for 600 V Plastic housings with good resistance against chemicals and oils. The resistance to aggressive media should be individually tested for your application. Further details on request. Further cable lengths on request.

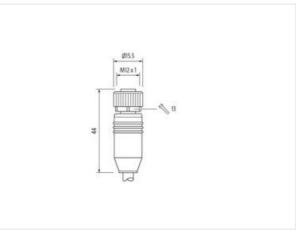
Link to Product











CE (UĻ C us *l*e LISTED CYJV Cab 47YV E325311

Cable length

5 m

Side 1

The information in this Product-PDF has been compiled with the utmost care. Liability for the correctness completeness and topicality of the information is restricted to gross negligence. Version: 2024-06-02

Murrelektronik GmbH | Office Park 4, 4.OG/Top A.45 | 1300 Wien-Flughafen | Fon +43 1 706 45 25-0 | Fax +43 1 706 45 25-300 | shop@murrelektronik.at | shop.murrelektronik.at



Tightening torque	0,6 Nm
Mounting method	inserted, screwed
Family construction form	M12
Thread	M12 x 1
Cable outlet	straight
Coding	A
No. of poles	4
Width across flats	SW13
Degree of protection (EN IEC 60529)	IP65, IP66K, IP67
Side 2	
Stripping length (jacket)	20 mm
Family construction form	free cable end
Commercial data	
ECLASS-6.0	27279218
ECLASS-7.0	27279218
ECLASS-8.0	27279218
ECLASS-9.0	27060311
ECLASS-10.1	27060311
ECLASS-11.1	27060311
ECLASS-12.0	27060311
ETIM-5.0	EC001855
customs tariff number	85444290
GTIN	4048879518765
Packaging unit	1
Electrical data Supply	
Operating voltage AC max.	250 V
Operating voltage DC max.	250 V
Operating voltage AC (UL-listed)	30 V
Operating voltage DC (UL-listed)	30 V
Current operating per contact max.	4 A
Installation Connection	
Stripping length (jacket)	20 mm
Device protection Electrical	
Additional condition protection degree	inserted, screwed
Pollution Degree	3
Rated surge voltage	2,5 kV
Material group (IEC 60664-1)	
Mechanical data	
Contour for corrugated hose	without
Mechanical data Material data	
Coating locking	Nickeled
Locking material	Zinc die-casting
Mechanical data Mounting data	
Mounting method	inserted, screwed, Shaking protection
Environmental characteristics Climatic	
Operating temperature min.	-25 °C
Operating temperature max.	85 °C
Additional condition temperature range	depending on cable quality
Important installation notes	
•	Distant the connectors by suitable measures from mechanical leads a subject to use of active the
Note on strain relief	Protect the connectors by suitable measures from mechanical loads, e.g. by the usage of cable ties.

The information in this Product-PDF has been compiled with the utmost care. Liability for the correctness completeness and topicality of the information is restricted to gross negligence. Version: 2024-06-02

Murrelektronik GmbH | Office Park 4, 4.OG/Top A.45 | 1300 Wien-Flughafen | Fon +43 1 706 45 25-0 | Fax +43 1 706 45 25-300 | shop@murrelektronik.at | shop.murrelektronik.at



Note on bending radius endangered by excessive bending forces. Conformity Product standard DIN EN 61076-2-101 (M12) Installation | Cable wire arrangement brown, black, blue, white Cable identification 150 yellow Jacket Color Amount stranding 1 Stranding 4 wires twisted wire arrangement brown, black, blue, white 92,4 g/m Cable weigth Material jacket TPE Freedom from ingredients (jacket) lead-free, CFC-free, halogen-free Outer-diameter (jacket) 7,21 mm Tolerance outer diameter (sheath) ±5% Material wire insulation PVC Amount wires 4 Outer diameter insulation 1,93 mm Outer diameter tolerance core insulation ±5% Ingredient freeness wire insulation lead-free, CFC-free Amount strands (wire) 19 Diameter of single wires 18 AWG Conductor crosssection (wire) 18 AWG Material conductor wire Stranded copper wire, bare Nominal voltage AC max 600 V Current load capacity (standard) to DIN VDE 0298-4 9,6 A Current load capacity min. wire 22,5 Ω/km @ 20 °C Electrical resistance line constant wire AC withstand voltage (wire - wire) 4 kV @ 60 s Power frequency withstand voltage (wire -4 kV @ 60 s jacket) Min. operating temperature (static) -40 °C 105 °C Max. operating temperature (fixed) Operating temperature min. (dynamic) -20 °C Operating temperature max. (dynamic) 90 °C Flame resistance IEC 60332-2-2 | UL 1581 § 1090 | UL 1581 § 1100 FT2 chemical resistance Good, application-related testing Gasoline resistance Good, application-related testing Oil resistance Good, application-related testing | DIN EN 60811-404 Bending radius (fixed) 10 x Outer diameter Bending radius (dynamic) 15 x Outer diameter No. of bending cycles (C-track) 10 Mio. No. of torsion cycles 3 Mio

Attention: Observe the permissible bending radii when laying cables, as the IP protection class can be

Torsion stress

The information in this Product-PDF has been compiled with the utmost care.

± 180 °/m

Liability for the correctness completeness and topicality of the information is restricted to gross negligence. Version: 2024-06-02

Murrelektronik GmbH | Office Park 4, 4.OG/Top A.45 | 1300 Wien-Flughafen | Fon +43 1 706 45 25-0 | Fax +43 1 706 45 25-300 | shop@murrelektronik.at | shop.murrelektronik.at