

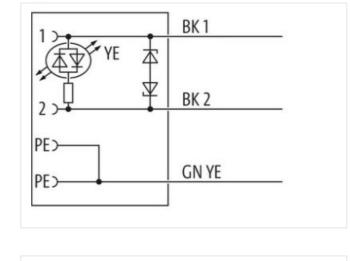
MSUD valve plug CI-9.4mm with cable

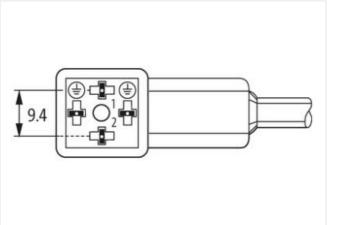
PUR 3x0.75 ye UL/CSA 7.5m

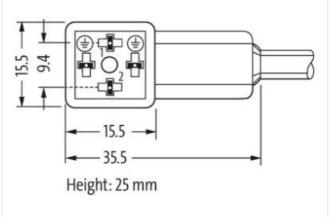
MSUD Form CI (9.4 mm) 110 V AC/DC ±10% LED and suppression Further cable lengths on request. Plastic housings with good resistance against chemicals and oils. The resistance to aggressive media should be individually tested for your application. Further details on request.

Link to Product









Product may differ from Image



| Cable length | 7,5 m | |
|-------------------|--------|--|
| Side 1 | | |
| Tightening torque | 0,4 Nm | |

The information in this Product-PDF has been compiled with the utmost care. Liability for the correctness completeness and topicality of the information is restricted to gross negligence. Version: 2024-06-23

Murrelektronik GmbH | Office Park 4, 4.0G/Top A.45 | 1300 Wien-Flughafen | Fon +43 1 706 45 25-0 | Fax +43 1 706 45 25-300 | shop@murrelektronik.at | shop.murrelektronik.at



| Thread | МЗ | |
|--|--|--|
| Commercial data | | |
| ECLASS-6.0 | 27279218 | |
| ECLASS-7.0 | 27279218 | |
| ECLASS-8.0 | 27279218 | |
| ECLASS-9.0 | 27060311 | |
| ECLASS-10.1 | 27060312 | |
| ECLASS-11.1 | 27060312 | |
| ECLASS-12.0 | 27060312 | |
| ETIM-5.0 | EC001855 | |
| customs tariff number | 85444290 | |
| GTIN | 4048879659239 | |
| Packaging unit | 1 | |
| Electrical data | | |
| Drop-out delay time max. | 20 ms | |
| Electrical data Supply | | |
| | 110.1/ | |
| Operating voltage AC Operating voltage AC min. | 110 V 99 V | |
| Operating voltage AC min. Operating voltage AC max. | 99 V 121 V | |
| | | |
| Operating voltage DC Operating voltage DC min. | 110 V 99 V | |
| | 99 V 121 V | |
| Operating voltage DC max. | 250 V | |
| Cut-off peak voltage max. | | |
| Current operating per contact max. | 4 A | |
| Device protection Electrical | | |
| Degree of protection (EN IEC 60529) | IP67 | |
| Additional condition protection degree | inserted, screwed | |
| Rated surge voltage | 2,5 kV | |
| Mechanical data Material data | | |
| Color housing | black | |
| Material housing | Plastic | |
| Mechanical data Mounting data | | |
| Mounting method | inserted seround | |
| | inserted, screwed | |
| Environmental characteristics Climatic | | |
| Operating temperature min. | -25 °C | |
| Operating temperature max. | 85 ℃ | |
| Additional condition temperature range | depending on cable quality | |
| Important installation notes | | |
| Note on strain relief | Protect the connectors by suitable measures from mechanical loads, e.g. by the usage of cable ties. | |
| Note on bending radius | Attention: Observe the permissible bending radii when laying cables, as the IP protection class can be endangered by excessive bending forces. | |
| Installation Cable | | |
| wire arrangement | black 1, black 2, green-yellow | |
| Cable identification | 026 | |
| Cable Type | 2 | |
| Printing color of wire insulation | white (isolation black) | |
| Jacket Color | yellow | |
| Type of Certificate | cURus | |
| | 1 | |
| Amount stranding | | |
| Amount stranding Stranding | 3 wires twisted | |

The information in this Product-PDF has been compiled with the utmost care. Liability for the correctness completeness and topicality of the information is restricted to gross negligence. Version: 2024-06-23

Murrelektronik GmbH | Office Park 4, 4.OG/Top A.45 | 1300 Wien-Flughafen | Fon +43 1 706 45 25-0 | Fax +43 1 706 45 25-300 | shop@murrelektronik.at | shop.murrelektronik.at



| Cable weigth | 55 g/m |
|--|--|
| Material jacket | PUR |
| Shore hardness jacket | 85 ± 5 Shore A |
| Freedom from ingredients (jacket) | lead-free, cadmium-free, CFC-free, silicone-free |
| Outer-diameter (jacket) | 5,9 mm |
| Tolerance outer diameter (sheath) | ±5% |
| Material inner jacket | PVC |
| Color (inner jacket) | yellow |
| Material wire insulation | PVC |
| Amount wires | 3 |
| Outer diameter insulation | 1,8 mm |
| Outer diameter tolerance core insulation | ±5% |
| Shore hardness wire insulation | 43 ± 5 Shore D |
| Ingredient freeness wire insulation | lead-free, cadmium-free, CFC-free, silicone-free |
| Printing color of wire insulation | white (isolation black) |
| Amount strands (wire) | 42 |
| Diameter of single wires | 0,15 mm |
| Conductor crosssection (wire) | 0,75 mm ² |
| Material conductor wire | Stranded copper wire, bare |
| Conductor type (wire) | strand class 6 |
| Nominal voltage AC max. | 300 V |
| Current load capacity (standard) | to DIN VDE 0298-4 |
| Current load capacity min. wire | 9,6 A |
| Electrical resistance line constant wire | 26 Ω/km @ 20 °C |
| Min. operating temperature (static) | -30 °C |
| Max. operating temperature (fixed) | 80 °C |
| Operating temperature min. (dynamic) | -5 °C |
| Operating temperature max. (dynamic) | 80 °C |
| chemical resistance | Good, application-related testing |
| Gasoline resistance | Good, application-related testing |
| Oil resistance | DIN EN 60811-404 |
| Bending radius (fixed) | 10 x Outer diameter |
| Bending radius (dynamic) | 15 x Outer diameter |
| No. of bending cycles (C-track) | 2 Mio. @ 25 °C |
| Traversing distance (C-track) | 5 m @ 25 °C horizontal |
| Travel speed (C-track) | 3,3 m/s @ 25 °C |

The information in this Product-PDF has been compiled with the utmost care. Liability for the correctness completeness and topicality of the information is restricted to gross negligence. Version: 2024-06-23

Murrelektronik GmbH | Office Park 4, 4.OG/Top A.45 | 1300 Wien-Flughafen | Fon +43 1 706 45 25-0 | Fax +43 1 706 45 25-300 | shop@murrelektronik.at | shop.murrelektronik.at