

## M12 male 0° / M12 female 0° A-cod.

PVC 5x0.34 bk UL/CSA 50m

Male straight – female straight M12 – M12, 5-pole

A-coded

Art-No. 7005 - M12 Lite - (plastic hexagonal screw) on request

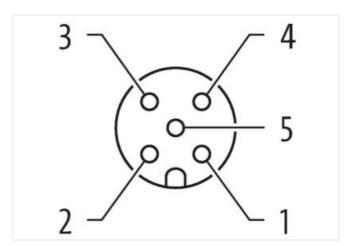
Plastic housings with good resistance against chemicals and oils.

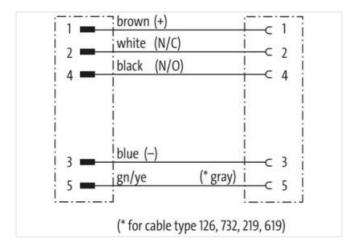
The resistance to aggressive media should be individually tested for your application. Further details on request. Further cable lengths on request.

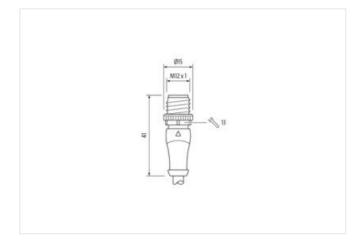
## **Link to Product**

## Illustration





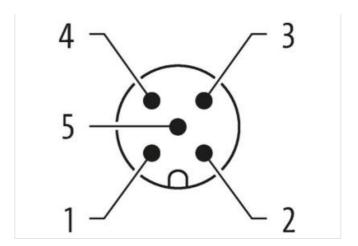






stay connected





Product may differ from Image













Cable length	50 m
Side 1	
Tightening torque	0,6 Nm
Mounting method	inserted, screwed
Family construction form	M12
Thread	M12 x 1
suitable for corrugated tube (internal Ø)	10 mm
Cable outlet	straight
Coding	A
Material	PUR
No. of poles	5
Width across flats	SW13
Degree of protection (EN IEC 60529)	IP65, IP66K, IP67
Side 2	
Tightening torque	0,6 Nm
Mounting method	inserted, screwed
Family construction form	M12
Thread	M12 x 1
suitable for corrugated tube (internal Ø)	10 mm
Cable outlet	straight
Coding	A
Material	PUR
No. of poles	5
Width across flats	SW13
Degree of protection (EN IEC 60529)	IP65, IP66K, IP67
Commercial data	
ECLASS-6.0	27279218
ECLASS-7.0	27279218
ECLASS-8.0	27279218
ECLASS-9.0	27060311
ECLASS-10.1	27060311
ECLASS-11.1	27060311

The information in this Product-PDF has been compiled with the utmost care. Liability for the correctness completeness and topicality of the information is restricted to gross negligence. Version: 2024-06-03



stay connected

ECLASS-12.0 27060311  ETIM-5.0 EC001855  customs tariff number 85444290  GTIN 4048879181754  Packaging unit 1  Electrical data   Supply  Operating voltage AC max. 125 V  Operating voltage DC max. 125 V  Operating voltage AC (UL-listed) 30 V  Operating voltage DC (UL-listed) 30 V  Current operating per contact max. 4 A  Installation   Connection  Mounting set M12 x 1  Device protection   Electrical  Degree of protection (EN IEC 60529) IP65, IP67, IP66K	
customs tariff number 85444290 GTIN 4048879181754 Packaging unit 1  Electrical data   Supply Operating voltage AC max. 125 V Operating voltage DC max. 125 V Operating voltage AC (UL-listed) 30 V Operating voltage DC (UL-listed) 30 V Current operating per contact max. 4 A  Installation   Connection  Mounting set M12 x 1  Device protection   Electrical  Degree of protection (EN IEC 60529) IP65, IP67, IP66K	
GTIN 4048879181754  Packaging unit 1  Electrical data   Supply  Operating voltage AC max. 125 V  Operating voltage DC max. 125 V  Operating voltage AC (UL-listed) 30 V  Operating voltage DC (UL-listed) 30 V  Current operating per contact max. 4 A  Installation   Connection  Mounting set M12 x 1  Device protection   Electrical  Degree of protection (EN IEC 60529) IP65, IP67, IP66K	
Packaging unit    Electrical data   Supply	
Electrical data   Supply  Operating voltage AC max. 125 V  Operating voltage DC max. 125 V  Operating voltage AC (UL-listed) 30 V  Operating voltage DC (UL-listed) 30 V  Current operating per contact max. 4 A  Installation   Connection  Mounting set M12 x 1  Device protection   Electrical  Degree of protection (EN IEC 60529) IP65, IP67, IP66K	
Operating voltage AC max. 125 V Operating voltage DC max. 125 V Operating voltage AC (UL-listed) 30 V Operating voltage DC (UL-listed) 30 V Current operating per contact max. 4 A  Installation   Connection  Mounting set M12 x 1  Device protection   Electrical  Degree of protection (EN IEC 60529) IP65, IP67, IP66K	
Operating voltage DC max. 125 V Operating voltage AC (UL-listed) 30 V Operating voltage DC (UL-listed) 30 V Current operating per contact max. 4 A  Installation   Connection  Mounting set M12 x 1  Device protection   Electrical  Degree of protection (EN IEC 60529) IP65, IP67, IP66K	
Operating voltage AC (UL-listed) 30 V Operating voltage DC (UL-listed) 30 V Current operating per contact max. 4 A  Installation   Connection  Mounting set M12 x 1  Device protection   Electrical  Degree of protection (EN IEC 60529) IP65, IP67, IP66K	
Operating voltage DC (UL-listed) 30 V  Current operating per contact max. 4 A  Installation   Connection  Mounting set M12 x 1  Device protection   Electrical  Degree of protection (EN IEC 60529) IP65, IP67, IP66K	
Current operating per contact max. 4 A  Installation   Connection  Mounting set M12 x 1  Device protection   Electrical  Degree of protection (EN IEC 60529) IP65, IP67, IP66K	
Installation   Connection  Mounting set M12 x 1  Device protection   Electrical  Degree of protection (EN IEC 60529) IP65, IP67, IP66K	
Mounting set M12 x 1  Device protection   Electrical  Degree of protection (EN IEC 60529) IP65, IP67, IP66K	
Device protection   Electrical  Degree of protection (EN IEC 60529) IP65, IP67, IP66K	
Degree of protection (EN IEC 60529) IP65, IP67, IP66K	
Degree of protection (EN IEC 60529) IP65, IP67, IP66K	
Additional condition protection degree inserted, screwed	
Pollution Degree 3	
Rated surge voltage 1,5 kV	
Material group (IEC 60664-1)	
Mechanical data   Material data	
Coating locking Nickeled	
Coating of fitting nickel plated	
Locking material Zinc die-casting	
Material screw connection Zinc die-casting	
Mechanical data   Mounting data	
Mounting method inserted, screwed, Shaking protection	
Environmental characteristics   Climatic	
Operating temperature min25 °C	
Operating temperature max. 85 °C	
Additional condition temperature range depending on cable quality	
Important installation notes	
Note on strain relief  Protect the connectors by suitable measures from mechanical loads, e.g. by the usage of cable ties	·
Note on bending radius  Attention: Observe the permissible bending radii when laying cables, as the IP protection class call endangered by excessive bending forces.	
Conformity	
Product standard DIN EN 61076-2-101 (M12)	
Installation   Cable	
wire arrangement brown, black, blue, white, green-yellow	
Cable identification 615	
Cable Type 1	
Jacket Color black	
Type of Certificate cURus	
Amount stranding 1	-
Stranding 5 wires around Core filler twisted	-
Filler yes	-
wire arrangement brown, black, blue, white, green-yellow	
Cable weigth 48,4 g/m	
Cable weigth 48,4 g/m	
Cable weigth 48,4 g/m Material jacket PVC	

The information in this Product-PDF has been compiled with the utmost care. Liability for the correctness completeness and topicality of the information is restricted to gross negligence. Version: 2024-06-03



stay connected

Tolerance outer diameter (sheath)	± 5 %
Material wire insulation	PVC
Amount wires	5
Outer diameter insulation	1,25 mm
Outer diameter tolerance core insulation	±5%
Shore hardness wire insulation	45 ± 5 Shore D
Material properties wire insulation	good machinability
Ingredient freeness wire insulation	lead-free, cadmium-free, CFC-free, silicone-free
Amount strands (wire)	19
Diameter of single wires	0,15 mm
Conductor crosssection (wire)	0,34 mm²
Material conductor wire	Stranded copper wire, bare
Conductor type (wire)	Strand class 5
Nominal voltage AC max.	300 V
Current load capacity (standard)	to DIN VDE 0298-4
Current load capacity min. wire	4,5 A
Electrical resistance line constant wire	57 Ω/km @ 20 °C
AC withstand voltage (wire - wire)	2 kV @ 60 s
Power frequency withstand voltage (wire - jacket)	2 kV @ 60 s
Min. operating temperature (static)	-30 °C
Max. operating temperature (fixed)	80 °C
Operating temperature min. (dynamic)	-5 °C
Operating temperature max. (dynamic)	80 °C
UV resistance	DIN EN ISO 4892-2 A
Flame resistance	IEC 60332-2-2   UL 1581 § 1100 FT2   UL 1581 § 1090
chemical resistance	Good, application-related testing
Gasoline resistance	Good, application-related testing
Oil resistance	DIN EN 60811-404   Good, application-related testing
Bending radius (fixed)	5 x Outer diameter
Bending radius (dynamic)	10 x Outer diameter